

SPINNING MILLS

sudarsanam


Annual Report

2020-2021



THE RAMARAJU SURGICAL COTTON MILLS LIMITED

# Our Founder's Mentor




SHRI P.A.C. RAMASAMY RAJA

# Our Founder



SHRI N.K. RAMARAJU



"Gurubakthamani"
SHRI P.R. RAMASUBRAHMANEYA RAJHA
Sridharmarakshakar - Ramco Group

# CORPORATE INFORMATION



#### **Board of Directors**

Shri P.R. Venketrama Raja, B.Tech., M.B.A., Chairman

**Smt. Nalina Ramalakshmi**, B.Sc., M.S.C.S., *Managing Director* 

**Shri N.R.K. Ramkumar Raja**, B.Tech., M.E., *Managing Director* 

**Dr. M. Karunakaran**, M.A., M.Phil., Ph.D., I.A.S., (Nominee of Govt. of Tamilnadu)

Shri N.K. Shrikantan Raja, B.Com.,

Shri P.J. Alaga Raja, B.A.B.L.,

Justice Shri P.P.S. Janarthana Raja, B.L.,

Shri V. Santhanaraman, B.Com. C.A.I.I.B.,

Shri P.J. Ramkumar Rajha, B.Com.,

Shri P.A.B. Raju, B.A.,

Shri P.A.S. Alaghar Raja, D.T.T.,

Chief Financial Officer

Shri N. Vijay Gopal

**Company Secretary** 

Shri Walter Vasanth P J

**Registered Office** 

No. 2, 119/120,

P.A.C. Ramasamy Raja Salai,

Rajapalayam,

Tamil Nadu - 626 117.

E-mail: rscm@ramcotex.com

Phone: 04563-235904

Website: www.ramarajusurgical.com

**Corporate Identification Number** 

L17111TN1939PLC002302

#### **Factories**

## **Surgical Division**

- 1. Rajapalayam
- 2. Perumalpatti

#### **Spinning Division**

Sudarsanam Spinning Mills

- 1. Rajapalayam
- 2. Subramaniapuram
- 3. Thirumalagiri Village, AP.

#### **Fabric Division**

Sudarsanam Fabrics, Perumalpatti

#### **Bankers**

Axis Bank Limited

Canara Bank Limited

Federal Bank Limited

ICICI Bank Limited

**IDBI** Bank Limited

Indian Bank

**RBL Bank Limited** 

Tamilnad Mercantile Bank Limited

The Karur Vysya Bank Limited

#### **Auditors**

M/s. N.A. Jayaraman & Co.,

Chartered Accountants,

9, Ceder Wood, 11, 4th Main Road,

Raja Annamalaipuram,

Chennai - 600 028.

#### Secretarial Auditor

Shri M.R.L. Narasimha,

Practising Company Secretary,

New No. 8 (Old No. 34-C),

Third Cross, Ramalinga Nagar,

K.K. Pudur, Coimbatore - 641 038.

#### **Cost Auditor**

Shri M. Kannan,

IV-B, Akshaya Homes,

9B-20, Tagore Nagar,

Bharathiyar 4th Street,

S.S. Colony,

Madurai - 625 016.



# **CONTENTS**

Stati	utory Reports
	Notice to the Members
	Directors' Report21
Sepa	arate Financial Statements
	Independent Auditors' Report75
	Balance Sheet
	Statement of Profit and Loss
	Statement of Changes in Equity90
	Statement of Cash Flow
	Notes to Separate Financial Statements
	Disclosure forming part of Separate Financial Statements
Con	solidated Financial Statements
	Independent Auditors' Report147
	Balance Sheet
	Statement of Profit and Loss
	Statement of Changes in Equity
	Statement of Cash Flow
	Notes to Consolidated Financial Statements
	Disclosure forming part of Consolidated Financial Statements



#### To the Members

Notice is hereby given that the 81<sup>st</sup> Annual General Meeting (AGM) of the Company will be held at 9.30 A.M. on Wednesday, the 25<sup>th</sup> August, 2021. This AGM is being conducted through Video Conferencing / Other Audio Visual Means (VC) the details of which are provided in the Notes to this Notice. The following are the business that would be transacted at this AGM.

# **Ordinary Business**

- To consider and pass the following Resolution, as an ORDINARY RESOLUTION:
   "RESOLVED THAT the Company's Separate and Consolidated Audited Financial Statements for the year ended 31<sup>st</sup> March, 2021 and the Report of the Board of Directors and Auditors thereon be and are hereby considered and adopted."
- 2. To consider and pass the following Resolution, as an ORDINARY RESOLUTION: "RESOLVED THAT a Dividend of ₹ 0.50/- per share be and is hereby declared for the year ended 31<sup>st</sup> March, 2021 and the same be paid to those shareholders whose name appear in the Register of Members and Register of Depositories as on 19<sup>th</sup> August, 2021."
- 3. To consider and pass the following Resolution, as an ORDINARY RESOLUTION: "RESOLVED THAT Shri P.R. Venketrama Raja (DIN: 00331406), who retires by rotation, be and is hereby re-appointed as Director of the Company."
- 4. To consider and pass the following Resolution, as an ORDINARY RESOLUTION: "RESOLVED THAT Shri N.K. Shrikantan Raja (DIN: 00350693), who retires by rotation, be and is hereby re-appointed as Director of the Company."

#### **Special Business**

5. To consider and pass the following Resolution, as an ORDINARY RESOLUTION:

"RESOLVED THAT pursuant to the provisions of Sections 149, 150, 152 Schedule IV and other applicable provisions of the Companies Act, 2013 read with the Companies (Appointment and Qualification of Directors) Rules, 2014, Shri P.A.S. Alaghar Raja (DIN: 00487312), appointed as an Additional Director of the Company in the category of Independent Director on 16<sup>th</sup> June, 2021 pursuant to the provisions of Section 161 of the Companies Act, 2013 and the Articles of Association of the Company and who holds office up to the date of this Annual General Meeting, and being eligible, offers himself for appointment, be and is hereby appointed as a Director of the Company, under Independent Director category for a period of 5 consecutive years from the date of his appointment i.e., from 16-06-2021.



6. To consider and pass the following Resolution, as an ORDINARY RESOLUTION:

"RESOLVED THAT pursuant to the provisions of Section 148 and other applicable provisions, if any, of the Companies Act, 2013 and Rule 14 of Companies (Audit and Auditors) Rules, 2014, the remuneration of ₹ 1,40,000/- (Rupees One Lakh Forty Thousand Only) plus applicable taxes and out-of-pocket expenses payable to Shri M. Kannan, Cost Accountant (Firm Registration No. 102185) appointed as the Cost Auditor of the Company by the Board of Directors, for the financial year 2021-22 for auditing the Cost Records relating to manufacture of textile and pharmaceutical products, be and is hereby ratified and confirmed."

By Order of the Board, For **The Ramaraju Surgical Cotton Mills Limited**,

Rajapalayam 04<sup>th</sup> June, 2021 P.R. Venketrama Raja Chairman



#### Notes:

- 1. Statement pursuant to Section 102 of the Companies Act, 2013, setting out the material facts concerning each item of Special Business is annexed hereto.
- 2. The Company has chosen to conduct this AGM through VC, in view of continuing CoVID-19 pandemic. The AGM would be conducted in accordance with the General Circular No: 02/2021 dated 13<sup>th</sup> January, 2021, issued by Ministry of Corporate Affairs, Government of India and Circular No: SEBI/HO/CFD/CMD2/CIR/P/2021/11 dated 15<sup>th</sup> January, 2021, issued by Securities and Exchange Board of India (SEBI) and such other instructions that may be issued by Statutory Authorities.
- The Company would be providing the Central Depository Services (India) Limited's (CDSL) system for the members to cast their vote through remote e-voting and participate in the AGM through VC.
- 4. Proxies are not being sent to shareholders, as the meeting is being conducted through VC.
- 5. The Company is also releasing a Public Notice by way of advertisement in English in Business Line (All editions) and in Tamil in Makkal Kural (Madurai edition), containing the following information:
  - Convening of AGM through VC in compliance with applicable provisions of the Act.
  - Date and Time of the AGM.
  - Availability of Notice of the Meeting on the website of the Company, the stock exchange, viz. Metropolitan Stock Exchange of India Limited, where the Company's shares are listed and at https://www.evotingindia.com.
  - Requesting the members who have not registered their e-mail addresses with the Company,
     to get the same registered with the Company.
- 6. The cut-off date will be 19<sup>th</sup> August, 2021, for determining the eligibility to vote by remote e-Voting or in the AGM.
- 7. Pursuant to Rule 8 of Investor Education and Protection Fund (Accounting, Audit, Transfer and Refund) Rules, 2016, the Company has uploaded the details of unclaimed / unpaid dividends lying with the Company on the website of the Company (www.ramarajusurgical.com) and also on the website of the Ministry of Corporate Affairs. The dividends remaining unpaid for a period of over 7 years will be transferred to the Investor Education and Protection Fund (IEPF) of the Central Government. Hence, the members who have not claimed their dividend



relating to the earlier years may write to the Company for claiming the amount before it is so transferred to the Fund. The details of due dates for transfer of such unclaimed dividend to the said Fund are:

Financial Year ended	Date of Declaration of Dividend	Last Date for Claiming Unpaid Dividend	Due Date for Transfer to IEP Fund
31-03-2014	04-08-2014	03-08-2021	01-09-2021
31-03-2015	12-08-2015	11-08-2022	09-09-2022
31-03-2016 Interim Dividend	14-03-2016	13-03-2023	11-04-2023
31-03-2017	10-08-2017	09-08-2024	07-09-2024
31-03-2018	10-08-2018	09-08-2025	07-09-2025
31-03-2020	15-09-2020	14-09-2027	12-10-2027

- 8. In accordance with Section 125(5) of the Companies Act, 2013, the Company has transferred the unclaimed / unpaid dividends lying with the Company for a period of over 7 years, to the IEPF established by the Central Government.
- 9. In accordance with Section 124(6) of the Companies Act, 2013, read with the Investor Education and Protection Fund Authority (Accounting, Auditing, Transfer and Refund) Rules, 2016, the shares in respect of which, dividend has not been paid or claimed for 7 consecutive years or more have been transferred by the Company to IEPF. The shareholders / their legal heirs are entitled to claim the said shares and the dividend so transferred from the IEPF by making an online application in Form No: IEPF-5 to the IEPF Authority. The procedure and the form are available at www.ramarajusurgical.com and www.iepf.gov.in.
- 10. Dispatching of physical copies of the financial statements (including Director's report, Auditor's report or other documents required to be attached therewith), has been dispensed with. Such statements are being sent only by email to the members and to all other persons so entitled. The Annual Report will also be made available on the Company's Website www.ramarajusurgical.com and at the websites of the Stock Exchange i.e. Metropolitan Stock Exchange of India Limited, where the Company's shares are listed and on the website of CDSL.
- 11. Voting through electronic means;
  - A. In compliance with provisions of Section 108 of the Companies Act, 2013 and Rule 20 of the Companies (Management and Administration) Rules, 2014 and Regulation 44 of



SEBI (Listing Obligations and Disclosure Requirements) Regulations, 2015, [LODR] the Company is providing members remote e-Voting facility to exercise their right to vote at the 81<sup>st</sup> AGM and the business may be transacted through such voting, through e-Voting Services provided by CDSL.

- B. The facility for remote e-voting shall remain open from 9.00 A.M on Sunday, the 22<sup>nd</sup> August, 2021 to 5.00 P.M on Tuesday, the 24<sup>th</sup> August, 2021. During this period, the members of the Company, holding shares either in physical form or in dematerialised form, as on the cut-off date, viz. Thursday, the 19<sup>th</sup> August, 2021, may opt for remote e-Voting. Remote e-Voting shall not be allowed beyond 5.00 PM on Tuesday, the 24<sup>th</sup> August, 2021.
- C. In terms of SEBI Circular No. SEBI/HO/CFD/CMD/ CIR/P/2020/242 dated 9<sup>th</sup> December, 2020 on e-Voting facility provided by Listed Companies, Individual shareholders holding securities in demat mode are allowed to vote through their demat account maintained with Depositories and Depository Participants (DP). Shareholders are advised to update their mobile number and email Id in their demat accounts in order to access e-Voting facility.
- D. Pursuant to said SEBI Circular, Login method for e-Voting and joining the AGM through VC for Individual shareholders holding securities in Demat mode are given below:

Type of Shareholders		Login Method	
Individual Shareholders holding securities in Demat mode with CDSL	1)	Users who have opted for CDSL Easi / Easiest facility, can login through their existing user id and password. Option will be made available to reach e-Voting page without any further authentication. The URL for users to login to Easi / Easiest are https://web.cdslindia.com/myeasi/home/login or visit www.cdslindia.com and click on Login icon and select New System Myeasi.	
	2)	After successful login the Easi / Easiest user will be able to see the e-Voting option for eligible companies where the evoting is in progress as per the information provided by company. On clicking the evoting option, the user will be able to see e-Voting page of the e-Voting service provider for casting your vote during the remote e-Voting period or joining virtual meeting & voting during the meeting. Additionally, there is also links provided to access the system of all e-Voting Service Providers i.e. CDSL/NSDL, so that the user can visit the e-Voting service providers' website directly.	



Type of Shareholders		Login Method	
Individual Shareholders holding	3)	If the user is not registered for Easi/Easiest, option to register is available at https://web.cdslindia.com/myeasi/Registration/EasiRegistration.	
securities in Demat mode with CDSL	4)	Alternatively, the user can directly access e-Voting page by providing Demat Account Number and PAN No. from a e-Voting link available on <b>www.cdslindia.com</b> home page. The system will authenticate the user by sending OTP on registered Mobile & Email as recorded in the Demat Account. After successful authentication, user will be able to see the e-Voting option where the evoting is in progress and also able to directly access the system of all e-Voting Service Providers.	
Individual Shareholders holding securities in demat mode with NSDL	1)	If you are already registered for NSDL IDeAS facility, please visit the e-Services website of NSDL. Open web browser by typing the following URL: https://eservices.nsdl.com either on a Personal Computer or on a mobile. Once the home page of e-Services is launched, click on the "Beneficial Owner" icon under "Login" which is available under 'IDeAS' section. A new screen will open. You will have to enter your User ID and Password. After successful authentication, you will be able to see e-Voting services. Click on "Access to e-Voting" under e-Voting services and you will be able to see e-Voting page. Click on company name or e-Voting service provider name and you will be redirected to e-Voting service provider website for casting your vote during the remote e-Voting period or joining virtual meeting & voting during the meeting.	
	2)	If the user is not registered for IDeAS e-Services, option to register is available at https://eservices.nsdl.com. Select "Register Online for IDeAS "Portal or click at https://eservices.nsdl.com/SecureWeb/IdeasDirectReg.jsp.	
	3)	Visit the e-Voting website of NSDL. Open web browser by typing the following URL: https://www.evoting.nsdl.com either on a Personal Computer or on a mobile. Once the home page of e-Voting system is launched, click on the icon "Login" which is available under 'Shareholder/Member' section. A new screen will open. You will have to enter your User ID (i.e. your sixteen digit	

Type of Shareholders	Login Method	
	demat account number hold with NSDL), Password / OTP and a Verification Code as shown on the screen. After successful authentication, you will be redirected to NSDL Depository site wherein you can see e-Voting page. Click on company name or e-Voting service provider name and you will be redirected to e-Voting service provider website for casting your vote during the remote e-Voting period or joining virtual meeting & voting during the meeting.	
Individual Shareholders (holding securities in demat mode) login through their Depository Participants	You can also login using the login credentials of your demat account through your Depository Participant registered with NSDL/CDSL for e-Voting facility. After Successful login, you will be able to see e-Voting option. Once you click on e-Voting option, you will be redirected to NSDL/CDSL Depository site after successful authentication, wherein you can see e-Voting feature. Click on company name or e-Voting service provider name and you will be redirected to e-Voting service provider website for casting your vote during the remote e-Voting period or joining virtual meeting & voting during the meeting.	

**Important note:** Members who are unable to retrieve User ID / Password are advised to use Forget User ID and Forget Password option available at above mentioned website.

# E. Helpdesk for Individual Shareholders holding securities in demat mode for any technical issues related to login through Depository i.e. CDSL and NSDL

Login type	Helpdesk details
Individual Shareholders holding securities in Demat mode with CDSL	Members facing any technical issue in login can contact CDSL helpdesk by sending a request at <b>helpdesk.evoting@cdslindia.com</b> or contact at 022- 23058738 and 022-23058542-43.
Individual Shareholders holding securities in Demat mode with NSDL	Members facing any technical issue in login can contact NSDL helpdesk by sending a request at <b>evoting@nsdl.co.in</b> or call at toll free no.: 1800 1020 990 and 1800 22 44 30



- F. Login method for e-Voting and joining the AGM through VC for shareholders other than individual shareholders holding in Demat form & physical shareholders.
  - 1. The shareholders should log on to the e-Voting website **www.evotingindia.com**.
  - 2. Click on "Shareholders" module.
  - 3. Now enter your User ID
    - a. For CDSL: 16 digits beneficiary ID,
    - b. For NSDL: 8 Character DP ID followed by 8 Digits Client ID,
    - c. Shareholders holding shares in Physical Form should enter Folio Number registered with the Company.
  - 4. Next enter the Image Verification as displayed and Click on Login.
  - 5. If you are holding shares in demat form and had logged on to **www.evotingindia.com** and voted on an earlier e-Voting of any company, then your existing password is to be used.
  - 6. If you are a first-time user follow the steps given below:

	For Shareholders holding shares in Demat Form other than individual and Physical Form
PAN	Enter your 10-digit alpha-numeric *PAN issued by Income Tax Department (Applicable for both demat shareholders as well as physical shareholders)
	Shareholders who have not updated their PAN with the Company/Depository Participant are requested to use the sequence number sent by Company/RTA or contact Company/RTA.
Dividend Bank Details OR	Enter the Dividend Bank Details or Date of Birth (in dd/mm/yyyy format) as recorded in your demat account or in the Company records in order to login.
Date of Birth (DOB)	If both the details are not recorded with the depository or company, please enter the member id / folio number in the Dividend Bank details field as mentioned in instruction (v).

After entering these details appropriately, click on "SUBMIT" tab.



- G. Shareholders holding shares in physical form will then directly reach the Company selection screen. However, shareholders holding shares in demat form will now reach 'Password Creation' menu wherein they are required to mandatorily enter their login password in the new password field. Kindly note that this password is to be also used by the demat holders for voting for resolutions of any other company on which they are eligible to vote, provided that company opts for e-Voting through CDSL platform. It is strongly recommended not to share your password with any other person and take utmost care to keep your password confidential.
- H. For shareholders holding shares in physical form, the details can be used only for evoting on the resolutions contained in this Notice.
- I. Click on the EVSN for the relevant <Company Name> on which you choose to vote.
- J. On the voting page, you will see "RESOLUTION DESCRIPTION" and against the same the option "YES / NO" for voting. Select the option YES or NO as desired. The option YES implies that you assent to the Resolution and option NO implies that you dissent to the Resolution.
- K. Click on the "RESOLUTIONS FILE LINK" if you wish to view the entire Resolution details.
- L. After selecting the resolution, you have decided to vote on, click on "SUBMIT". A confirmation box will be displayed. If you wish to confirm your vote, click on "OK", else to change your vote, click on "CANCEL" and accordingly modify your vote.
- M. Once you "CONFIRM" your vote on the resolution, you will not be allowed to modify your vote.
- N. You can also take a print of the votes cast by clicking on "Click here to print" option on the Voting page.
- O. If a demat account holder has forgotten the login password then Enter the User ID and the image verification code and click on Forgot Password & enter the details as prompted by the system.
- P. Facility for Non Individual Shareholders and Custodians Remote Voting
  - a. Non-Individual shareholders (i.e. other than Individuals, HUF, NRI etc.) and Custodians are required to log on to www.evotingindia.com and register themselves in the "Corporates" module.
  - b. A scanned copy of the Registration Form bearing the stamp and sign of the entity should be emailed to **helpdesk.evoting@cdslindia.com**.
  - c. After receiving the login details a Compliance User should be created using the admin login and password. The Compliance User would be able to link the account(s) for which they wish to vote on.



- d. The list of accounts linked in the login should be mailed to helpdesk.evoting@cdslindia.com and on approval of the accounts they would be able to cast their vote.
- e. A scanned copy of the Board Resolution and Power of Attorney (POA) which they have issued in favour of the Custodian, if any, should be uploaded in PDF format in the system for the scrutinizer to verify the same.
- f. Alternatively Non Individual shareholders are required to send the relevant Board Resolution / Authority letter etc. together with attested specimen signature of the duly authorized signatory who are authorized to vote, to the Scrutinizer at canajco@gmail.com and to the company at the email address viz; rscm@ramcotex.com, if they have voted from individual tab & not uploaded same in the CDSL e-Voting system for the scrutinizer to verify the same.
- Q. All grievances connected with the facility for voting by electronic means may be addressed to Mr.Rakesh Dalvi, Sr. Manager, CDSL, A Wing, 25<sup>th</sup> Floor, Marathon Futurex, Mafatlal Mill Compounds, N M Joshi Marg, Lower Parel (East), Mumbai 400013 or send an email to helpdesk.evoting@cdslindia.com or call on 022-23058542/43.
- 12. Instructions for shareholders attending the AGM through VC & E-voting during meeting are as under:
  - A. The procedure for attending meeting & e-Voting on the day of the AGM is same as the instructions mentioned above for Remote e-Voting.
  - B. The Members can join the AGM in the VC mode upto 15 minutes before and after the scheduled time of the commencement of the Meeting by following the procedure mentioned in this Notice. The facility of participation at the AGM through VC will be made available to at least 1,000 members on first come first served basis. This will not include Members holding 2% or more shareholding, Promoters, Institutional Investors, Directors, Key Managerial Personnel, the Chairpersons of the Audit Committee, Nomination and Remuneration Committee and Stakeholders Relationship Committee, Auditors, etc. who are allowed to attend the AGM.
  - C. Members are requested to join the AGM through Laptops / IPads for better experience and will be required to have webcam and use Internet with a good speed to avoid any disturbance during the meeting.
  - D. Members are requested to use Stable Wi-Fi or LAN Connection to mitigate Audio/Video loss due to fluctuation in your network. Please avoid connecting through your Mobile Devices or Tablets or through Laptop via Mobile Hotspot.



- E. Members who would like to express their views / ask questions during the meeting may register themselves as a speaker by sending their request at least 3 days prior to meeting mentioning your name, demat account number / folio number, email id, mobile number (as registered with the Depository Participant (DP)/Company) to the mail id: rscm@ramcotex.com Members who have registered themselves as a speaker will only be allowed to express their views/ask questions during the meeting.
- F. Members who do not wish to speak during the AGM but have queries may send your queries at least 3 days prior to meeting mentioning your name, demat account number / folio number, email id, mobile number to the mail ID: rscm@ramcotex.com. These queries will be replied by the company suitably by email.
- G. Non-Individual members intending to authorize their representatives to attend the Meeting are requested to send a scanned certified copy of the board resolution authorizing their representative to attend on their behalf at the meeting. The said Resolution / Authorization shall be sent to the Scrutinizer by email through its registered email address with a copy marked to helpdesk.evoting@cdslindia.com.
- H. The attendance of the Members attending the AGM through VC will be counted for the purpose of ascertaining the quorum under Section 103 of the Companies Act, 2013.
- The link for VC to attend meeting will be available where the EVSN of Company will be displayed after successful login as per the instructions mentioned above for Remote evoting.
- J. Shareholders who have voted through Remote e-Voting will be eligible to attend the meeting. However, they will not be eligible to vote at the AGM.
- K. Only those shareholders, who are present in the AGM through VC and have not cast their vote on the Resolutions through remote e-Voting and are otherwise not barred from doing so, shall be eligible to vote through e-Voting system available during the AGM.
- L. If any Votes are cast by the shareholders through the e-voting available during the AGM and if the same shareholders have not participated in the meeting through VC, then the votes cast by such shareholders shall be considered invalid as the facility of e-Voting during the meeting is available only to the shareholders attending the meeting.
- M. In case of joint holder attending the Meeting, only such joint holder who is higher in the order of names will be entitled to vote.

# THE RAMARAJU SURGICAL COTTON MILLS LIMITED

#### NOTICE

- 13. Process for those shareholders whose E-mail / Mobile No. are not registered with the Company / DP.
  - A. For Physical shareholders, please provide your e-mail ID/Mobile Number along with necessary details like Folio No., Name of shareholder, scanned copy of the share certificate (front and back), PAN (self-attested scanned copy of PAN card), AADHAR (self-attested scanned copy of Aadhar Card) by E-mail to Company.
  - B. For Individual Demat shareholders, please update your email id & mobile no. with your respective DP which is mandatory while e-Voting & joining the AGM through VC through Depository.
  - C. If you have any queries or issues regarding attending AGM & e-Voting from the CDSL e-Voting System, you can write an email to **helpdesk.evoting@cdslindia.com** or contact at 022- 23058738 and 022-23058542/43.
- 14. Any person, who acquires shares of the Company and becomes a member of the Company after despatch of the Notice and holding shares as of the cut-off date i.e. 12<sup>th</sup> August 2021, may obtain the Login ID and Password by following the procedures mentioned in Point No: 11 (D) or (F), as the case may be.
- 15. The voting rights of shareholders shall be in proportion to the shares held by them in the paid up equity share capital of the Company as on 19<sup>th</sup> August, 2021.
- 16. ShriR.Palaniappan, Chartered Accountant (Membership No. 205112), Partner, M/s. N.A. Jayaraman & Co., Chartered Accountants has been appointed as the Scrutiniser to scrutinise the e-Voting process in a fair and transparent manner.
- 17. The scrutiniser shall, immediately after the conclusion of voting at the AGM, unblock the votes cast through e-Voting in the presence of at least two witnesses not in the employment of the company and make, not later than two working days of conclusion of the meeting, a consolidated scrutiniser's report of the total votes cast in favour or against, if any, to the Chairman or a person authorised by him in writing who shall countersign the same and the Chairman or a person authorised by him in writing shall declare the result of the voting forthwith.
- 18. The results declared along with the report of the Scrutinizer shall be placed on the website of the Company at and on the website of CDSL immediately after the declaration of results by the Chairman or a person authorized by him. The results shall also be immediately forwarded to the Metropolitan Stock Exchange of India Limited, Mumbai.

By Order of the Board, For **The Ramaraju Surgical Cotton Mills Limited**,

Rajapalayam 04<sup>th</sup> June, 2021 P.R. Venketrama Raja Chairman



# Statement pursuant to Section 102 of the Companies Act, 2013

# Item No.5

Nomination and Remuneration Committee recommended Shri P.A.S. Alaghar Raja (DIN 00487312) aged 45 years to the Board as Additional Director under Independent Director category on 16<sup>th</sup> June, 2021.

Shri P.A.S. Alaghar Raja holds a Diploma in Textile Technology. He has specialized knowledge ane experienced in Textile Industry for 2 decades. He is a whole-time Director of M/s. Tirupathi Yarntex Spinners Private Limited. He is also a Director in the following companies:

- 1. Rajapalayam Mills Limited
- 2. Sri Vishnu Shankar Mill Limited
- 3. Rajapalayam Textile Limited

He is also a member in the following committee:

S. No.	Name of the Company	Name of the Committee	Position Held (Chairman / Member)
1.	Rajapalayam Mills Limited	Rights Issue Committee	Member

In terms of Section 161(1) of the Companies Act, 2013 read with the Articles of Association of the Company, Shri P.A.S. Alaghar Raja holds office as Additional Director up to the date of the forthcoming AGM. The resolution seeks Members' approval for his appointment as an Independent Director for 5 consecutive years from the date of his appointment. He has furnished a declaration pursuant to Section 149(6) of the Companies Act, 2013 that he meets the criteria of independence and is hence eligible for appointment as an Independent Director. In the opinion of the Board, Shri P.A.S. Alaghar Raja fulfils the conditions specified in the Act and the Rules made thereunder and he is independent of the Management.

He holds 1,840 shares in The Ramaraju Surgical Cotton Mills Limited.

The Board of Directors is of the opinion that his vast knowledge and experience will be of great value to the Company and hence recommends the Resolution for your approval.

A copy of the letter of appointment issued to Shri P.A.S. Alaghar Raja would be available for inspection without any fee by the Members at the Registered Office of the Company during normal business hours on any working day.



Except Shri P.A.S. Alaghar Raja, being the appointee, none of the Directors and Key Managerial Personnel of the Company and their relatives are interested in this Resolution.

The Notice together with this Statement may be regarded as a disclosure under Regulation 36(3) of LODR.

#### Item No.6

In accordance with the provisions of Section 148 of the Companies Act, 2013 (the Act) and the Companies (Audit and Auditors) Rules, 2014 (the Rules), the Company is required to appoint a cost auditor to audit the cost records of Company, relating to manufacture of Textile and Pharmaceutical Products for the financial year 2020-21.

On the recommendation of the Audit Committee at its meeting held on 4<sup>th</sup> June, 2021, the Board of Directors had approved the appointment of Shri M. Kannan, Cost Accountant as the Cost Auditor of the Company to audit the Company's Cost Records relating to manufacture of Textile and Pharmaceutical Products at a remuneration of ₹ 1,40,000/- (Rupees One Lakh Forty Thousand Only) plus applicable taxes and out-of-pocket expenses for the financial year 2020-21.

The remuneration to be paid to the cost auditor is required to be ratified by the members, in accordance with the provisions of Section 148(3) of the Companies Act, 2013 and Rule 14 of Companies (Audit and Auditors) Rules, 2014.

The Directors recommend the Resolution to the Members for their approval. None of the Directors, Key Managerial Personnel or their relatives are deemed to be interested in this Resolution.

By Order of the Board, For The Ramaraju Surgical Cotton Mills Limited,

Rajapalayam 04<sup>th</sup> June, 2021 P.R. Venketrama Raja Chairman



# Details of Directors seeking Re-Appointment at the 81<sup>st</sup> Annual General Meeting pursuant to Secretarial Standards on General Meetings

# 1. Shri P.R. Venketrama Raja

Shri P.R.Venketrama Raja, has a Bachelor's Degree in Chemical Engineering from University of Madras and Masters in Business Administration from University of Michigan, USA. He has been on the Board of The Ramaraju Surgical Cotton Mills Limited since 1992. He has more than 3 decades of Industrial Experience with specific knowledge in Textiles, Cement and Information Technology sectors.

He holds 5,400 Equity Shares in the Company as on 31st March, 2021.

He is the brother of Smt. Nalina Ramalakshmi, Managing Director of the Company.

He is also a Director in the following Companies: -

- The Ramco Cements Limited
- 2. Ramco Systems Limited
- 3. Ramco Industries Limited
- 4. Rajapalayam Mills Limited
- 5. Sri Vishnu Shankar Mill Limited
- 6. Sandhya Spinning Mill Limited
- 7. Sri Sandhya Farms (India) Private Limited
- 8. Ramco Systems Corporation USA
- 9. Ramco Systems Limited, Switzerland
- 10. Ramco Systems Sdn Bhd., Malaysia
- 11. Ramco Systems Pte. Ltd., Singapore
- 12. Sri Ramco Lanka (Private) Limited Sri Lanka
- 13. Sri Ramco Roofings Lanka Private Limited Sri Lanka
- 14. RCDC Securities and Investments Private Limited
- 15. Nirmala Shankar Farms & Estates Private Limited
- 16. Ram Sandhya Farms Private Limited
- 17. RSL Enterprise Solutions (Pty) Limited, South Africa
- 18. Ramco Systems Canada Inc., Canada
- 19. Rajapalayam Textiles Limited



- 20. Ramco Systems FZ-LLC, Dubai
- 21. Ramco Systems Australia Pty Limited, Australia
- 22. Ramamandiram Agricultural Estate Private Limited
- 23. Lynks Logistics Limited
- 24. Ramco Agencies Private Limited
- 25. Ramamandiram Management Consultancy Private Limited
- 26. Rajapalayam Chamber of Commerce and Industry
- 27. Ramco Management Private Limited

He is also a Member in the following Committees:

S. No.	Name of the Company	Name of the Committee	Position Held (Chairman / Member)
1.	The Ramco Cements Limited	Audit Committee	Member
		Stakeholders Relationship Committee	Member
		Corporate Social Responsibility Committee	Member
		Nomination and Remuneration Committee	Member
		Risk Management Committee	Member
2.	Rajapalayam Mills Limited	Stakeholders Relationship Committee	Chairman
		Corporate Social Responsibility Committee	Chairman
3.	Ramco Industries Limited	Stakeholders Relationship Committee	Chairman
		Corporate Social Responsibility Committee	Chairman
		Risk Management Committee	Chairman
		Audit Committee	Member



S. No.	Name of the Company	Name of the Committee	Position Held (Chairman / Member)
4.	Ramco Systems Limited	Stakeholders Relationship Committee	Chairman
		Corporate Social Responsibility Committee	Chairman
		Allotment Committee	Member
		Fund Raising Committee	Member
5.	The Ramaraju Surgical Cotton Mills Limited	Stakeholders Relationship Committee	Chairman
		Corporate Social Responsibility Committee	Chairman
6.	Sandhya Spinning Mill Limited	Corporate Social Responsibility Committee	Member
7.	Sri Vishnu Shankar Mill Limited	Corporate Social Responsibility Committee	Chairman
		Share Transfer Committee	Chairman

None of the Directors and Key Managerial Personnel except Shri P.R. Venketrama Raja as appointee may be deemed to be concerned or interested in the Resolution.

# 2. Shri N.K. Shrikantan Raja

Shri N.K. Shrikantan Raja, aged 73 years, has Bachelor Degree in Commerce. He has been on the Board of The Ramaraju Surgical Cotton Mills Limited since 2002.

He holds 11,920 shares in the Company as on 31st March, 2021.

He is also a Director in the following Companies:-

- 1. Ramco Industries Limited
- 2. Sandhya Spinning Mill Limited
- 3. Sri Harini Textiles Limited
- 4. Sri Vishnu Shankar Mill Limited
- 5. Sudharsanam Investments Limited
- 6. Sri Yannarkay Servicers Limited



- 7. N.R.K. Infra System Private Limited
- 8. Vinvent Chemilab Private Limited

He is also a Member in the following Committees:

S. No.	Name of the Company	Name of the Committee	Position Held (Chairman / Member)
1.	1. The Ramaraju Surgical Cotton Mills Limited  Audit Committee		Member
		Nomination and Remuneration Committee	Member
		Corporate Social Responsibility Committee	Member
		Stakeholders Relationship Committee	Member
2.	Ramco Industries Limited	Nomination and Remuneration Committee	Member
		Stakeholders Relationship Committee	Member
3.	Sri Vishnu Shankar Mill Limited	Audit Committee	Chairman
		Nomination and Remuneration Committee	Chairman
		Corporate Social Responsibility Committee	Member
		Share Transfer Committee	Member
4.	Sandhya Spinning Mill Limited	Audit Committee	Chairman
		Nomination and Remuneration Committee	Chairman
		Corporate Social Responsibility Committee	Member
		Stakeholders Relationship Committee	Chairman
		Share Transfer Committee	Member
5.	Sri Harini Textiles Limited	Share Transfer Committee	Member

None of the Directors and Key Managerial Personnel except Shri N.K. Shrikantan Raja as appointee may be deemed to be concerned or interested in the Resolution.



#### To the Members

The Board of Directors have pleasure in presenting their 81<sup>st</sup> Annual Report on the business and operations of the Company and the Audited Financial Statements (Separate and Consolidated) for the financial year ended 31<sup>st</sup> March, 2021.

#### 1. Financial Results

The separate financial results for the year ended 31<sup>st</sup> March, 2021 after charging all expenses and contribution to Ramaraju Memorial Fund of ₹ 70 Lakhs but before deducting finance cost and depreciation have resulted in **EBITDA** of ₹ 7,441.31 Lakhs against ₹ 5,433.82 Lakhs for the previous financial year 2019-20. After deducting ₹ 2,199.86 Lakhs towards finance cost and providing ₹ 1,752.86 Lakhs towards Depreciation, the Profit before Tax for the year is ₹ 3,488.59 Lakhs against profit of ₹ 1,002.09 Lakhs of the previous financial year 2019-20. Summary of Separate Financial Results and Consolidated Financial Results of the Company is furnished below:

(₹ in Lakhs)

Doutloulous	Separate I	Financials	Consolidated Financials	
Particulars	Year Ended	Year Ended	Year Ended	Year Ended
	31-03-2021	31-03-2020	31-03-2021	31-03-2020
Profit / (Loss) Before Tax	3,488.59	1,002.09	3,372.62	796.00
Less: Current Tax	611.65	130.96	611.65	130.96
Add: Deferred Tax (including MAT Credit of				
₹ 611.65 Lakhs)	403.57	379.30	405.84	379.30
Less: Other Comprehensive Income net of tax	25.70	62.05	30.37	69.82
Add: Share of Associates	_	-	1,060.30	943.96
Total Comprehensive Income for the year	3,254.81	1,188.38	4,196.74	1,918.48

Note: **EBITDA** includes ₹ 2,958.80 Lakhs on profit on sale of investment in 2020-21 (Previous Year: 2019-20 is ₹ 1,769.99 Lakhs).

## 2. Share Capital and Listing on Stock Exchange

The Authorized Share Capital of the Company is ₹ 500 Lakhs (Previous Year: ₹ 500 Lakhs) consisting of 50,00,000 Equity Shares of ₹ 10/- each and the Paid-up Share Capital of the Company is ₹ 394.66 Lakhs (Previous Year: ₹ 394.66 Lakhs) consisting of 39,46,560 Equity Shares of ₹ 10/- each. The equity shares of the Company are listed with Metropolitan Stock Exchange of India Limited, Mumbai.

#### 3. Dividend

Your Directors have pleasure in recommending a Dividend of ₹ 0.50 per share (Previous Year: ₹ 0.50 per share). The total amount of Dividend outgo for the year will be ₹ 19.73 lakhs. As per Income Tax, 1961, the dividend will be taxable in the hands of the Shareholders and the Company will make the payment of dividend after deducting applicable TDS.

# THE RAMARAJU SURGICAL COTTON MILLS LIMITED

# DIRECTORS' REPORT

#### 4. Taxation

An amount of ₹ 607.02 Lakhs towards Current Tax and Deferred Tax Liability of ₹ 208.08 Lakhs has been provided for the year 2020-21. The Company's entitlement of MAT Credit of ₹ 607.02 Lakhs has been recognized in the books during the year.

# 5. Management Discussion and Analysis, Trade Conditions

# A) Spinning Division

An adverse impact was seen especially in the first two quarters of the financial year due to CoVID-19 pandemic. The Spinning Division has seen some strengthening in yarn prices from early months of 2021 and we expect that to continue through the third quarter of 2021-22 and possibly beyond.

In the first two quarters of 2020-21, cotton prices were lower in India due to high level of carry over stock due to lower consumption of cotton by Mills due to disruptions in manufacturing activities caused by CoVID-19 pandemic. After relaxations announced by Government, the manufacturing activities were resumed. The cotton prices have gone-up by more than 30% compared to the price ruled during the initial cotton season. The prices of some of the imported cotton varieties especially the long staple fibre had also increased very steeply to the extent of 40% to 75% within a period of 3 to 4 months' time. We were able to weather this increase with proactive steps taken in building our cotton inventory especially by importing high quality cotton in the first two quarters of fiscal year 2020-21.

From 1<sup>st</sup> February, 2021, Government of India has withdrawn the exemption on customs duty on raw cotton. With the exemption removal, 5% Basic Custom duty (BCD) has been imposed and a new Agriculture Infrastructure and Development Cess (AIDC) of 5% has been introduced. With an additional Social Welfare Surcharge of 10% on both BCD & AIDC, the total burden of customs duties on imported of cotton totals to 11%.

To mitigate the effect of 11% customs duty, the Company has planned all cotton imports through Advance Authorization scheme (where the Company has an obligation of export of 1.00 kg yarn as against 1.40 kgs of cotton imported within 18 months from the date of advance license issued). The Company will be able to meet the export obligations within the stipulated time period as regular exports orders are being received.

Open-end (OE) yarn sales have been stronger than last year, again due to the growth in home textiles sector. We expect the OE business to be stable over the 2021-22 fiscal year.

The Company plans to invest in plant and equipment to improve productivity and replace machines that are having a negative impact on production at higher maintenance costs. We continue to make improvements in our processes and machinery to lower power consumption.



The Company has a total spinning capacity of 49,056 Ring-spindles and 2,440 open end rotors. The Jaggaiahpet unit situated in Thirumalagiri Village with an installed capacity of 1,440 open end rotors is not able to generate enough contribution to recover its fixed cost. The management is looking for all viable options to generate profit.

# B) Surgical Division

The Company continues to retain its customers by delivering high quality absorbent cotton, gauze and bandages and was able to achieve steady sales during the Financial Year 2020-21. This was despite the lock down during the early part of the fiscal year and slow down of elective medical procedures

The impact of pandemic CoVID-19 second wave is expected in first quarter of Financial Year 2021-22 as hospitals have focused on CoVID-19 patients and slowed their outpatient and elective procedures. Any further lock downs during the year will have an impact on our retail channel. As a result, the consumption of our surgical products can be under pressure for financial Year 2021-22. Post first quarter of financial year 2021-22, hospitals are expected to pick up their operations and the Company expects to see demand for the surgical products come back to normal levels. Our margins are facing headwinds due to rising input costs associated with processing chemicals and packaging materials. We have increased our pricing to reflect higher costs and to reduce its impact. The increased pricing will help us in maintaining our historical margins. The Company continues to strengthen the sales force in this segment and modernizing the production facilities to improve production efficiencies and cost reductions.

## C) Weaving Division

Our weaving division has run a very efficient operation in 2020-21 hitting the highest weaving sales and contribution margins in the history of the Company. The wider-width fabric operation has seen good demand from all of the premier bedsheet exporters and we expect that trend to continue. Our more specialized jacquard fabric has seen a dip in demand due to the market demand impacted in Africa due to CoVID-19. We are continuing to develop new customers and expect this stabilize with the next two quarters. In addition, we are taking steps for producing more value-added products.

# 6. Exports

On the export front during the year, the Company has made export of cotton yarn and grey fabrics (including merchant exports) for a value of ₹ 49.78 crores as against ₹ 68.49 crores of the previous year.

#### 7. Power Cost

During the financial year 2020-21, the Company was able to consume power through own windmills and rooftop solar plant. However, lower power generation from windmills forced the Company to source power from other sources at higher cost. The overall power cost has decreased during the financial year 2020-21 to ₹ 2,029.30 Lakhs as compared to ₹ 2,708.04 Lakhs incurred during previous year. The savings in power cost is due to switching over to cheaper source of power, 14.40 lakh units generation through 1.20 MW Solar power panels at Perumalpatti unit and various energy conservation measures taken by the Company and lower power consumption due to non operation of Spinning & Weaving Units during April'20 and May'20 due to Lock down imposed by Government on account of CoVID-19 pandemic.

#### 8. Finance Cost

The Finance cost has decreased to ₹ 2,199.86 Lakhs during the financial year 2020-21 from ₹ 2,774.42 Lakhs of previous financial year mainly due to the repayment of term loans, reduction in the rate of interest on term loans and working capital facilities.

## 9. Dividend Income

During the financial year 2020-21, the Company has received dividend income of ₹ 106.15 Lakhs (2019-20: ₹ 206.09 Lakhs) and the particulars of dividend received are provided under Note No. 44 (a) (vii).

# 10. Key Financial Ratios

Pursuant to Schedule V(B) of SEBI (LODR) Regulations, 2015, the Key Financial Ratios for the year 2020-21 are given below:

S. No.	Particulars	31-03-2021	31-03-2020	Formula adopted
1	Debtors Turnover Ratio (Days)	85	58	365 Days / (Net Revenue / Average Trade Receivables)
2	Inventory Turnover Ratio (Days)	89	102	365 Days / (Net Revenue / Average Inventories)
3	Interest Coverage Ratio	2.59	1.35	(Profit Before Tax + Interest)/ (Interest + Interest Capitalized)
4	Current Ratio	1.13	0.84	Current Assets / (Total Current Liabilities - Other Financial Liabilities - Current maturities of Long Term Debt)
5	Debt - Equity Ratio	2.18	3.97	Total Debt / Total Equity
6	Operating Profit Margins (EBIDTA)	16%	12%	EBITDA / Net Revenue
7	Net Profit Margin	12%	4%	Net Profit / Net Revenue



S. No.	Particulars	31-03-2021	31-03-2020	Formula adopted
8	Return on Networth	36%	17%	Total Comprehensive Income / Average Net Worth
9	Total Debt / EBITDA	5.24	8.15	Total Debt / EBITDA
10	Return on Capital Employed	15%	11%	(TCI + Interest) / (Average of Equity + Total Debt)

- **Notes**: a) Serial No. 1 had significant change (i.e. 25% or more) in the ratio compared to previous year due to increase in credit period in order to maintain the market share.
  - b) For Serial No. 3,4,5,6,7,8,9 and 10, there have been significant positive change (i.e. 25% or more) on account of increase in operating margins and reduction in operating cost. In addition, profit on sales of investments included in other income was more as compared to the previous year other income.
  - c) EBITDA denotes Profit Before Tax + Interest + Depreciation Profit on sales of investments

# 11. Prospects for The Current Year

Financial Year 2021-22 has started with positive outlook in terms of steady customer demand for our products in Spinning and Weaving division and second wave of pandemic seems to have lesser impact as compared to the first wave in the previous financial year 2020-21. The Company has sufficient liquidity to support its growth. Our overall interest costs are expected to be lower when compared to last year due to the government financing initiatives being passed down by our bankers. The outlook for our operations, in the near term, due the general economic conditions looks positive.

The US Department of Agriculture has projected that India's cotton production in 2021-22 would be higher at 378 Lakhs bales (2020-21 was at 364 Lakhs bales) and India's Consumption would be also be on the higher side at 329 lakhs bales (2020-21 was 300 Lakh bales).

The government's assured domestic procurement and Minimum Support Price by Cotton Corporation of India along with prospects of good monsoon are likely to impact higher cotton production in 2021-22 kharif season. Minimum Support Price for next kharif season which begins in October 2021, is increased by 3.80% for Medium Staple and 3.40% for long Staple as well. So we expect that the current increasing price trend to continue in 2021-22.

Imported cotton, our primary raw material, prices remain at an all-time high and we expect that to continue due to drought conditions in cotton growing regions of US and the increased demand from China due to market sentiment against Xinjiang cotton.

The Company has firm orders through the end of the second quarter of 2021-22 with continued order enquires. Demand for our yarn is primarily from the home textiles segment. However, we do see signs of improvement from the apparel sector as well. Export of our high-end yarns to Europe is expected to be larger than the previous year.



The Company's strategic decision to focus on more value added counts using PIMA and Giza cotton has started yielding results with a good volume of yarn orders booked for Q1 and Q2 of the current year. The prudent purchase policy of imported cotton when the prices were lower will help sustain the operating margins in FY 2021-22. Export order flow is expected to improve significantly from second quarter of the fiscal 2021-22 due to pent up demand. With people adopting work from home options, lower socializing opportunities, more focus on health and hygiene, demand for home textile products will continue to grow. The demand will be further enhanced during Q3 of 2021-22 with start of festival season.

# 12. Expansion & Modernization

As a part of continuous expansion and thrust of modernization program, during 2021-22 the Company will be investing ₹ 25.00 Crores in total (Spinning ₹ 20.00 Crores; Weaving ₹ 1.50 Crores and Surgical ₹ 3.50 Crores).

The Company, this financial year, will be investing ₹ 45.00 Crores in a modern automated line for the manufacture of bedsheets. The infrastructure including but not limited to electrical systems and automated storage systems are designed for future capacity increases. Production from this line will commence late 4<sup>th</sup> quarter of 2021-22 or early next fiscal year. The project is expected to generate revenue of over ₹ 200.00 crores per annum, (mainly exports) beginning within next couple of years thereafter. This will further strengthen our spinning and weaving operations.

#### 13. Wind Mill

The Company has wind mills with installed capacity of 8.30 MW for its captive power consumption.

The wind farm has generated 127.23 Lakhs Kwh as compared to 132.09 Lakhs Kwh of the previous year. The wind availability / velocity during the financial year 2020-21 were low as compared to the financial year 2019-20. All the Units generated by wind mills were adjusted for captive consumption at our Mills in Tamil Nadu. The income during the year from the Wind Mill Division was ₹ 8.48 Crores as against ₹ 8.81 Crores of previous year.

#### 14. Solar Power

The Company has 1.20 MW of Solar Power Panels for its captive power consumption. The Solar Power Panels has generated 14.40 lakh units during 2020-21 as compared to 6.49 lakh Units from October 2019 to March 2020.



# 15. Credit Rating

CRISIL Ratings has upgraded its ratings in the current year on the bank facilities of the Company as below:

Long Term Rating	CRISIL A- / Stable (Upgraded from 'CRISIL BBB+/ Stable')
Short Term Rating CRISIL A2+ (Upgraded from 'CRISIL A2')	

The rationale adopted in rating by CRISIL is on the basis of Company's improved business driven by higher capacity utilization and improved business realizations for its products over the medium term.

# 16. Subsidiary Company

The Company vide its Extraordinary General Meeting held on 25<sup>th</sup> January, 2021 passed ordinary resolution for acquiring the shares of Madras Chipboard Limited, Rajapalayam (MCBL). In view of the same the letter of offer has been sent to the shareholders of the MCBL. Accordingly, Company has acquired the shares of MCBL. By virtue of acquisition of 13,184 shares constituting 54.51% of its paid up share capital MCBL became subsidiary of Company on 03<sup>rd</sup> March, 2021. The Company's holding in MCBL as on 31<sup>st</sup> March, 2021 is 15,644 shares, constituting 64.68% of the paid up share capital.

In accordance with Rule 5 of Companies (Accounts) Rules, 2014, a statement containing the salient features of the financial statements of the Company's Subsidiary is enclosed in Form AOC-1 as Annexure - I

#### 17. Associate Company

The Company has 7 Associate Companies viz., M/s. The Ramco Cements Limited, M/s. Ramco Industries Limited, M/s. Ramco Systems Limited, M/s. Rajapalayam Mills Limited, M/s. Sri Vishnu Shankar Mill Limited, M/s. Sri Harini Textiles Limited and M/s. Shri Harini Media Limited.

In accordance with Rule 5 of Companies (Accounts) Rules, 2014, a statement containing the salient features of the financial statements of the Company's Associates is enclosed in Form AOC-1 as Annexure - I

## 18. Consolidated Financial Statements

As per provisions of Section 129(3) of the Companies Act, 2013 and Regulation 34 of SEBI (LODR), 2015, Companies are required to prepare Consolidated Financial Statements of its Subsidiary and Associates to be laid before the Annual General Meeting of the Company.

Accordingly, the Consolidated Financial Statements incorporating the accounts of its Subsidiary and Associate Companies, viz. M/s. Madras Chipboard Limited, M/s. The Ramco Cements Limited, M/s. Ramco Industries Limited, M/s. Ramco Systems Limited, M/s. Rajapalayam Mills Limited, M/s. Sri Vishnu Shankar Mill Limited, M/s. Sri Harini Textiles Limited and M/s. Shri Harini Media Limited along with the Auditors' Report thereon, forms part of this Annual Report. As per Section 136(1) of the Companies Act, 2013, the financial statements



including Consolidated Financial Statements are available at the Company's website at the following link at **www.ramarajusurgical.com**.

The Consolidated Net Profit after tax of the Company amounted to ₹ 4,227.11 Lakhs for the year ended 31<sup>st</sup> March, 2021 as against net profit after tax of ₹ 1,988.30 Lakhs of the previous year.

The Consolidated Total Comprehensive Income for the year under review is ₹ 4,196.74 Lakhs as compared to ₹ 1,918.48 Lakhs of the previous year.

#### 19. Directors

Based on the recommendation of the Nomination & Remuneration Committee, Audit Committee and Board Meeting at their meeting held on 28<sup>th</sup> May, 2018 and the Shareholders at their meeting held on 10<sup>th</sup> August, 2018 have approved the appointment of Shri N.R.K. Ramkumar Raja as Managing Director for a further period of 3 years from 14<sup>th</sup> February, 2019 to 13<sup>th</sup> February, 2022

Based on the recommendation of the Nomination & Remuneration Committee and Audit Committee at their meeting held on 27<sup>th</sup> May, 2019, the Board of Directors at their meeting held on 28<sup>th</sup> May, 2019 and the Shareholders at their meeting held on 10<sup>th</sup> August, 2019 have approved the appointment of Smt. Nalina Ramalakshmi as Managing Director for a further period of 3 years from 1<sup>st</sup> April, 2020 to 31<sup>st</sup> March, 2023.

Dr. M. Karunakaran appointed as Nominee Director with effect from 13<sup>th</sup> August, 2019 based on the nomination by The Department of Handlooms and Textiles, Government of Tamilnadu.

The Shareholders of the Company at their meeting held on 10<sup>th</sup> August, 2018 has approved the appointment of following Independent Directors for a period of 5 consecutive years:

- 1. Justice Shri P.P.S. Janarthana Raja (DIN: 06702871) 25-05-2019 to 24-05-2024.
- 2. Shri V. Santhanaraman (DIN: 00212334) 25-05-2019 to 24-05-2024.
- 3. Shri P.J. Ramkumar Rajha (DIN: 00487193) 25-05-2019 to 24-05-2024.
- \*The Shareholders of the Company at their meeting held on 14<sup>th</sup> August, 2019 has approved the appointment of Shri P.A.B. Raju (DIN: 08239261) as Independent Director for a period of 5 consecutive years from the date of his appointment i.e. 9<sup>th</sup> September, 2018.
- \*Shri P.A.B. Raju (DIN: 08239261) demised on 19th May, 2021.

The Shareholders of the Company at their meeting held on 15<sup>th</sup> September, 2020 approved the continuation of Independent Directorship of Shri P.J Alaga Raja (DIN: 00446057) by way of Special Resolution Pursuant to the Regulation 17(1A) of SEBI (Listing Obligation and Disclosure Requirements) Regulations, 2015 from 20<sup>th</sup> October, 2020 to 31<sup>st</sup> March, 2024.



The Shareholders of the Company at their meeting to be held on 25<sup>th</sup> August, 2021 are requested to approve the appointment of Shri P.A.S. Alaghar Raja (DIN: 00487312) as an Additional Director of the Company in the category of Independent Director on 16<sup>th</sup> June, 2021 pursuant to the provisions of Section 161 of the Companies Act, 2013 and the Articles of Association of the Company for a period of 5 consecutive years from the date of his appointment, i.e., from 16<sup>th</sup> June, 2021.

In accordance with the provision of the Companies Act, 2013 and in terms of the Memorandum and Articles of Association of the Company, the following Directors retire by rotation at the ensuing Annual General Meeting and they are eligible for reappointment.

- 1. Shri P.R. Venketrama Raja, (DIN: 00331406)
- 2. Shri N.K. Shrikantan Raja, (DIN: 00350693)

The Independent Directors hold office for a fixed term of 5 years and are not liable to retire by rotation. No Independent Director has retired during the year.

During the year, Shri Walter Vasanth P J has been appointed as Company Secretary and Compliance Officer of the Company with effect from 15<sup>th</sup> January, 2021 and Shri A. Emarajan has resigned from the post of Company Secretary and Compliance Officer with effect from 12<sup>th</sup> January, 2021.

Pursuant to Rule 8(5)(iii) of Companies (Accounts) Rules, 2014, it is reported that, other than the above, there have been no changes in the Directors or Key Managerial Personnel during the year.

The Company has received necessary declarations from all the Independent Directors under Section 149(7) of the Companies Act, 2013, that they meet the criteria of independence as provided in Section 149(6) of the Companies Act, 2013.

The Independent Directors have complied with the Code for Independent Directors prescribed in Schedule IV of the Companies Act, 2013.

The Company had formulated a Code of Conduct for the Directors and Senior Management Personnel and the same has been complied with.

The Audit Committee has five members, out of which four are Independent Directors. Pursuant to Section 177(8) of the Companies Act, 2013, it is reported that there has not been an occasion, where the Board had not accepted any recommendation of the Audit Committee.

The Company has a policy relating to appointment and remuneration of Directors, Key Managerial Personnel and other employees duly approved by the Board of Directors, based upon the recommendation of Nomination and Remuneration Committee in accordance with Section 178(3) of the Companies Act, 2013.



As per Proviso to Section 178(4) of the Companies Act, 2013, the salient features of the Nomination and Remuneration Policy should be disclosed in the Board's Report. Accordingly, the following disclosures are given:

Salient Features of the Nomination and Remuneration Policy:

The objective of the Policy is to ensure that:

- (a) the level and composition of remuneration is reasonable and sufficient to attract, retain and motivate directors of the quality required to run the Company successfully;
- (b) relationship of remuneration to performance is clear and meets appropriate performance benchmarks:
- (c) remuneration to directors, key managerial personnel and senior management shall be appropriate to the working of the Company and its goals; and
- (d) to carry out any other function as is mandated by the Board from time to time and / or enforced by any statutory notification, amendment or modification, as may be applicable.

The Nomination and Remuneration Committee and this Policy shall be in compliance with the Companies Act, 2013 and LODR. During the year under review, there has been no change in the policy.

The web address of the Policy is at www.ramarajusurgical.com/reports/Nomination-and-Remuneration-Policy.pdf.

## 20. Board Evaluation

Pursuant to Section 134(3)(p) of the Companies Act, 2013 and Regulation 25(4) of SEBI (LODR) Regulations, 2015, Independent Directors have evaluated the quality, quantity and timeliness of the flow of information between the Management and the Board, Performance of the Board as a whole and its Members and other required matters.

Pursuant to Schedule II, Part D of SEBI (LODR) Regulations, 2015, the Nomination and Remuneration Committee has laid down evaluation criteria for performance evaluation of Independent Directors, which will be based on attendance, expertise and contribution brought in by the Independent Director at the Board and Committee Meetings, which shall be taken into account at the time of reappointment of Independent Director.

Pursuant to Regulation 17(10) of SEBI (LODR) Regulations, 2015, the Board of Directors have evaluated the performance of Independent Directors and observed the same to be satisfactory and their deliberations beneficial in Board / Committee meetings.

Pursuant to Regulation 4(f)(2)(ii) of SEBI (LODR) Regulations, 2015, the Board of Directors have reviewed and observed that the evaluation framework of the Board of Directors was adequate and effective.

# THE RAMARAJU SURGICAL COTTON MILLS LIMITED

#### DIRECTORS' REPORT

The Board's observations on the evaluations for the previous year were similar to their observations for the year. No specific actions have been warranted based on current year observations. The Company would continue to familiarize its Directors on the industry, technological and statutory developments, which have a bearing on the Company and the industry, so that Directors would be effective in discharging their expected duties.

## 21. Meetings

The Board of Directors has met 5 times during the year. The details of Meeting of the Board of Directors and its various Committees held during the financial year including the number of Meetings attended by each Director are given in the Corporate Governance Report.

#### 22. Secretarial Standards

As required under Clause 9 of Secretarial Standard 1, the Board of Directors confirms that the Company has complied with both mandatory as wells as non-mandatory Secretarial Standards.

#### 23. Public Deposits

Pursuant to Rule 8(5)(v) & (vi) of Companies (Accounts) Rules, 2014, it is reported that the Company has not accepted any deposit from public during the financial year under review. There was no outstanding of deposits as on 31<sup>st</sup> March, 2021 (Previous year: NIL). The Company has no deposit, which is not in compliance with the Chapter V of the Companies Act, 2013.

The Company has received a sum of ₹ 133.00 Lakhs from Directors as loan during the financial year 2020-21. It has repaid an amount of ₹ 668.00 Lakhs during the year 2020-21. The loans from Directors are not treated as deposits under Chapter V of the Companies Act, 2013.

## 24. Orders Passed by Regulators

Pursuant to Rule 8(5)(vii) of Companies (Accounts) Rules, 2014, it is reported that, there are no significant and material orders have been passed by the Regulators or Courts or Tribunals impacting the going concern status and Company's operations in future.

#### 25. Internal Financial Controls

In accordance with Section 134(5)(e) of the Companies Act, 2013, the Company has Internal Financial Controls Policy by means of Policies and Procedures commensurate with the size & nature of its operations and pertaining to financial reporting. In accordance with Rule 8(5)(viii) of Companies (Accounts) Rules, 2014, it is hereby confirmed that the Internal Financial Controls are adequate with reference to the financial statements. ERP System developed by M/s. Ramco Systems Limited has been installed for online monitoring of all functions and management information reports are being used to have better internal control system and to take decisions in time.

### 26. Particulars of Loans, Guarantees and Investments

Pursuant to Section 186(4) of the Companies Act, 2013, it is reported that:

- (a) the Company has not given any loans or guarantees during the year 2020-21 under Section 186 of the Companies Act, 2013.
- (b) the particulars of the investments are provided under Note No.8 of Notes to Separate Financial Statements.

## 27. Corporate Social Responsibility

In terms of Section 135 and Schedule VII of the Companies Act, 2013, the Board of Directors have constituted a Corporate Social Responsibility (CSR) Committee and adopted a CSR Policy which is based on the philosophy that "As the Organization grows, the Society and Community around it also grows."

The Company has undertaken various projects in the areas of education, health, promotion and development of traditional arts etc., in accordance with Schedule VII of the Companies Act, 2013.

Your Directors inform you that the Company has no obligations pursuant to Section 135(5) of the Companies Act, 2013. However, the Company has spent ₹ 1.74 Lakhs on CSR during the year 2020-21.

The CSR policy is available at the Company's website at the following link at http://www.ramarajusurgical.com/reports/corporate-social-responsibility-policy.pdf.

The Annual Report on CSR activities as prescribed under Companies (Corporate Social Responsibility Policy) Rules, 2014 is enclosed as Annexure - II.

#### 28. Audits

## A) Statutory Audit

M/s. N.A. Jayaraman & Co., Chartered Accountants (FRN: 001310S), are the Statutory Auditors of the Company.

At the 77<sup>th</sup> Annual General Meeting, the above Auditors have been appointed as Statutory Auditors for a period of 5 consecutive years commencing from the financial year 2017-18 and hold office from the conclusion of 77<sup>th</sup> Annual General Meeting till the conclusion of 82<sup>nd</sup> Annual General Meeting to be held in the year 2022.

As required under Regulation 33(i)(d) of SEBI (LODR) Regulations, 2015, the Auditors have also confirmed that they hold a valid certificate issued by the Peer Review Board of the Institute of Chartered Accountants of India.



The report of the Statutory Auditors for the year ended 31<sup>st</sup> March, 2021 does not contain any qualification, reservation or adverse remarks. No fraud has been reported by the Company's Auditor.

## B) Secretarial Audit

Shri M.R.L. Narasimha, Practicing Company Secretary is the Secretarial Auditor of the Company. Pursuant to Section 204(1) of the Companies Act, 2013, the Secretarial Audit Report issued by the Secretarial Auditor for the year ended 31<sup>st</sup> March, 2021 is enclosed as Annexure - III. The Secretarial Audit Report doesn't contain any qualification, reservation or adverse remarks.

As required under Regulation 34(3) read with Schedule V Para C (10) (i) of SEBI (Listing Obligation and Disclosure Requirements), Regulations, 2015, Certificate from the Secretarial Auditor that none of the Company's Director have been debarred or disqualified from being appointed or continuing as directors of the Companies is enclosed as Annexure - IV.

## C) Cost Audit

As per Rule 3 of Companies (Cost Records and Audit) Rules, 2014, the Company is required to maintain cost records and accordingly such records and accounts are made and maintained.

The Board of Directors had approved the appointment of Shri M. Kannan, Cost Accountant as the Cost Auditor of the Company to audit the Company's Cost Records relating to manufacture of textile and pharmaceutical products for the year 2021-22 at a remuneration of ₹ 1.40 Lakhs plus applicable taxes and out-of-pocket expenses.

The remuneration of the Cost Auditor is required to be ratified by the Shareholders in accordance with the provisions of Section 148(3) of the Companies Act, 2013 and Rule 14 of Companies (Audit and Auditors) Rules, 2014. Accordingly, the matter relating to their remuneration had been included in the Notice convening the 81<sup>st</sup> Annual General Meeting scheduled to be held on 25<sup>th</sup> August, 2021, for ratification by the Members.

The Cost Audit Report for the financial year 2019-20 due to be filed with Ministry of Corporate Affairs within 180 days from the closure of the financial year, had been filed on 10<sup>th</sup> September, 2020. The Cost Audit Report for the financial year 2020-21 due to be submitted by the Cost Auditor within 180 days from the closure of the financial year will be filed with the Ministry of Corporate Affairs, within 30 days thereof.



# 29. Conservation of Energy, Technology Absorption and Foreign Exchange Earnings and Outgo

Pursuant to Section 134(3)(m) of the Companies Act, 2013 and Rule 8(3) of Companies (Accounts) Rules, 2014, the information relating to Conservation of Energy, Technology Absorption and Foreign Exchange Earnings and Outgo is enclosed as Annexure - V.

#### 30. Annual Return

In accordance with Section 92(3) of the Companies Act, 2013, read with Rule 12(1) of Companies (Management and Administration) Rules, 2014, an extract of the Annual Return in Form MGT-9 for the year ended 31<sup>st</sup> March, 2021 is available in the Company's website at the following link: http://www.ramarajusurgical.com/investor.html.

The Annual Return for the year ended 31<sup>st</sup> March, 2020 in Form MGT-7, filed with Ministry of Corporate Affairs, is available in the Companys's website at the following link: http://www.ramarajusurgical.com/reports/Annual%20Return%20as%20on%2031.03.2020.pdf.

## 31. Corporate Governance

The Company has complied with the requirements regarding Corporate Governance as stipulated in SEBI (LODR) Regulations, 2015. As required under Schedule V(C) of SEBI (LODR) Regulations, 2015, a Report on Corporate Governance being followed by the Company is enclosed as Annexure - VII.

No complaints had been received pertaining to sexual harassment, during the year under review. The relevant statutory disclosure pertaining to the Sexual Harassment of Women at Workplace (Prevention, Prohibition and Redressal) Act, 2013 are provided at Point No. 11(xii) of Corporate Governance Report.

As required under Schedule V(E) of SEBI (LODR) Regulations, 2015, a Certificate from the Auditors confirming compliance is also enclosed as Annexure - VIII to this Report. As required by the Listing Regulations, the CEO and CFO certification is provided in this Annual Report.

## 32. Vigil Mechanism / Whistle Blower Policy

In accordance with Section 177(9) and (10) of the Companies Act, 2013 and Regulation 22 of SEBI (LODR) Regulations, 2015, the Company has established a Vigil Mechanism and has a Whistle Blower Policy. The policy provides the mechanism for the receipt, retention and treatment of complaints and to protect the confidentiality and anonymity of the stakeholder. The complaints can be made in writing to be dropped into Whistle Blower Drops Boxes or through Email to dedicated mail IDs. The Corporate Ombudsman shall have the sole access to these. The Policy provides to the complaint access to the Chairman of the Audit Committee. The web link for the Vigil Mechanism is disclosed in the Corporate Governance Report.



## 33. Particulars of Employees and Related Disclosures

The disclosures in terms of provisions of Section 197(12) of the Companies Act, 2013 read with Rule 5(1), (2) and (3) of Companies (Appointment and Remuneration of Managerial Personnel) Rules, 2014, relating to remuneration are provided in Annexure - VIII.

## 34. Industrial Relations and Personnel

The Company has 1,795 employees as on 31<sup>st</sup> March, 2021. Industrial relations with employees remained cordial during the year. Human Resources Development activities received considerable focus. The emphasis was on imparting training and development of the skill-set of the employees to enable them to face the challenges in the work environment.

## 35. Related Party Transaction

Prior approval / Omnibus approval are obtained from the Audit Committee for all related party transactions and the transactions are periodically placed before the Audit Committee for its approval. No transaction with the related party is material in nature, in accordance with Company's "Related Party Transaction Policy" and Regulation 23 of SEBI (LODR) Regulations, 2015. In accordance with Indian Accounting Standard - 24 (Related Party Disclosure), the details of transactions with the related parties are set out in Note No. 44 of disclosures forming part of Financial Statements.

As required under Regulation 46(2)(g) of SEBI (LODR) Regulations, 2015, The Company's Related Party Transaction Policy is disclosed in the Company's Website and its web link is http://www.ramarajusurgical.com/reports/Related%20Party%20Transaction%20Policy.pdf

As required under Regulation 46(2)(g) of SEBI (LODR) Regulations, 2015, The Company's Material Subsidiary Policy is disclosed in the Company's Website and its web link is http://www.ramarajusurgical.com/reports/Policy%20on%20Material%20Subsidiaries.pdf

## 36. Risk Management Policy

Pursuant to Section 134(3)(n) of the Companies Act, 2013 and Regulation 17(9) of SEBI (LODR) Regulations, 2015, the Company has developed and implemented a Risk Management Policy. The Policy envisages identification of risk and procedures for assessment and strategies to mitigate / minimization of risk thereof. The Risk Management Policy is available at the Company's website at the following web link http://www.ramarajusurgical.com/reports/Risk%20Management%20Policy.pdf

## 37. Investor Education and Protection Fund (IEPF)

Dividend amount of ₹ 41,923/- remaining unclaimed / unpaid for a period of over 7 years was transferred to IEPF on 19<sup>th</sup> August, 2020.

During the year, the Company has transferred 2,460 equity shares to IEPF.



Year wise amount of unpaid / unclaimed dividend lying in the unpaid dividend account which are liable to be transferred to IEPF and due dates for such transfer are tabled below.

Year	Type of Dividend	Date of Declaration of Dividend	Last Date for Claiming Unpaid Dividend	Due Date for transfer to IEP Fund	No. of Shares of ₹ 10/- each	Amount of unclaimed / unpaid dividend as on 31st March, 2021 in ₹
2013-2014	Dividend	04-08-2014	03-08-2021	01-09-2021	81,747	2,45,241.00
2014-2015	Dividend	12-08-2015	11-08-2022	09-09-2022	95,954	1,15,144.80
2015-2016	Interim Dividend	14-03-2016	13-03-2023	11-04-2023	1,27,258	1,27,258.00
2016-2017	Dividend	10-08-2017	09-08-2024	07-09-2024	1,99,242	99,621.00
2017-2018	Dividend	10-08-2018	09-08-2025	07-09-2025	1,31,526	65,763.00
2019-2020	Dividend	15-09-2020	14-09-2027	12-10-2027	1,73,671	86,835.50

## 38. Directors' Responsibility Statement

Pursuant to Section 134(5) of the Companies Act, 2013, the Directors confirm that;

- (a) they had followed the applicable accounting standards along with proper explanation relating to material departures, if any, in the preparation of the annual accounts for the year ended 31<sup>st</sup> March, 2021;
- (b) they had selected such accounting policies and applied them consistently and made judgments and estimates that are reasonable and prudent so as to give a true and fair view of the state of affairs of the Company as on 31<sup>st</sup> March, 2021 and of the profit of the Company for the year ended on that date;
- (c) they had taken proper and sufficient care for the maintenance of adequate accounting records in accordance with the provisions of this Act for safeguarding the assets of the Company and for preventing and detecting fraud and other irregularities;
- (d) they had prepared the Annual Accounts on a going concern basis;
- (e) they had laid down internal financial controls to be followed by the Company and that such internal financial controls are adequate and were operating effectively; and

# THE RAMARAJU SURGICAL COTTON MILLS LIMITED

## **DIRECTORS' REPORT**

(f) they had devised proper systems to ensure compliance with the provisions of all applicable laws and that such systems were adequate and operating effectively.

## 39. Acknowledgement

We thank our customers, vendors, investors, bankers, various Departments and agencies of the Central and State Governments for their continued support during the year. We place on record our appreciation of the contribution made by our employees at all levels.

By Order of the Board, For The Ramaraju Surgical Cotton Mills Limited,

Rajapalayam 04<sup>th</sup> June, 2021 P.R. Venketrama Raja Chairman



## Form AOC - 1

[Pursuant to Section 129(3) of the Companies Act, 2013 read with Rule 5 of Companies (Accounts) Rules, 2014]

Statement containing the salient features of the financial statement of Subsidiary & Associate Companies

## Part A - Subsidiary Company

Particulars	2020-21
Name of Subsidiary Company	Madras Chipboard Limited
Date on which the Subsidiary was acquired	03-03-2021
Reporting Currency	INR in Lakhs
Share Capital	24.12
Reserves & Surplus	195.20
Total Assets	238.94
Total Liabilities	19.62
Investments	-
Total Income	156.71
Profit / (Loss) before Taxation	(44.18)
Provision for taxation	(0.39)
Profit / (Loss) after Taxation	(43.79)
Total Comprehensive Income	(43.79)
Percentage of Shareholding	64.68%



## Part B - Associate Company

Particulars				2020-21			
Name of the Associate Company	The Ramco Cements Limited	Ramco Industries Limited	Ramco Systems Limited	Rajapalayam Mills Limited	Sri Vishnu Shankar Mills Limited	Shri Harini Media Limited	Sri Harini Textiles Limited
Last Audited Balance Sheet date	31-03-2021						
No. of Shares held as on 31-03-2021	33,13,175	1,35,880	12,739	1,35,200	11,200	60,00,500	14,90,000
Amount of Investment in Associate as on 31-03-2021 (₹ in Lakhs)	18.16	0.53	12.15	12.98	1.68	60.01	149.00
Extent of Shareholding % as on 31-03-2021	1.40	0.16	0.04	1.83	0.75	2.65	49.67
Description of how there is significant influence							
Reason why Associate is not consolidated Not applie			Not applicable	)			
Net worth attributable to Shareholding (₹inLakhs)	5,73,170.00	3,48,397.00	65,484.50	1,88,287.00	18,210.15		
Profit / Loss for the Year (Consolidated) (₹in Lakhs)	78,073.00	28,929.00	4,543.20	10,216.67	1,905.30		
a) Considered in Colsolidation (₹ in Lakhs)	1,063.29	20.42	2.36	(45.62)	15.19	Note	No. 4
b) Not considered in Consolidation (₹ in Lakhs)	77,639.71	28,908.58	4,540.84	10,262.29	1,890.11		

Note: 1) Significant influence exists based on combined voting rights.

- 2) Names of associates or joint ventures which are yet to commence operations Nil
- 3) Names of associates or joint ventures which have been liquidated or sold during the year Nil
- 4) Due to negative net worth and net loss of the associates, it was not considered for the purpose of consolidation.

By Order of the Board, For **The Ramaraju Surgical Cotton Mills Limited**,

Rajapalayam 04<sup>th</sup> June, 2021 P.R. Venketrama Raja Chairman



## Annual Report on Corporate Social Responsibility Policy (CSR) Activities

## 1. A brief outline of the Company's CSR policy:

The objective of the CSR Policy is;

- to ensure an increased commitment at all levels in the organization, to operate its business in an economically, socially & environmentally sustainable manner, while recognizing the interests of all its stakeholders.
- b) to directly or indirectly take up programmes that benefit the communities in & around its work locations and results, over a period of time, in enhancing the quality of life & economic well being of the local populace.
- to generate, through its CSR initiatives, a community goodwill for the Company and help reinforce a positive & socially responsible image of the Company as a corporate entity. Web link to the CSR Policy: http://www.ramarajusurgical.com/reports/corporate-social-responsibility-policy.pdf.

## 2. The Composition of the CSR Committee:

- i) Shri P.R. Venketrama Raja, Chairman
- ii) Smt. Nalina Ramalakshmi, Member
- iii) Shri N.K. Shrikantan Raja, Member
- iv) Shri P.J. Ramkumar Rajha, Member
- 3. Average net profit of the Company for last three financial years: Net Loss of ₹ 422.13 Lakhs.
- 4. Prescribed CSR Expenditure (two percent of the amount as in item 3 above): Nil.
- 5. Details of CSR spent during the financial year:
  - a. Total amount spent for the financial year : ₹ 1.74 Lakhs.
  - b. Amount unspent, if any : Nil





## Manner in which the amount spent during the financial year is detailed below:

(₹ in lakhs)

SI. No.	CSR Project or Activity identified & Sector in which	Locations	Amount Outlay (Budget) Project or programmes wise	Amount Spent on the project or programmes	Cumulative Expenditure upto reporting period	Amount spent: Direct or through implementing agency
	the project is covered		Actuals	Direct / Indirect	Expenditure	Spent Directly / Indirectly
1.	Promotion and Development of Traditional Arts	Rajapalayam, Sripuram (Tamil Nadu)	0.12	0.12	0.12	0.12
2.	Eradication of Hunger	Rajapalayam, (Tamil Nadu)	0.62	0.62	0.62	0.62
3.	Promotion of Education	Rajapalayam, (Tamil Nadu)	1.00	1.00	1.00	1.00
Total		1.74	1.74	1.74	1.74	

The CSR Committee confirms that the implementation and monitoring of CSR Policy is in compliance with CSR objectives and policy of the Company.

**Smt. Nalina Ramalakshmi** Managing Director **Shri P.R. Venketrama Raja** Chairman

Rajapalayam 04<sup>th</sup> June, 2021



#### Form MR - 3

# Secretarial Audit Report for the Financial Year ended 31st March, 2021

[Pursuant to Section 204(1) of the Companies Act, 2013 and Rule No.9 of the Companies (Appointment and Remuneration of Managerial Personnel) Rules, 2014]

Tο

The Members.

The Ramaraju Surgical Cotton Mills Limited,

(CIN: L17111TN1939PLC002302) P.A.C. Ramasamy Raja Salai, Rajapalayam - 626 117.

I have conducted a Secretarial Audit of the compliance of applicable statutory provisions and adherence to good corporate practices by THE RAMARAJU SURGICAL COTTON MILLS LIMITED (CIN: L17111TN1939PLC002302) (hereinafter called "the Company") during the financial year from 1<sup>st</sup> April, 2020 to 31<sup>st</sup> March, 2021 ("the year"/ "audit period"/ "period under review"). I conducted the Secretarial Audit in a manner that provided me a reasonable basis for evaluating the Company's corporate conducts / statutory compliances and expressing my opinion thereon.

I am issuing this report based on my verification of the books, papers, minute books and other records maintained by the Company, forms and returns filed, compliance related action taken by the Company during the year as well as after 31<sup>st</sup> March, 2021 but before the issue of this report and the information provided by the Company, its officers, agents and authorised representatives during my conduct of the Secretarial Audit.

#### 1. I hereby report that:

- 1.1. In my opinion, during the audit period covering the financial year ended on 31<sup>st</sup> March 2021, the Company has complied with the statutory provisions listed hereunder and also has proper Board processes and compliance mechanism in place to the extent, in the manner and subject to the reporting made hereinafter. The Members are requested to read this report along with my letter of even date annexed to this report as Annexure A.
- 1.2. I have examined the books, papers, minute books and other records maintained by the Company and the forms, returns, reports, disclosures and information filed or disseminated during the year according to the applicable provisions of:
  - (i) The Companies Act, 2013 (the Act) and the rules made thereunder.
  - (ii) Securities Contracts (Regulation) Act, 1956 and the rules made thereunder.



- (iii) The Depositories Act, 1996 and the regulations and bye-laws framed thereunder.
- (iv) The following Regulations prescribed under the Securities and Exchange Board of India Act, 1992 ('SEBI Regulations'):-
  - (a) Securities and Exchange Board of India (Substantial Acquisition of Shares and Takeovers) Regulations, 2011;
  - (b) Securities and Exchange Board of India (Prohibition of Insider Trading) Regulations, 2015;
  - (c) Securities and Exchange Board of India (Listing Obligations and Disclosure Requirements) Regulations, 2015.
    - During the period under review the Company has complied with the provisions of the Act, Rules, Regulations, Guidelines, Standards, etc. mentioned above
- (v) The following laws, those are specifically applicable to the Company:
  - (a) Essential Commodities Act 1955, with reference to "Hank Yarn Packing Notification 2003" (No.2/TDRO/8/2003 dated 17<sup>th</sup> April, 2003); and
  - (b) The Electricity Act, 2003.
- 1.3 I have also examined compliance with the applicable clauses of the following:
  - (i) Secretarial Standards (SS-1) on "Meetings of the Board of Directors" and Secretarial Standards (SS-2) on "General Meetings" issued by The Institute of Company Secretaries of India and
  - (ii) The Listing Agreement entered into by the Company with M/s. Metropolitan Stock Exchange of India Limited.
- 1.4. During the period under review, and also considering the compliance related action taken by the Company after 31<sup>st</sup> March, 2021 but before the issue of this report, the Company has, to the best of my knowledge and belief and based on the records, information and explanations furnished to me, complied with the applicable provisions/clauses of the Acts, Rules, Regulations, Agreements and Standards mentioned under paragraphs 1.2 and 1.3.
- 1.5. I am informed that, during/ in respect of the year:
  - (i) The Company was not required to comply with the following laws / guidelines / regulations and consequently was not required to maintain any books, papers, minute books or other records or file any forms / returns under:
    - (a) Foreign Exchange Management Act, 1999 and the rules and regulations made thereunder to the extent of Foreign Direct Investment, Overseas Direct Investment and External Commercial Borrowings;



- (b) Securities and Exchange Board of India (Share Based Employee Benefits) Regulations, 2014;
- (c) Securities and Exchange Board of India (Buyback of Securities) Regulations, 1998;
- (d) Securities and Exchange Board of India (Delisting of Equity Shares) Regulations, 2009:
- (e) Securities and Exchange Board of India (Registrars to an Issue and Share Transfer Agents) Regulations, 1993 regarding the Companies Act, 2013 and dealing with client.
- (f) Securities and Exchange Board of India (Issue of Capital and Disclosure Requirements) Regulations, 2009; and
- (g) The Securities and Exchange Board of India (Issue and Listing of Debt Securities) Regulations, 2008.
- (ii) There was no law, other than those specified in paragraph 1.2(v) above, that was specifically applicable to the Company, considering the nature of its business. Hence, the requirement to report on compliance with specific laws did not arise.

## 2. I further report that:

- 2.1 The Board of Directors of the Company is duly constituted with proper balance of Executive Directors, Non-Executive Directors and Independent Directors. The Board also has a woman director.
- 2.2 Adequate notice is given to all directors to schedule the Board Meetings. Notice of Board meetings were sent at least seven days in advance. Agenda and detailed notes on agenda were sent at-least seven days before the Board meetings with the exception of the following items, which were either circulated separately or at the meetings:
  - Supplementary agenda notes and annexures in respect of unpublished price sensitive information such as audited accounts/ results, unaudited financial results and connected papers; and
  - (ii) Additional subjects / information / presentation and supplementary notes.
    - Consent of the Board for circulating them separately or at the meeting was duly obtained as required under the Secretarial Standards.

## ANNEXURE III TO DIRECTORS' REPORT



2.3 A system exists for directors to seek and obtain further information and clarifications on the agenda items before the meetings and for their meaningful participation at the meetings. Majority decision is carried through. I am informed that there were no dissenting members' views on any of the matters during the year that were required to be captured and recorded as part of the minutes.

## 3. I further report that:

There are adequate systems and processes in the Company commensurate with its size and operations to monitor and ensure compliance with applicable laws, rules, regulations and guidelines.

#### M.R.L.Narasimha

Practising Company Secretary
Membership No: 2851
Certificate of Practice: 799
34-C, 3<sup>rd</sup> Cross, R.L.Nagar,
K.K.Pudur, Coimbatore - 641 038.

UDIN: F002851C000419080

Place : Coimbatore

Date: 04th June, 2021



## Annexure - A to Secretarial Audit Report of even date

To,

The Members,

The Ramaraju Surgical Cotton Mills Limited,

(CIN: L17111TN1939PLC002302) P.A.C. Ramasamy Raja Salai,

Rajapalayam - 626 117.

My Secretarial Audit Report (Form MR-3) of even date for the financial year ended 31<sup>st</sup> March, 2021 is to be read along with this letter.

- The Company's management is responsible for maintenance of secretarial records and compliance with the provisions of corporate and other applicable laws, rules, regulations and standards. My responsibility is to express an opinion on the secretarial records produced for my audit.
- 2. I have followed such audit practices and processes as I considered appropriate to obtain reasonable assurance about the correctness of the contents of the secretarial records.
- While forming an opinion on compliance and issuing this report, I have also considered compliance related action taken by the Company after 31<sup>st</sup> March, 2021 but before the issue of this report.
- 4. I have verified the secretarial records furnished to me on a test basis to see whether the correct facts are reflected therein. I also examined the compliance procedures followed by the Company on a test basis. I believe that the processes and practices I followed provide a reasonable basis for my opinion.
- 5. I have not verified the correctness and appropriateness of financial records and books of accounts of the Company.
- 6. I have obtained the Management's representation about compliance of laws, rules and regulations and happening of events, wherever required.
- My Secretarial Audit report is neither an assurance as to the future viability of the Company nor of the efficacy or effectiveness with which the management has conducted the affairs of the Company.

#### M.R.L.Narasimha

Practising Company Secretary Membership No: 2851 Certificate of Practice: 799 34-C, 3<sup>rd</sup> Cross, R.L.Nagar,

K.K.Pudur, Coimbatore - 641 038.

UDIN: F002851C000419080

Place: Coimbatore

Date: 04th June. 2021



## Certificate from Company Secretary in Practice

[In terms of Regulation 34(3) read with Schedule V Para C(10)(i) to the Securities and Exchange Board of India (Listing Obligations and Disclosure Requirements) Regulations, 2015]

To

The Members,

The Ramaraju Surgical Cotton Mills Limited,

(CIN: L17111TN1939PLC002302)

The Ramaraju Surgical Cotton Mills Premises,

119, P.A.C. Ramasamy Raja Salai,

Rajapalayam - 626 117.

I hereby certify that, in my opinion, none of the directors on the Board of The Ramaraju Surgical Cotton Mills Limited ("the Company") as on the 31<sup>st</sup> March, 2021, as listed below, have been debarred or disqualified from being appointed or continuing as directors of companies by the Securities and Exchange Board of India (SEBI) or the Ministry of Corporate Affairs, Government of India (MCA):

SI. No.	Name of Director	Nature of Directorship	Director's Identification Number
1	Poosapadi Ramasubrahmaneya Rajha Venketrama Raja	Chairman	00331406
2	Nalina Ramalakshmi	Managing Director	01364161
3	Namboor R Krishnama Raja Ramkumar Raja	Managing Director	01948373
4	Muthukumaran Karunakaran	Nominee Director	08524986
5	Nambur Krishnama Raja Shrikantan Raja	Non Independent Director	00350693
6	Poosapadi Alaga Raja Jaganatha Raja	Independent Director	00446057
7	Poosapadi Perumal Subba Raja Janarthana Raja	Independent Director	06702871
8	Vaidyanathan Santhanaraman	Independent Director	00212334
9	Poosapadi Jagadeeswara Raja Ramkumar Rajha	Independent Director	00487193
10	Poosapadi Angaiaraja Bhimaraja Raju	Independent Director	08239261



## ANNEXURE IV TO DIRECTORS' REPORT

I am issuing this certificate based on the following, which to the best of my knowledge and belief were considered necessary in this regard:

- 1. My verification of the information relating to the directors available in the official website of MCA;
- 2. My verification of the disclosures / declarations / confirmations provided by the said directors to the Company and other relevant information, explanation and representations provided by the Company, its officers and agents.

I wish to state that the management of the Company is responsible to ensure the eligibility of a person for appointment / continuation as a Director on the Board of the Company. My responsibility is to express an opinion on these based on my verification. This certificate is neither an assurance as to the future viability of the Company nor of the efficacy or effectiveness of the corporate governance processes followed by the management of the Company.

#### M.R.L.Narasimha

Practising Company Secretary
Membership No: 2851
Certificate of Practice: 799
34-C, 3<sup>rd</sup> Cross, R.L.Nagar,
K.K.Pudur, Coimbatore - 641 038.

.....

UDIN: F002851C000419080

Place: Coimbatore

Date: 04th June, 2021



# Conservation of Energy, Technology Absorption and Foreign Exchange Earnings and Outgo

[Pursuant to Section 134(3)(m) of the Companies Act, 2013 read with Rule 8(3) of Companies (Accounts) Rules 2014]

## A. Conservation of Energy

The Company pays attention at all levels to reduce energy consumption by continuous

	Company pays attention at all levels the company pays attention at all levels the company maintenances and improvements.	o re	duce energy consumption by continuous
(i)	the steps taken on conservation of energy;		the units have taken various measures in aservation of energy. The thrust is to asure the existing system parameters and in implement improvements. Emphasis is a given to optimise the operation of various uipment which also lead to energy aservation.
			e Company has done the followings for a servation of energy during the year.
		a)	New slim tube changed in all 77 Ring frames.
			Fixed the 28 Nos of IE3 Motor in Spinning Frame.
		b)	New Invertor fixed in Compressor.
		c)	CDs fixed in DJ Five Ring frame.
		d)	New Nasa filter in Autoconer M/c, W8 Spindle tape and OHTC Low weight fan changed.
		e)	Auto coner motor pulley size reduced and suction pressure optimised
		f)	Fabric inspection m/c. visual glass changed to fibre glass and back light changed conventional to LED
		g)	Loom fabric quality tube lights control switch fixed.

h) New single hole relay nozzle applied in

ITEMA bandage loom section



	Impact on conservation of energy	a)	Changed New Slim tube resulted in power savings of 6,65,280 Units for the year.
		b)	Fixed the 28 Nos of IE3 Motors in spinning frame resulted in power savings of 80,640 units for the year.
		c)	Invertors fixed in compressor resulted in power savings of 18,720 Units for the year.
		d)	Fixed the 5 Nos of CDS in spinning frame resulted in power savings of 90,720 units for the year.
		e)	Changed New Nasa filter, W8 Tape, OHTC fan resulted in power savings of 18,288 Units for the year.
		f)	Re-engineering in Auto Coner Saved 27,505 units per year.
		g)	Change in Visual glass and LED resulted in power savings of 18,870 units per year.
		h)	Control switch fix resulted in savings of 44,472 units per year.
		i)	Single hole relay nozzle application resulted in savings of 64,800 units per year.
(ii)	the capital investment on energy conservation equipments	₹ (	68.50 Lakhs.

# B) Technology Absorption:

(i)	the efforts made towards technology absorption;	The Company is continuously making efforts for adaptation of latest technology in all its units.
(ii)	the benefits derived like product improvement, cost reduction, product development or import substitution;	It removes colour contamination material and white polypropylene material.

## ANNEXURE V TO DIRECTORS' REPORT

(iii) in case of imported Technology (imported during the last three years reckoned from the beginning of the financial year).		Not Applicable
	(a) the details of technology imported;	NIL
	(b) the year of import;	NIL
	(c) whether the technology been fully	Not Applicable
	absorbed;	
	(d) if not fully absorbed, areas where	Not Applicable
	absorption has not taken place and the reasons thereof; and	
(iv)	the expenditure incurred on Research and Development	Not Applicable

# C) Foreign Exchange Earnings and Outgo:

The Foreign Exchange earned in terms of	₹ 4,049.42 Lakhs
actual inflows during the year and	
The Foreign Exchange outgo during the year in terms of actual outflows.	₹ 4,573.53 Lakhs

By Order of the Board, For The Ramaraju Surgical Cotton Mills Limited,

Rajapalayam 04<sup>th</sup> June, 2021 P.R. Venketrama Raja Chairman



## Report on Corporate Governanance

[Pursuant to Para C of Schedule V of SEBI (LODR) Regulations, 2015]

## 1. Company's Philosophy on Code of Governance

Since inception, The Ramaraju Surgical Cotton Mills Limited is assiduously following it's self-determined goals on Corporate Governance. The object of the Company is to protect and enhance the value of all the stake holders of the Company viz., Shareholders, Creditors, Customers and Employees. It strives to achieve these objectives through high standards in dealings and following business ethics in all its activities.

The Company believes in continuous up-gradation of technology to improve the quality of its production and productivity to achieve newer and better products for total customers satisfaction. The Company levarages the developments in the technology for better compliances and communication.

The Company lays great emphasis on team building and motivation. A contended and well developed employee will give to the Company better work and therefore better profits. The Company has strong faith in innate and infinite potential of human resources. It believes in the creative abilities of the people who work for the Company and believes in investing in their development and growth as foundation for strong and qualitative growth of the Organization.

If there is no customer, there is no business. Customers' continued satisfaction and sensitivity to their needs are the Company's source of strength and security.

The Company also believes that as the Organization grows, the society and the community around it should also grow.

#### 2. Board of Directors

The Board of Directors is headed by the Chairman Shri P.R. Venketrama Raja. The Board consists of eminent persons with considerable professional expertise in various fields such as Administration, Banking, Finance, Law, Engineering, Information Technology etc. The Board had 10 Directors as on 31<sup>st</sup> March, 2021. Except Smt. Nalina Ramalakshmi and Shri N.R.K. Ramkumar Raja, all other Directors are Non-Executive. As required under Regulation 17 of the SEBI (LODR) Regulations, 2015 not less than 50% of the Board consists of Independent Directors. There are no pecuniary relationships or transactions of the Non-Executive Directors vis-à-vis the Company.

In accordance with Clause C(h)(i) and (ii) of Schedule V read with Regulations 34(3) of SEBI (LODR) Regulations, 2015, the Board of Directors had identified the following Core Skills/ Expertise / Competencies, required for Board Members in the context of Company's business and sectors, to function effectively.

- \* Textile Technology
- \* Strategy Management
- Business Management
- \* Banking and Financial Management





- \* Project Management
- \* Risk Management including Foreign Exchange Management
- \* Industrial Relationship Management, including Environment, Health and Safety
- \* Legal Knowledge
- \* Tax Planning and Management
- \* General Administration
- Information Technology

The skills / expertise / competencies available with the Directors have been furnished under the individual Director's profile.

#### **Directors Profile**

## Shri P.R. Venketrama Raja

Shri P.R. Venketrama Raja, has a Bachelor's Degree in Chemical Engineering from University of Madras and Masters in Business Administration from University of Michigan, USA. He has been on the Board of The Ramaraju Surgical Cotton Mills Limited since 1992. He has more than 3 decades of Industrial Experience with specific knowledge in Textiles, Cement and Information Technology sectors.

Skill / Expertise / Competency	Expert in Information Technology, Strategy Management and
	Business Management.

Names of the listed entities other than M/s. The Ramaraju Surgical Cotton Mills Limited in which Shri P.R. Venketrama Raja is a Director and his category of Directorship:

Name of the Company	Category of Directorship
The Ramco Cements Limited	Chairman & Managing Director
Ramco Industries Limited	Non-Executive & Non-Independent
Ramco Systems Limited	Non-Executive & Non-Independent
Rajapalayam Mills Limited	Non-Executive & Non-Independent

#### Smt. Nalina Ramalakshmi

Smt. Nalina Ramalakshmi, has a Bachelor's Degree in B.SC., and Master Degree in M.S.C.S. She has knowledge and rich experience in Textile Industry and she has been on the board of The Ramaraju Surgical Cotton Mills Limited since 2005. She was appointed as Managing Director of the Company on 12<sup>th</sup> August, 2005. She is also holding the position of Managing Director in Shri Harini Media Limited.

Skill / Expertise / Cor	npetency Expert i	n Strategy	Management,	Business	Management	and
	General	Administra	tion.			

Other than M/s. The Ramaraju Surgical Cotton Mills Limited, Smt. Nalina Ramalakshmi does not hold Directorship in any other listed entity.



## Shri N.R.K. Ramkumar Raja

Shri N.R.K. Ramkumar Raja, is an Engineering Graduate. He has vast experience in Textiles and managing the affairs of the Company. He was in the Board of the Company from July, 2003 to May, 2014 and he has been appointed as Managing Director of the Company from 14<sup>th</sup> February, 2016.

Skill / Expertise / Competency	Expert in Strategy Management, Business Management, Project				
	Management, General Administration and Information				
	Technology.				

Other than M/s. The Ramaraju Surgical Cotton Mills Limited, Shri N.R.K. Ramkumar Raja does not hold Directorship in any other listed entity.

## Shri N.K. Shrikantan Raja

Shri N.K. Shrikantan Raja, has a Bachelor Degree in Commerce and he has been on the Board of The Ramaraju Surgical Cotton Mills Limited since 2002. He has vast knowledge and experience in Textile Industry and having more than 50 years of experience in doing business activity.

Skill / Expertise / Competency	Expert in Strategy Management, Business Management and
	General Administration.

Names of the listed entities other than M/s. The Ramaraju Surgical Cotton Mills Limited in which Shri N.K. Shrikantan Raja is a Director and his category of Directorship:

Name of the Company	Category of Directorship				
Ramco Industries Limited	Non-Executive & Non Independent				

### Dr. M. Karunakaran

Dr. M. Karunakaran, I.A.S., has qualified as M.A, M.Phil., Ph.D., and he is the Nominee Director of Handloom and Textiles, Government of Tamilnadu. He served various departments of Government of Tamilnadu. He served as District Collector of Coimbatore in the year 2012-2013 and Tirunelveli in the year 2013-2017. At present, he is the Director of Handloom and Textiles, Chennai from March 2019 onwards. He has been on the Board of The Ramaraju Surgical Cotton Mills Limited since August 2019.

Skill / Expertise / Competency	Expert in Textile Technology and Strategy Management.

Other than M/s. The Ramaraju Surgical Cotton Mills Limited, Dr.M.Karunakaran does not hold Directorship in any other listed entity.

#### Shri P.J. Alaga Raja

Shri P.J. Alaga Raja, has a Bachelor's Degree in Law. He has vast knowledge in Legal & Textile Industry and he has been on the board of The Ramaraju Surgical Cotton Mills Limited since 1986. He is the Managing Director of Petha Raju Farms Private Limited.



## ANNEXURE VI TO DIRECTORS' REPORT

Skill / Expertise / Competency	Expert in Legal and Business Management
--------------------------------	---

Other than M/s. The Ramaraju Surgical Cotton Mills Limited, Shri P.J. Alaga Raja does not hold Directorship in any other listed entity.

## Justice Shri P.P.S. Janarthana Raja

Justice Shri P.P.S. Janarthana Raja, has a graduate in Law from the Madras Law College and has more than 40 years of experience in Taxation matters. He was a Honorable Justice in the High Court of Madras from December, 2005 to January, 2013. He has been on the Board of The Ramaraju Surgical Cotton Mills Limited since 2014.

Skill / Expertise / Competency	Expert Legal Knowledge, Tax Planning and Management
--------------------------------	---

Names of the listed entities other than M/s. The Ramaraju Surgical Cotton Mills Limited in which Justice Shri P.P.S. Janarthana Raja is a Director and his category of Directorship:

Name of the Company	Category of Directorship
Ramco Systems Limited	Non-Executive & Independent
Rajapalayam Mills Limited	Non-Executive & Independent

#### Shri V. Santhanaraman

Shri V. Santhanaraman, holds a degree in Commerce and C.A.I.I.B. He has been on the Board of The Ramaraju Surgical Cotton Mills Limited since 2014. He has more than 40 Years of experience in Banking Sector. He had held the positions of General Manager in Indian Bank from 1998 to 2006 and Executive Director in Bank of Baroda from October, 2006 to August, 2009.

Skill / Expertise / Competency	Banking & Financial Management, Risk Management including
	Foreign Exchange Management.

Names of the listed entities other than M/s. The Ramaraju Surgical Cotton Mills Limited in which Justice Shri V. Santhanaraman is a Director and his category of Directorship:

Name of the Company	Category of Directorship			
Ramco Industries Limited	Non-Executive & Independent			
Rajapalayam Mills Limited	Non-Executive & Independent			



## Shri P.J. Ramkumar Rajha

Shri P.J. Ramkumar Rajha, has a Bachelor's Degree in Commerce. He has knowledge and rich experience in Textile Industry and he has been on the board of The Ramaraju Surgical Cotton Mills Limited since 2014. He is the Managing Director of Senthur Textiles Private Limited.

Skill / Expertise / Competency	Expert	in	Business	Management,	Tax	Planning	and
	Manage	mer	nt.				

Other than M/s. The Ramaraju Surgical Cotton Mills Limited, Shri P.J. Ramkumar Rajha does not hold Directorship in any other listed entity.

## Shri P.A.B. Raju\*

Shri P.A.B. Raju, has a Bachelor's Degree in Business Administration. He has rich experience in Business Management. He is an executive member of Rajapalayam Chamber of Commerce. He is an Ex-Director of Bhoopathi Raja Co-operative Credit Bank Limited. He was elected as District Governor of Lions International in the year 1991-92. He has been on the board of The Ramaraju Surgical Cotton Mills Limited since 2018.

Skill / Expertise / Competency	Expert in Business Management and General Administration.
--------------------------------	---

Other than M/s. The Ramaraju Surgical Cotton Mills Limited, Shri P.A.B. Raju does not hold Directorship in any other listed entity.

\* Demised on 19th May, 2021

## Shri P.A.S. Alaghar Raja

Shri P.A.S. Alaghar Raja, has a Diploma in Textile. He has vast experience in Textiles and managing the affairs of the Company.

Names of the listed entities other than M/s. The Ramaraju Surgical Cotton Mills Limited in which Shri P.A.S. Alaghar Raja is a Director and his category of Directorship.

Name of the Company	Category of Directorship
Rajapalayam Mills Limited	Non-Executive & Independent



## ANNEXURE VI TO DIRECTORS' REPORT

Details of attendance of each Director at the Board Meetings held during the year are as follows:

SI. No.	Name of the Director, Director Identification Number (DIN) & Directorship	24-06-2020	12-08-2020	09-11-2020	30-12-2020	04-02-2021	Attendance at last AGM held on 15-09-2020
1.	Shri P.R. Venketrama Raja Chairman DIN: 00331406, Directorship: P & NE	Yes	Yes	Yes	Yes	Yes	Yes
2.	Smt. Nalina Ramalakshmi Managing Director DIN: 01364161, Directorship: P & E	Yes	Yes	Yes	Yes	Yes	No
3.	Shri N.R.K. Ramkumar Raja Managing Director DIN: 01948373, Directorship: E	Yes	Yes	Yes	Yes	Yes	Yes
4.	Dr. M. Karunakaran  Nominee Director of Handloom &  Textiles, Government of Tamilnadu  DIN: 08524986, Directorship: NE	Yes	Yes	Yes	No	Yes	No
5.	Shri N.K. Shrikantan Raja DIN: 00350693, Directorship: NE	Yes	Yes	Yes	Yes	Yes	No
6.	Shri P.J. Alaga Raja DIN: 00446057, Directorship: NE & ID	Yes	Yes	Yes	Yes	Yes	No
7.	Justice Shri P.P.S. Janarthana Raja DIN: 06702871, Directorship: NE & ID	Yes	Yes	Yes	Yes	Yes	No
8.	Shri V. Santhanaraman DIN: 00212334, Directorship: NE & ID	Yes	Yes	Yes	Yes	Yes	Yes
9.	Shri P.J. Ramkumar Rajha DIN: 00487193, Directorship: NE & ID	Yes	Yes	Yes	Yes	Yes	No
10.	Shri P.A.B. Raju DIN: 08239261, Directorship: NE & ID	Yes	Yes	Yes	Yes	Yes	No

P - Promoter; E - Executive; NE - Non Executive; ID - Independent Director.



## Other Directorships

The number of other Boards or Board Committees in which the Director is a Member or Chairperson as on 31<sup>st</sup> March, 2021 is given below:

SI.	N (1 5)	Other	Committee	Positions **
No.	Name of the Director	Directorships *	Chairperson	Member
1.	Shri P R Venketrama Raja	8	4	1
2.	Smt. Nalina Ramalakshmi	3	_	-
3.	Shri N.R.K. Ramkumar Raja	2	_	1
4.	Shri N.K. Shrikantan Raja	6	3	1
5.	Dr. M. Karunakaran	_	_	_
6.	Shri P.J. Alaga Raja	_	_	_
7.	Justice Shri P.P.S. Janarthana Raja	3	1	3
8.	Shri V. Santhanaraman	2	_	2
9.	Shri P.J. Ramkumar Rajha	5	_	2
10.	Shri P.A.B. Raju	_	_	_

<sup>\*</sup> Public Limited Companies, other than The Ramaraju Surgical Cotton Mills Limited.

During the year, a separate meeting of the Independent Directors was held on 04<sup>th</sup> February, 2021 and all the Independent Directors were present at the meeting.

## Disclosure of relationships between Directors inter-se:

- a) Shri P.R. Venketrama Raja is a brother of Smt. Nalina Ramalakshmi.
- b) Smt. Nalina Ramalakshmi is a Spouse of Shri N.R.K. Ramkumar Raja.
- c) Shri N.R.K. Ramkumar Raja is a Brother of Shri N.K. Shrikantan Raja.

## Details of familiarization programme for Independent Directors

The details of the familiarization programme for Independent Directors are available at the Company's website, at the following link at <a href="http://www.ramarajusurgical.com/reports/">http://www.ramarajusurgical.com/reports/</a> Familiarisation%20Programme%20for%20Independent%20Director%202021.pdf.

The Board of Directors periodically review Compliance Reports pertaining to all Laws applicable to the Company. No non-compliance was reported during the year under review. The Board is also satisfied that plans are in place for orderly succession for appointment of Board of Directors and Senior Management. The Board of Directors is also satisfied itself that plans are in place for orderly succession for appointment of Board of Directors and Senior Management.

<sup>\*\*</sup> Audit Committee and Stakeholders' Relationship Committee of Public Limited Companies, other than The Ramaraju Surgical Cotton Mills Limited.

## ANNEXURE VI TO DIRECTORS' REPORT



A Code of Conduct has been laid out for all Members of the Board and Senior Management suitably incorporating the duties of Independent Directors as laid down in the Companies Act, 2013. The Code is available at the Company's website, at the following link at <a href="http://www.ramarajusurgical.com/reports/Code-of-Conduct-for-Board-Members-and-Senior-Management-Personnel.pdf">http://www.ramarajusurgical.com/reports/Code-of-Conduct-for-Board-Members-and-Senior-Management-Personnel.pdf</a>.

The minimum information to be placed before the Board of Directors at their meeting, as specified in Part A of Schedule II of SEBI (LODR) Regulations, 2015 have been adequately complied with.

#### 3. Audit Committee

The terms of reference of the Audit Committee include:

- To review the reports of Internal Audit Department;
- ii) To review the Auditors' Report on the financial statements;
- iii) To review and approve the Related Party Transactions;
- iv) To review the Annual Cost Audit Report of the Cost Auditor;
- v) To review the Annual Secretarial Audit Report of the Secretarial Auditor;
- vi) To review the strength and weakness of the internal controls and to provide recommendations relating thereto;
- vii) To generally assist the Board to discharge their functions more effectively.
- viii) To review the financial statements and any investments made by the Company.

In addition, the Audit Committee would discharge the roles and responsibilities as prescribed by SEBI (Listing Obligations and Disclosure Requirements) Regulations, 2015 and Companies Act, 2013.

The composition of the Audit Committee and the details of attendance of its Members are as follows:

SI. No.	Name of the Director	24-06-2020	12-08-2020	09-11-2020	30-12-2020	04-02-2021
1.	1. Justice Shri P.P.S. Janarthana Raja, Chairman of the Committee		Yes	Yes	Yes	Yes
2	Shri N.K. Shrikantan Raja	Yes	Yes	Yes	Yes	Yes
3.	Shri P.J. Alaga Raja	Yes	Yes	Yes	Yes	Yes
4.	Shri P.J. Ramkumar Rajha	Yes	Yes	Yes	Yes	Yes
5	Shri V. Santhanaraman *	NA	NA	Yes	Yes	Yes

<sup>\*</sup> Appointed with effect from 04th November, 2020

The Statutory Auditor and Chief Financial Officer and Head of Internal Audit and Internal Auditors are invitees to the Audit Committee Meetings. The Company Secretary is the Secretary



to the Committee. The representatives of the Cost Auditor and Secretarial Auditor are invited to attend the meeting of the Audit Committee when their reports are tabled for discussion.

3/4<sup>th</sup> of the members of the Audit Committee are Independent Directors as against the minimum requirements of 2/3<sup>rd</sup> as stipulated in Regulation 18(1)(b) of LODR.

#### 4. Nomination and Remuneration Committee

The Nomination and Remuneration Committee discharges the functions as envisaged for it by the Companies Act, 2013, SEBI (LODR) Regulations, 2015 and functions as mandated by the Board of Directors from time to time. The Nomination and Remuneration Policy is to ensure that the level and composition of remuneration is reasonable, the relationship of remuneration to performance is clear and appropriate to the long term goals of the Company.

The complete details about the terms of reference for Nomination and Remuneration Committee and Nomination and Remuneration Policy are available at Company's website <a href="http://www.ramarajusurgical.com/reports/Nomination-and-Remuneration-Policy.pdf">http://www.ramarajusurgical.com/reports/Nomination-and-Remuneration-Policy.pdf</a>.

The composition of the Nomination and Remuneration Committee and the details of attendance of its Members are as follows:

SI. No.	Name of the Director	23-06-2020	30-12-2020
1.	Shri P.J. Alaga Raja,		
	Chairman of the Committee	Yes	Yes
2.	Shri N.K. Shrikantan Raja	Yes	Yes
3.	Shri P.J. Ramkumar Rajha	Yes	Yes

The Nomination and Remuneration Committee has laid down evaluation criteria for performance evaluation of Independent Directors, which will be based on attendance, independence, expertise and contribution brought in by the Independent Director at the Board and Committee Meetings, which shall be taken into account at the time of re-appointment of Independent Director.

## 5. Sale Committee - Silvassa Division

The composition of Sale Committee - Silvassa Division and the details of attendance of its members are as follows:

SI. No.	Name of the Director	24-06-2020	12-08-2020
1.	Shri N.K. Shrikantan Raja	Yes	Yes
2.	Shri N.R.K. Ramkumar Raja	Yes	Yes
3.	Shri P.J. Ramkumar Rajha	Yes	Yes

The scope of the Committee comprise of overseeing and approving the entire process of Sale of Silvassa Division of the Company. The Committee was dissolved w.e.f. 12-08-2020 as the purpose of the committee was met.



#### 6. Remuneration to Directors

The Directors were paid Sitting Fee of ₹ 15,000/- per Meeting for attending the Board and ₹ 5,000/- per Meeting for Committees thereof.

There are no pecuniary relationships or transaction of the Non-Executive Directors vis-à-vis the Company, other than those reported in related party transactions under Note no. 44.

The appointment and remuneration to Managing Directors are governed by the Special Resolution passed by the Shareholders at the Annual General Meeting held on 10<sup>th</sup> August, 2018 and 14<sup>th</sup> August, 2019 and the remuneration is equivalent to 10% of the Net Profits of the Company i.e. 5% per Managing Director and in case of no profits or inadequate profits, as per Section II, Part II of Schedule V of the Companies Act, 2013.

The Details of remuneration paid for the financial year 2020-21 are as follows:

	Amount (₹	Amount (₹ in Lakhs)		
Name of the Director	Sitting Fees	Remuneration	Shares held	
Shri P R Venketrama Raja	0.85	_	5,400	
Smt. Nalina Ramalakshmi	0.80	128.29*	14,91,860	
Shri N.R.K. Ramkumar Raja	0.80	126.13*	1,74,260	
Dr. M. Karunakaran	0.60	_	_	
Shri N.K. Shrikantan Raja	1.20	_	11,920	
Shri P.J. Alaga Raja	1.15	_	11,760	
Justice Shri P.P.S. Janarthana Raja	1.05	_	_	
Shri V. Santhanaraman	0.95	_	_	
Shri P.J. Ramkumar Rajha	1.25	_	8,040	
Shri P.A.B. Raju	0.80	_	_	

\* The remuneration paid to Managing Director consists of the following: (₹ in Lakhs)

Particulars	Smt. Nalina Ramalakshmi	Shri N.R.K. Ramkumar Raja
Gross Salary	120.00	120.00
Contribution to Provident Fund	5.99	3.83
Contribution to Superannuation Trust Fund	1.50	1.50
Total	127.49	125.33



# 7. Stakeholders Relationship Committee

The composition of Stakeholders Relationship Committee and the details of attendance of its members are as follows:

SI. No.	Name of the Director	24-06-2020
1.	Shri P.R. Venketrama Raja	Yes
2.	Shri N.K. Shrikantan Raja	Yes
3.	Shri N.R.K. Ramkumar Raja Yes	
4.	Shri P.J. Ramkumar Rajha Yes	

Name of Non-executive Director heading the Committee	Shri P.R. Venketrama Raja
Name and Designation of Compliance Officer	Shri Walter Vasanth P J Company Secretary
No. of complaints received during the year	NIL
No. of complaints not solved to the Satisfaction of shareholders	NIL
No. of pending complaints	NIL

## 8. General Meetings

i. Location and time, where last three AGMs / EGM held:

Year ended	Date of AGM / EGM	Time	Venue
EGM	25-01-2021	10.00 A.M	The Ramaraju Surgical Cotton Mills Limited Premises, 119, P.A.C. Ramasamy Raja Salai, Rajapalayam - 626 117.
31-03-2020	15-09-2020	9.30 A.M	Held through VC
31-03-2019	14-08-2019	9.30 A.M	P.A.C. Ramasamy Raja Centenary Community Hall, Sudarsan Gardens, P.A.C. Ramasamy Raja Salai, Rajapalayam - 626 108.







ii. Details of Special Resolutions passed in the previous three Annual General Meetings / Extra-ordinary General Meeting.

Date of AGM	Subject Matter of the Special Resolution		
15-09-2020	Appointment of Shri P.J.Alaga Raja, Independent Director of the Company who has attained 75 years of age for continuing his Directorship from 20 <sup>th</sup> October, 2020 to 31 <sup>st</sup> March, 2024 .		
14-08-2019	Appointment of Shri P.A.B. Raju as Director of the Company under Independent Director Category for a period of 5 consecutive years with effect from 29 <sup>th</sup> September, 2018.		
10-08-2018	Reappointment of Shri N.R.K. Ramkumar Raja as Managing Director for a period of three years with effect from 14 <sup>th</sup> February, 2019.		
	Reappointment of Independent Directors for further period of 5 years as below.		
	1. Shri P.J. Alaga Raja (01-04-2019 to 31-03-2024)		
	2. Justice Shri P.P.S. Janarthana Raja (25-05-2019 to 24-05-2024)		
	3. Shri V. Santhanaraman (25-05-2019 to 24-05-2024)		
	4. Shri P.J. Ramkumar Rajha (25-05-2019 to 24-05-2024)		

- iii. No Special Resolution on matters requiring postal ballot was passed during the year under review.
- iv. No Special Resolution is proposed to be passed through Postal Ballot.

### 9. Means of Communication

The Unaudited Quarterly and Half yearly financial results and Audited Annual Results are published in English in Business Line (All editions) and in Tamil in Dinamani (Madurai edition). The results were also displayed on the Company's website at **www.ramarajusurgical.com**.

All the financial results are provided to Stock Exchange and the same is also diseminated in the Company's website.

#### 10. General Shareholder Information

i.	Annual General Meeting	On 25 <sup>th</sup> August, 2021 at 9.30 AM at through Video Conference / Other Audio Visual means.
ii.	Financial Year	1st April, 2020 to 31st March, 2021
iii.	Dividend Payment Date	25 <sup>th</sup> August, 2021 onwards.



# ANNEXURE VI TO DIRECTORS' REPORT

iv.	Name and address of Stock exchange at which the Company's Shares are listed	The Company's shares are listed in M/s. Metropolitan Stock Exchange of India Limited, 4 <sup>th</sup> Floor, Vibgyor Tower, Plot No. C-62, G Block, Opp. Trident Hotel, Bandra Kurla Complex, Bandra East, Mumbai - 400 098. The Company has paid the listing fee to the Stock Exchange for the financial year 2020-21.
V.	Stock Code / Symbol - Metropolitan Stock Exchange of India Limited	RAMARAJU
vi.	Whether the securities are suspended from trading	No
vii.	Registrar and Transfer Agents	Being carried out in-house by the Secretarial Department of the Company.
		M/s. Cameo Corporate Services Limited, Subramanian Building, No. 1 Club House Road, Chennai - 600 002 was appointed as Registrar and Transfer Agent since 05 <sup>th</sup> April, 2021. The same has been informed to the Stock Exchange and updated in the website of the Company.
viii.	Share Transfer System	For shares held in electronic mode, transfers are effected under the depository system of NSDL and CDSL. For shares held in physical mode, the transfers have been effected inhouse till 31-03-2019. Vide Press Release No: 51/2018 dated 03-12-2018 of SEBI, only transmission or transposition of securities are eligible for processing in physical form with effect from 01-04-2019.
ix.	Distribution of Shareholding	Enclosed as Annexure - A.
x.	Dematerialisation of Shares	As on 31 <sup>st</sup> March, 2021, 91.98% of the shares are in Demat.
xi.	Outstanding GDRs / ADRs / Warrants or any Convertible instruments, date and likely impact on equity	NIL



xii.	Commodity Price Risk or Foreign	With respect to Buyers' Credit in foreign		
	Exchange Risk and Hedging Activities	currencies, forward contracts are booked		
		taking in to account, the cost of hedging and		
		the foreign currency receivables. The		
		currency rate movements are monitored		
		closely for taking covers with respect to un		
		hedged portions, if any.		

#### xiii. Plant Locations

## **Surgical Division:**

## The Ramaraju Surgical Cotton Mills Limited

a. Rajapalayam

P.O.Box: 2, 119, 120, P.A.C. Ramasamy Raja Salai, Rajapalayam - 626 117, Tamil Nadu.

b. Perumalpatti

2/318 to 2/321, Sankaran Kovil Road, Perumalpatti Village, Tirunelveli - 627 753, Tamil Nadu.

## **Spinning Division:**

### **Sudarsanam Spinning Mills**

- a. 118, P.A.C. Ramasamy Raja Salai, Rajapalayam 626 117, Tamil Nadu.
- b. 898, 899, Subramaniapuram, Vanniampatti Road, Pillayarkulam Village, Srivilliputtur Taluk 626 137, Tamil Nadu.
- c. Survey No. 52, 53, Thirumalagiri Village, Jaggaiahpet Mandal, Krishna Dist. 521 178, Andhra Pradesh.

## Weaving Division:

#### **Sudarsanam Fabrics**

2/318-2/321, Sankaran Kovil Road, Perumalpatti Village, Sankaran Kovil Taluk, Tirunelveli - 627 753, Tamil Nadu.

#### Wind Farm Division:

Rajampatti, Dhanakkarkulam, Uthumalai, Kolumakondan, Aralvaimozhi in Tamil Nadu.

## xiv. Name, designation & address of the Compliance Officer:

Walter Vasanth P J

Company Secretary & Compliance Officer,

The Ramaraju Surgical Cotton Mills Limited,

P.O. Box. 2, P.A.C. Ramasamy Raja Salai,

Rajapalayam - 626 117, Tamil Nadu.

Phone: 04563-235904

E-mail: rscm@ramcotex.com



## Address of the Registrar and Transfer Agent

Cameo Corporate Services Limited,

"Subramanian Building",

1, Club House Road, Anna Salai, Chennai - 600 002.

Phone: +91 44 40020741 Fax: +91 44 2846 0129

Email: investor@cameoindia.com

## Stock Exchange

Metropolitan Stock Exchange of India Limited, 205(A), 2<sup>nd</sup> Floor, Piramal Agastya Corporate Park, Kamani Junction, LBS Road, Kurla (West),

Mumbai - 400 070.

### xv. Credit Rating

CRISIL, the Company's credit rating agency vide their letter dated 23<sup>rd</sup> April, 2021 have upgraded the credit rating against borrowing programmes as follows.

Facilities	Amount (₹ in Crores)	Rating
Cash Credits / Cash Term Loan / Proposed Long Term Bank Loan Facility / Corporate Loans	286.21	A- / Stable
Bank Guarantee	1.00	A2+

#### 11. Other Disclosures

- i. There are no materially significant related party transactions made by the Company that may have potential conflict with the interests of the Company at large.
- ii. There are no instances of non-compliance by the Company, and no penalties or strictures were imposed on the company by Stock Exchange or SEBI or any Statutory Authority, on any matter related to capital markets, during the last three years.
- iii. The Company has a Whistle Blower Policy, available at the Company's website and it is affirmed that no personnel has been denied access to the Audit Committee. The policy is available at the following web link: <a href="http://www.ramarajusurgical.com/reports/whistle-blower-policy.pdf">http://www.ramarajusurgical.com/reports/whistle-blower-policy.pdf</a>.
- iv. The Company has complied with the Mandatory requirements of Corporate Governance stipulated under SEBI (LODR) Regulations, 2015. The status of adoption of the Non-Mandatory requirements are given below:
  - a. The Company's financial statements are unmodified audit opinion for the year 2020-21.
- v. The Material Subsidiary Policy is disclosed in the Company's website and its weblink is http://www.ramarajusurgical.com/reports/Policy%20on%20Material%20Subsidiaries.pdf.



- vi. The Related Party Transaction Policy is disclosed in the Company's website and its web link is http://www.ramarajusurgical.com/reports/Related%20Party%20Transaction%20Policy.pdf.
- vii. The Company has not undertaken any transaction in commodity price risks and commodity hedging.
- viii. The Company has not raised any funds through Preferential Allotment or Qualified Institutional Placement.
- ix. Mr. M.R.L. Narasimha, Practising Company Secretary, have certified that none of the Directors of the Company have been debarred or disqualified from being appointed or continuing of Directors of Companies by the Board / Ministry of Corporate Affairs or any such statutory authority.
- x. There has not been an occasion, where the Board had not accepted any recommendation of any Committee of the Board.
- xi. Total Fee paid to Statutory Auditors
  - The total fees for all the services paid by the Company on a consolidated basis to the Statutory Auditor are ₹ 5.35 lakhs.
  - No other entity in the network firm or network entity of which the Statutory Auditor is a part has been hired for any services by our subsidiary. The Subsidiary Companies have separate Statutory Auditors not connected with the Company's Statutory Auditor.
- xii. Disclosure in relation to Sexual Harassment of Women at Workplace (Prevention, Prohibition and Redressal) Act, 2013.
  - Pursuant to Rule 8(5)(x) of Companies (Accounts) Rules, 2014, the Company has complied with the provisions relating to the constitution of Internal Complaints Committee under Sexual Harassment of Women at Workplace (Prevention, Prohibition and Redressal) Act, 2013
  - a) Number of Complaints filed during the financial year Nil
  - b) Number of Complaints disposed of during the financial year Nil
  - c) Number of Complaints pending as on end of the financial year Nil
- 12. The Company has complied with the requirements of Corporate Governance Report of sub-paras (2) to (10) of Schedule V of SEBI (LODR) Regulations, 2015.
- 13. The extent to which the discretionary requirements specified in Part E of Schedule II have been adopted, is given against Clause 11(iv) above.
- **14.** The Company has complied with the corporate governance requirements specified in regulation 17 to 27 of LODR.
- 15. The Company has no material subsidiary.
- **16.** The Minutes of the Meeting of the Board of Directors of the unlisted subsidiary are being placed before the Board of Directors of the Company.
- **17.** The Management of the unlisted subsidiary periodically bring to the notice of the Board, a statement on significant transactions and arrangements entered into by them.

# THE RAMARAJU SURGICAL COTTON MILLS LIMITED

## ANNEXURE VI TO DIRECTORS' REPORT

- **18.** Senior Management Personnel discloses to the Board of Directors all material, financial and commercial transactions where they have personal interest that may have a potential conflict with the Company's interest, if any.
- **19.** The Company submits quarterly compliance report on Corporate Governance to the Stock Exchange, in the prescribed format within 15 days from the close of the quarter or within such time limit as extended by Securities and Exchange Board of India.
- **20.** As required under Regulation 46(2) of SEBI (LODR) Regulations, 2015 the following information have been duly disseminated in the Company's website:
  - Terms and conditions of appointment of Independent Directors
  - Composition of various committees of Board of Directors
  - Code of Conduct of Board of Directors and Senior Management Personnel
  - Details of establishment of Vigil Mechanism/Whistle Blower Policy
  - Criteria of making payments to Non-Executive Directors
  - Policy on dealing with Related Party Transactions
  - Details of Familiarization Programmes imparted to Independent Directors
- **21.** The various disclosures made in the Directors' Report, may be considered as disclosures made under this report.
- 22. The Company also have the following Committees of the Board of Directors:

  The Composition of the Corporate Social Responsibility Committee and the details of the attendance of its members are as follows:

SI. No.	Name of the Director	24-06-2020
1.	Shri P.R. Venketrama Raja, Chairman	Yes
2.	Smt. Nalina Ramalakshmi, Member	Yes
3.	Shri N.K. Shrikantan Raja, Member	Yes
4.	Shri P.J. Ramkumar Rajha, Member	Yes

- **23.** Declaration signed by the Managing Director of the Company as per Schedule V (D) of SEBI (LODR) Regulations, 2015 on compliance with the Code of Conduct is Annexed.
- **24.** Compliance Certificate as per Regulations 17(8) read with Part B of Schedule II of SEBI (LODR) Regulations, 2015 provided by Managing Director and Chief Financial Officer is Annexed.

By Order of the Board, For **The Ramaraju Surgical Cotton Mills Limited**,

Rajapalayam 04<sup>th</sup> June, 2021 P.R. Venketrama Raja Chairman



#### **CEO / CFO CERTIFICATION**

#### **DECLARATION**

I Nalina Ramalakshmi, Managing Director of the Company hereby declare that as provided under Schedule V (D) of the SEBI (LODR) Regulations, 2015, the Members of the Board of Directors and Senior Management Personnel have affirmed compliance with the Company's Code of Conduct for the year ended 31<sup>st</sup> March, 2021.

For The Ramaraju Surgical Cotton Mills Limited,

Rajapalayam 04<sup>th</sup> June. 2021 Smt. Nalina Ramalakshmi Managing Director

To

The Board of Directors, The Ramaraju Surgical Cotton Mills Limited, Rajapalayam - 626 117.

## Certificate under Regulation 17(8) of SEBI (LODR) Regulations, 2015

We Nalina Ramalakshmi, Managing Director and Narayan Vijay Gopal, Chief Financial Officer of The Ramaraju Surgical Cotton Mills Limited, Rajapalayam hereby confirm that;

- A. We have reviewed the financial statements and cash flow statement for the year 2020-21 and that to the best of our knowledge and belief:
  - 1. these statements do not contain any materially untrue statement or omit any material fact or contain statements that might be misleading;
  - 2. these statements together present a true and fair view of the company's affairs and are in compliance with existing accounting standards, applicable laws and regulations.
- B. There are, to the best of our knowledge and belief, no transactions entered into by the company during the year which are fraudulent, illegal or violative of the company's code of conduct.
- C. We accept responsibility for establishing and maintaining internal controls for financial reporting that we have and evaluated the effectiveness of internal control systems of the company pertaining to financial reporting and we have disclosed to the auditors and the Audit Committee, deficiencies in the design or operation of such internal controls, if any, of which we are aware and the steps we have taken or propose to take to rectify these deficiencies.
- D. We have indicated to the auditors and the Audit committee that -
  - 1. there are no significant changes in internal control over financial reporting during the year:
  - 2. there are no significant changes in accounting policies during the year
  - 3. there are no instances of significant fraud of which we have become aware.

Shri N. Vijay Gopal Chief Financial Officer Rajapalayam 04<sup>th</sup> June, 2021 **Smt. Nalina Ramalakshmi** Managing Director



# Annexure - A Pattern of Shareholding as on 31<sup>st</sup> March, 2021

Description		Total Shareholders	%	Total Shares	%
A.	PROMOTERS HOLDING				
1.	Promoter & Promoter Group	10	0.76	17,00,280	43.08
	Sub-total (A)	10	0.76	17,00,280	43.08
B.	NON - PROMOTERS HOLDING				
1.	Banks, FI'S INS. Cos, Govt. Institutions	3	0.23	86,760	2.20
2.	NRIs / OCBs & Non-Domestic Companies	5	0.38	2,420	0.06
3.	Private Corporate Bodies	20	1.51	30,644	0.78
4.	IEPF	1	0.07	42,668	1.08
5.	Residents	1,282	97.05	20,83,788	52.80
	Sub-total (B)	1,311	99.24	22,46,280	56.92
	Total (A) + (B)	1,321	100.00	39,46,560	100.00

## Distribution of Shareholding as on 31st March, 2021

No. of Shares held	Total Shareholders	%	Total Shares	%
Upto - 500	827	62.60	1,56,659	3.96
501-1000	199	15.06	1,55,836	3.95
1001-2000	119	9.01	1,89,768	4.81
2001-3000	50	3.79	1,25,909	3.19
3001-4000	28	2.12	1,02,595	2.60
4001-5000	14	1.06	65,540	1.66
5001-10000	33	2.50	2,39,365	6.07
10001 & above	51	3.86	29,10,888	73.96
Total	1,321	100.00	39,46,560	100.00

## Category of Shareholding as on 31st March, 2021

Category	Total Shareholders	%	Total Shares	%
Dematerialized Form:				
NSDL	643	48.67	30,71,103	77.82
CDSL	280	21.20	5,60,841	14.21
Physical Form	398	30.13	3,14,616	7.97
Total	1,321	100.00	39,46,560	100.00

#### ANNEXURE VII TO DIRECTORS' REPORT



## Certificate regarding Compliance of Conditions of Corporate Governance

[Pursuant to paragraph E of Schedule V of Securities and Exchange Board of India (Listing Obligations and Disclosure Requirements) Regulations, 2015]

To

The Members of
The Ramaraju Surgical Cotton Mills Limited,
[CIN: L17111TN1939PLC002302]
P.A.C. Ramasamy Raja Salai,
Rajapalayam - 626 117.

We have examined the compliance of the conditions of Corporate Governance by The Ramaraju Surgical Cotton Mills Limited ("the Company") during the financial year ended 31<sup>st</sup> March, 2021 as stipulated under Regulation numbers 17 to 27, 46(2)(b) to (i), Schedule II and Schedule V (paragraphs C,D and E) of the Securities and Exchange Board of India (Listing Obligations and Disclosure Requirements) Regulations, 2015.

The Company is required to comply with the said conditions of Corporate Governance on account of Listing Agreement entered into by the Company with Metropolitan Stock Exchange of India Limited

The Company's management is responsible for compliance with the conditions of Corporate Governance. We have broadly reviewed the procedures adopted by the Company for ensuring compliance with the conditions of Corporate Governance and implementation thereof. Our review was neither an audit nor an expression of opinion on the financial statement of the Company.

We hereby certify that, in our opinion and to the best of our information and based on the records furnished for our verification and the explanations given to us by the Company, its officers and agents, the Company has, during the year ended 31<sup>st</sup> March, 2021, complied with the applicable conditions of Corporate Governance.

We further to state that our opinion regarding such compliance is neither an assurance as to the future viability of the Company nor of the efficiency or effectiveness with which the management has conducted the affairs of the Company during the said financial year.

For **N.A. Jayaraman & Co.**, Chartered Accountants Firm Registration No. 001310S

R. PALANIAPPAN

000Partner
Membership No. 205112
UDIN: 21205112AAAAHR1740

Chennai 04<sup>th</sup> June. 2021



Disclosures relating to remuneration under Section 197 (12) of the Companies Act, 2013 read with Rule 5(1), (2) and (3) of Companies (Appointment and Remuneration of Managerial Personnel) Rules, 2014.

i. & ii. The ratio of the remuneration of each director to the median remuneration of the employees of the Company and the percentage increase in remuneration of each Director, Managing Director, Chief Financial Officer and Company Secretary in the Financial Year 2020-21.

Name of the Director / KMP and Designation	Remuneration of Director / KMP for financial year 2020-21 (₹ in lakhs)	% Increase / Decrease in remuneration in the financial year 2020-21	Ratio of remuneration of each Director / to median remuneration of employees
Shri P.R. Venketrama Raja Chairman	0.85	55	1
Smt. Nalina Ramalakshmi Managing Director	129.09	(5)	115
Shri N.R.K. Ramkumar Raja Managing Director	126.93	80	113
Dr. M. Karunakaran Nominee Director	0.60	100	1
Shri N.K. Shrikantan Raja Non-Executive Director	1.20	9	1
Shri P.J. Alaga Raja Independent Director	1.15	21	1
Justice Shri P.P.S. Janarthana Raja Independent Director	1.05	24	1
Shri V. Santhanaraman Independent Director	0.95	46	1
Shri P.J. Ramkumar Rajha Independent Director	1.25	14	1
Shri P.A.B. Raju Independent Director	0.80	23	1
Shri N. Vijay Gopal Chief Financial Officer	52.88	405	47
Shri Walter Vasanth P J Company Secretary	2.46	_	2
Shri A. Emarajan Ex Company Secretary	7.29	(14)	7

iii. The median remuneration of the employees during the financial year was ₹ 1,12,075 and the percentage decrease in the median remuneration was 3%.

iv. There were 1,795 Permanent employees on the rolls of the Company, as on 31st March, 2021.

v. Average percentage of increase in the salaries of the employees other than the managerial personnel in the financial year i.e. 2020-21 was 4% whereas the increase in the managerial remuneration for the same financial year was 5%.

vi. It is hereby affirmed that the remuneration paid is as per the remuneration policy for Directors, Key Managerial Personnel and other employees.



Disclosure Relating to Remuneration Under Section 197 (12) of the Companies Act, 2013 Read with Rule 5(2) And (3) of the Companies (Appointment And Remuneration of Managerial Personnel) Rules, 2014.

Particulars of Top 10 Employees in term of remuneration drawn and Particulars of Employees employed throughout the financial year 2020-21 and was in receipt of remuneration in the aggregate of not less than ₹ 102 Lakhs.

SI. No.	Name	Age (Years)	Designation	Remuneration Paid / Payable ₹ in lakhs	Qualification and experience (Years)	Date of Commencement of employment	Last Employment
1.	Smt. Nalina Ramalakshmi	58	Managing Director	129.09	B.Sc., M.S.C.S., (18 Years)	12-08-2005	-
2.	Shri N.R.K. Ramkumar Raja	63	Managing Director	126.93	B.Tech., M.E., (28 Years)	14-02-2016	-
3.	Shri N. Vijay Gopal	53	Chief Financial Officer	52.88	B.Com., FCA., (30 Years)	12-02-2020	Sterling Tools Limited
4.	Shri S. Shunmugavel	60	Ex. Sr. General Manager (Works)	34.54	B.Tech (37 Years)	17-10-1983	-
5.	Shri S. Ashok	46	General Manager (Marketing)	22.78	M.Sc., M.B.A. (18 Years)	14.11.2018	Loyal Textile Mills Limited
6.	Shri V. Santhosh	48	General Manager (Operation)	18.64	D.T.T. (29 Years)	03-02-2016	Premier Fine Linens Private Limited
7.	Shri K. Martin Luther	48	AGM-Cotton	14.61	B.Com., (28 Years)	07.05.2019	Thiagarajar Mills Private Limited
8.	Shri Bhavanasi Srinivasa Rao	52	General Manager (Works)	13.49	D.T.T (31 Years)	11.02.2008	Super Spinning Mills Limited
9.	Shri V.V. Subburaman	57	General Manager (Works)	13.26	D.T.T (35 Years)	12-12-2016	Barani Cotspin
10.	Shri S. Manikandan	39	Asst. General Manager (PPC)	12.94	D.Tech, MBA (19 Years)	18-06-2018	VTM Limited

Note: 1. All appointments are contractual.

- 2. Remuneration includes Salary, Company's contribution to Provident Fund and Superannuation Fund, but does not include Provision for Gratuity and Leave Encashment.
- 3. None of the employees mentioned above is related to any Director of the Company except Smt. Nalina Ramalakshmi, Managing Director who is related to Shri P.R. Venketrama Raja, Chairman and Shri N.R.K. Ramkumar Raja, Managing Director Shri N.R.K. Ramkumar Raja who is related to Shri N.K. Shrikantan Raja, Director.

By Order of the Board, For **The Ramaraju Surgical Cotton Mills Limited**,

Rajapalayam 04<sup>th</sup> June, 2021 P.R. Venketrama Raja Chairman





#### INDEPENDENT AUDITORS' REPORT

To the Members of M/s. The Ramaraju Surgical Cotton Mills Limited

## Report on the Audit of the Separate Financial Statements

#### **Opinion**

We have audited the Separate Financial Statements of THE RAMARAJU SURGICAL COTTON MILLS LIMITED ("the Company"), which comprise the Balance Sheet as at 31st March, 2021, Statement of Profit and Loss, Statement of Changes in Equity and the Statement of Cash Flows for the year ended on that date, and notes to the Separate Financial Statements, including a summary of significant accounting policies and other explanatory information (herein after referred to as "the Separate Financial Statements")

In our opinion and to the best of our information and according to the explanations given to us, the aforesaid Separate Financial Statements give the information required by the Companies Act, 2013 ('the Act") in the manner so required and give a true and fair view in conformity with the accounting principles generally accepted in India, of the state of affairs of the Company as at 31<sup>st</sup> March, 2021, and the profit and total comprehensive income, changes in equity and its cash flows for the year ended on that date.

## **Basis for Opinion**

We conducted our audit in accordance with the Standards on Auditing (SAs) specified under Section 143(10) of the Companies Act, 2013. Our responsibilities under those Standards are further described in the *Auditor's Responsibilities for the Audit of the Separate Financial Statements* section of our report. We are independent of the Company in accordance with the *Code of Ethics* issued by the Institute of Chartered Accountants of India together with the ethical requirements that are relevant to our audit of the Separate Financial Statements under the provisions of the Companies Act, 2013 and the Rules there under, and we have fulfilled our other ethical responsibilities in accordance with these requirements and the Code of Ethics. We believe that the audit evidence we have obtained is sufficient and appropriate to provide a basis for our opinion.

#### **Emphasis of Matter**

We draw attention to Note No. 48 to the Separate Financial Statements, which describes the uncertainties and the impact of the CoVID-19 pandemic on the Company's operations and results as assessed by the management. The Management has assessed that there is no material impact on the Financial Statements due to lockdown and related restrictions imposed towards controlling the CoVID-19 pandemic. Our opinion is not modified in respect of this matter.



## **Key Audit Matters**

Key audit matters are those matters that, in our professional judgment, were of most significance in our audit of the Separate Financial Statements of the current period. These matters were addressed in the context of our audit of the Separate Financial Statements as a whole, and in forming our opinion thereon, and we do not provide a separate opinion on these matters. We have determined the matters described below to be the key audit matters to be communicated in our report.

S.No.	Key Audit Matter	Auditor's Response		
1.	Adoption of Ind AS 116 Leases	Principal Audit Procedures		
	The Company has adopted Ind AS 116 with effect from 1 <sup>st</sup> April 2019 using Modified Retrospective Approach. The application and transition to this new accounting standard is complex and involves significant judgment and estimates made by the management which includes measuring of liability for all leases.  The Company has adopted the Modified Retrospective Approach method for transition to Ind AS 116, consequently comparative figures for the previous years have not been restated and continue to report under Ind AS 17.  (Refer to Note No. 4.G (i) & (ii) to the Separate Financial Statements)	Our Audit procedures involved review of the Company's Ind AS 116 implementation process, and key judgments made it management evaluation of lease agreement / arrangements on sample basis are comparison of the same with management evaluation and assessment. We also evaluated the computation of lease liabilities and the discount rates adopted.  Our tests on sample basis focused or reviewing the key terms and conditions of the lease agreements and obtaining evidence from the estimated useful live of right of use assets.		
2.	Recognition and measurement of deferred taxes  The recognition and measurement of deferred tax items requires determination of differences between the recognition and the measurement of assets, liabilities, income and expenses in accordance with the Income Tax Act and other applicable tax laws including application of ICDS and financial reporting in accordance with Ind AS.  Assessment of Deferred Tax Assets is done by the management at the close of each financial year taking into account forecasts of future taxable results.	Principal Audit Procedures  The key matter was addressed by performing audit procedures which involved assessment of underlying process and evaluation of internal financial controls with respect to measurement of deferred tax and re-performance of calculations and assessment of the items leading to recognition of deferred tax in light of prevailing tax laws and applicable financial reporting standards.  Furthermore we assessed the adequacy and appropriateness of the disclosures in the Separate Financial Statements.		



S.No.	Key Audit Matter	Auditor's Response
	We have considered the assessment of deferred tax liabilities and assets as a key matter due to the importance of management's estimation and judgment and the materiality of amounts.  (Refer to Note No. 4 D (iv), (v), (vi) & (vii) and Note No. 5(iv) to the Separate Financial Statements)	
3.	Evaluation of uncertain Tax Position / Other contingent liabilities  The Company has material uncertain tax position in respect of possible or actual taxation disputes, litigations and claims. The provisions are estimated using a significant degree of management judgment in interpreting the various relevant rules, regulations and practices and in considering precedents in various legal forums.  (Refer to Note No. 4 O (iv) and 5 (vi) to the Separate Financial Statements)	Principal Audit Procedures  The Audit addressed this Key Audit Matter by assessing the adequacy of tax Provisions by reviewing the management's underlying assumptions in estimating the tax provisions and the possible outcome of the disputes.  We reviewed the significant litigations and claims and discussed with the Company's legal counsel, external advisors about their views regarding the likely outcome and magnitude of and exposure to relevant litigation and claims.  Furthermore, we assessed the adequacy and appropriateness of the disclosures in the Separate Financial Statements.
4.	Existence and impairment of Trade Receivables  Trade Receivables are significant to the Company's Financial Statements. The Collectability of trade receivables is a key element of the Company's working capital management, which is managed on an ongoing basis by its management. Due to the nature of the Business and the requirements of customers, various contract terms are in place, there is a risk that the carrying values may not reflective of their recoverable amounts as at the reporting date,	Principal Audit Procedures:  We performed audit procedures on the assessment of trade receivables, which included substantive testing of revenue transactions, obtaining trade receivable external confirmations and testing the subsequent payments received. Assessing the impact of impairment on trade receivables requires judgement and we evaluated management's assumptions in determining the provision for impairment of trade receivables, by analyzing the ageing of receivables, assessing significant overdue

## **AUDITORS' REPORT TO SHAREHOLDERS**

S.No.	Key Audit Matter	Auditor's Response
	which would require an impairment provision. Where there are indicators of impairment, the Company undertakes assessment of the recoverability of the amounts. Given the magnitude and inherent uncertainty involved in the judgement, involved in estimating impairment assessment of trade receivables, we have identified this as a key audit matter.  (Refer to Note No. 4 T (vii) & 4 V (vi) (b) and 5 (vii) to the Separate Financial Statements)	individual trade receivables and specific local risks, combined with the legal documentations, where applicable.  We tested the timing of revenue and trade receivables recognition based on the terms agreed with the customers. We also reviewed, on a sample basis, terms of the contract with the customers, invoices raised, etc., as a part of our audit procedures.  Furthermore we assessed the adequacy and appropriateness of the disclosures in the Separate Financial Statements.

## Information Other than the Separate Financial Statements and Auditors' Report Thereon

The Company's Management and Board of Directors are responsible for the other information. The other information comprises the information included in the Company's annual report, Board's Report including Annexure to Board's Report, Business Responsibility Report, Corporate Governance and Report on CSR activities, and Shareholders information but does not include the Separate Financial Statements and our auditor's report thereon.

Our opinion on the Separate Financial Statements does not cover the other information and we do not express any form of assurance conclusion thereon.

In connection with our audit of the Separate Financial Statements, our responsibility is to read the other information and, in doing so, consider whether the other information is materially inconsistent with the Separate Financial Statements or our knowledge obtained during the course of our audit or otherwise appears to be materially misstated.

If, based on the work we have performed, we conclude that there is a material misstatement of this other information, we are required to report that fact. We have nothing to report in this regard.

## Management's Responsibility for the Separate Financial Statements

The Company's Management and Board of Directors are responsible for the matters stated in Section 134(5) of the Act with respect to the preparation of these Separate Financial Statements that give a true and fair view of the state of affairs, profit or loss including other comprehensive income, changes in equity and cash flows of the Company in accordance with the Indian Accounting Standards (Ind AS) prescribed under Section 133 of Companies Act, 2013 read with relevant rules issued there under and accounting principles generally accepted in India. This responsibility also includes maintenance of adequate accounting records in accordance with the provisions of the Act for safeguarding of the assets of the Company and for preventing and detecting frauds and other irregularities; selection and application of appropriate accounting policies; making judgements and

### AUDITORS' REPORT TO SHAREHOLDERS



estimates that are reasonable and prudent; and design, implementation and maintenance of adequate internal financial controls, that were operating effectively for ensuring the accuracy and completeness of the accounting records, relevant to the preparation and presentation of the Separate Financial Statements that give a true and fair view and are free from material misstatement, whether due to fraud or error.

In preparing the Separate Financial Statements, Management and Board of Directors are responsible for assessing the Company's ability to continue as a going concern, disclosing, as applicable, matters related to going concern and using the going concern basis of accounting unless management either intends to liquidate the Company or to cease operations, or has no realistic alternative but to do so.

Those Board of Directors are also responsible for overseeing the Company's financial reporting process.

## Auditor's Responsibilities for the Audit of the Separate Financial Statements

Our objectives are to obtain reasonable assurance about whether the Separate Financial Statements as a whole are free from material misstatement, whether due to fraud or error, and to issue an auditor's report that includes our opinion. Reasonable assurance is a high level of assurance, but is not a guarantee that an audit conducted in accordance with SAs will always detect a material misstatement when it exists. Misstatements can arise from fraud or error and are considered material if, individually or in the aggregate, they could reasonably be expected to influence the economic decisions of users taken on the basis of these Separate Financial Statements.

As part of an audit in accordance with SAs, we exercise professional judgment and maintain professional skepticism throughout the audit. We also:

- Identify and assess the risks of material misstatement of the Separate Financial Statements, whether due to fraud or error, design and perform audit procedures responsive to those risks, and obtain audit evidence that is sufficient and appropriate to provide a basis for our opinion. The risk of not detecting a material misstatement resulting from fraud is higher than for one resulting from error, as fraud may involve collusion, forgery, intentional omissions, misrepresentations, or the override of internal control.
- Obtain an understanding of internal controls relevant to the audit in order to design audit procedures that are appropriate in the circumstances. Under Section 143(3)(i) of the Companies Act, 2013, we are also responsible for expressing our opinion on whether the Company has adequate internal financial controls with reference to Separate Financial Statements in place and the operating effectiveness of such controls.
- Evaluate the appropriateness of accounting policies used and the reasonableness of accounting estimates and related disclosures made by management.
- Conclude on the appropriateness of management's use of the going concern basis of accounting
  and, based on the audit evidence obtained, whether a material uncertainty exists related to
  events or conditions that may cast significant doubt on the Company's ability to continue as
  a going concern. If we conclude that a material uncertainty exists, we are required to draw
  attention in our auditor's report to the related disclosures in the Separate Financial Statements



or, if such disclosures are inadequate, to modify our opinion. Our conclusions are based on the audit evidence obtained up to the date of our auditor's report. However, future events or conditions may cause the Company to cease to continue as a going concern.

• Evaluate the overall presentation, structure and content of the Separate Financial Statements, including the disclosures, and whether the Separate Financial Statements represent the underlying transactions and events in a manner that achieves fair presentation.

Materiality is the magnitude of misstatements in the Separate Financial Statements that, individually or in aggregate, makes it probable that the economic decisions of a reasonably knowledgeable user of the Separate Financial Statements may be influenced. We consider quantitative materiality and qualitative factors in (i) planning the scope of our audit work and in evaluating the results of our work; and (ii) to evaluate the effect of any identified misstatements in the Separate Financial Statements.

We communicate with those charged with governance regarding, among other matters, the planned scope and timing of the audit and significant audit findings, including any significant deficiencies in internal control that we identify during our audit.

We also provide those charged with governance with a statement that we have complied with relevant ethical requirements regarding independence, and to communicate with them all relationships and other matters that may reasonably be thought to bear on our independence, and where applicable, related safeguards.

From the matters communicated with those charged with governance, we determine those matters that were of most significance in the audit of the Separate Financial Statements of the current period and are therefore the key audit matters. We describe these matters in our auditor's report unless law or regulation precludes public disclosure about the matter or when, in extremely rare circumstances, we determine that a matter should not be communicated in our report because the adverse consequences of doing so would reasonably be expected to outweigh the public interest benefits of such communication.

## Report on Other Legal and Regulatory Requirements

As required by the Companies (Auditor's Report) Order, 2016 ("the Order"), issued by the Central Government of India in terms of sub-section (11) of section 143 of the Companies Act, 2013, we give in the **Annexure A**, a statement on the matters specified in paragraphs 3 and 4 of the Order, to the extent applicable.

As required by Section 143(3) of the Act, we report that:

- (a) We have sought and obtained all the information and explanations which to the best of our knowledge and belief were necessary for the purposes of our audit.
- (b) In our opinion, proper books of account as required by law have been kept by the Company so far as it appears from our examination of those books
- (c) The Balance Sheet, Statement of Profit and Loss including Other Comprehensive Income, Statement of changes in equity and the Seperate statement of Cash Flow dealt with by this Report are in agreement with the books of account.

## **AUDITORS' REPORT TO SHAREHOLDERS**



- (d) In our opinion, the aforesaid Separate Financial Statements comply with the Indian Accounting Standards specified under Section 133 of the Act, read with Rule 7 of the Companies (Accounts) Rules, 2014.
- (e) On the basis of the written representations received from the directors as on 31<sup>st</sup> March, 2021 taken on record by the Board of Directors, none of the directors is disqualified as on 31<sup>st</sup> March, 2021 from being appointed as a director in terms of Section 164 (2) of the Act.
- (f) With respect to the adequacy of the internal financial controls over financial reporting of the Company and the operating effectiveness of such controls, refer to our Report in "Annexure B".
- (g) With respect to the other matters to be included in the Auditor's Report in accordance with the requirements of Section 197(16) of the Act, as amended
  - In our opinion and to the best of our information and according to the explanations given to us, the remuneration paid by the Company to its directors during the year is in accordance with the provisions of Section 197 of the Act.
- (h) With respect to the other matters to be included in the Auditor's Report in accordance with Rule 11 of the Companies (Audit and Auditors) Rules, 2014, in our opinion and to the best of our information and according to the explanations given to us:
  - i. The Company has disclosed the details of the pending litigations and its impact on the financial position in its Separate Financial Statements in Note No.41 (iv) & (v) of the Disclosures forming part of the Separate Financial Statements for the year ended 31<sup>st</sup> March, 2021.
  - ii. The Company did not have any long-term contracts including derivative contracts for which there were any material foreseeable losses.
  - iii. There has been no delay in transferring amounts, required to be transferred, to the Investor Education and Protection Fund by the Company.

For **N.A. Jayaraman & Co.,** Chartered Accountants Firm Registration No. 001310S

Chennai 04<sup>th</sup> June, 2021 R. Palaniappan

Partner
Membership No. 205112

UDIN: 21205112AAAAHN4111



## "Annexure A" to the Independent Auditor's Report

With reference to the Annexure A referred to in the Independent Auditor's Report on the Separate Financial Statements for the year ended 31<sup>st</sup> March, 2021 we report the following:

#### i. Fixed Assets

- a) The Company has maintained proper records showing full particulars, including quantitative details and situation of fixed assets.
- b) As explained to us, all the fixed assets have been physically verified by the management in a phased periodical manner, which in our opinion is reasonable, having regard to the size of the Company and nature of its assets. According to the information and explanations given to us, no material discrepancies were noticed on such physical verification.
- c) According to the information and explanation given to us, and on the basis of examination of records of the Company, the title deeds of immovable properties of the Company are held in the name of the Company.
  - In respect of immovable properties taken on lease and disclosed as right of use assets in the Separate Financial Statements the lease agreements are in the name of Company.

#### ii. Inventory

- a) The management has conducted the physical verification of inventory at reasonable intervals.
- b) The discrepancies noticed on verification between the physical stocks and the books records were properly dealt with in the books of accounts and were not material.
- iii. The Company has granted loan to a party listed in the register maintained under Section 189 of the Act. The maximum outstanding at any time during the year was ₹ 10 Lakhs (Previous year ₹ 10 Lakhs) and the amount outstanding as on 31<sup>st</sup> March, 2021 is ₹ NIL (Previous year ₹ 10 Lakhs).
  - a) In our opinion, the terms and conditions on which the loan has been granted to the party listed in the register maintained under Section 189 of the Act are not prejudicial to the interest of the Company.
  - b) The payment of the principal and the interest wherever applicable are regular.
  - c) There are no overdue amounts in respect of the loan granted to a party listed in the register maintained under Section 189 of the Act.



- iv. In our opinion and according to the information and explanations given to us, the Company has complied with the provisions of Section 185 and 186 of the Companies Act, 2013 in respect of loans, investments, guarantees and security.
- v. In our opinion and according to the information and explanations given to us the Company has not accepted any deposits during the year. Accordingly, reporting under this clause does not arise.
- vi. The Company is maintaining the cost records which have been specified by the Central Government under Section 148 (1) of the Companies Act, 2013.
- vii. Undisputed and disputed taxes and duties
  - a) According to the records of the Company and information and explanations given to us, the Company is regular in depositing undisputed statutory dues including provident fund, employees' state insurance, income-tax, duty of customs, goods and services tax, cess and any other statutory dues with the appropriate authorities. No undisputed amounts payable in respect of the above were in arrear as at 31<sup>st</sup> March, 2021 for a period of more than six months from the date they become payable.
  - b) As at 31<sup>st</sup> March, 2021 according to the records of the Company, the following are the particulars of the disputed dues on account of sales tax, income tax, customs duty, wealth tax, service tax and cess, the disputed statutory dues aggregating to ₹ 8.45 Lakhs (PY: ₹ 8.45 Lakhs) on which we have paid an amount of ₹ 4.23 Lakhs under protest.

(₹ in Lakhs)

Name of Statute	Forum Where Dispute is Pending	As at 31-03-2021	As at 31-03-2020
Sales Tax (AY: 2011-12) (AY: 2013-14)	Deputy Commissioner (Commercial Tax - Appellate)	8.45	8.45

- viii. Based on our audit procedures and according to the information and explanations given to us by the management, we are of the opinion that the Company has not defaulted in repayment of loans or borrowings to a financial institution, bank, Government or debenture holders.
- ix. The Company has not raised money by way of initial public offer or further public offer during the Current year. The Company has raised term loans from banks / institutions during the year and the proceeds have been applied for the purposes for which they were raised. The Company has not issued any debenture during the year.
- x. In our opinion and according to the information and explanations given to us, we report that no fraud by the Company or on the Company by its officers or employees has been noticed or reported during the year.



## **AUDITORS' REPORT TO SHAREHOLDERS**

- xi. In our opinion, the managerial remuneration has been paid or provided in accordance with the requisite approvals mandated by the provisions of Section 197 read with Schedule V to the Companies Act, 2013.
- xii. In our opinion, the Company is not a Nidhi Company. Accordingly, Clause (xii) of Para 3 of the Order 2016 is not applicable to the Company.
- xiii. In our opinion and according to the information and explanation given to us, all transactions with the related parties are in compliance with Sections 177 and 188 of Companies Act, 2013 where applicable and the details have been disclosed in the Separate Financial Statements, as required by the applicable accounting standards.
- xiv. According to the information and explanations given to us, the Company has not made a preferential allotment or private placement shares or fully or partly convertible debentures during the year under review. Accordingly, the provisions of Clause (xiv) of Para 3 of the Order are not applicable to the Company.
- xv. In our opinion and according to the information and explanations given to us, the Company has not entered into any non cash transactions with directors or persons connected with the Directors. Accordingly, provisions of Clause (xv) of Para 3 of the Order are not applicable to the Company.
- xvi. In our opinion and according to the information and explanations given to us, the Company is not required to be registered under Section 45-IA of the Reserve Bank of India Act, 1934. Accordingly, the provision of Clause (xvi) of Para 3 of the Order 2016 is not applicable to the Company.

For **N.A. Jayaraman & Co.,** Chartered Accountants Firm Registration No. 001310S

Chennai 04<sup>th</sup> June. 2021 **R. Palaniappan**Partner
Membership No. 205112

UDIN: 21205112AAAAHN4111

### AUDITORS' REPORT TO SHAREHOLDERS



"Annexure B" to the Independent Auditor's Report of even date on the Separate Financial Statements prepared in accordance with Indian Accounting Standards of The Ramaraju Surgical Cotton Mills Limited

Report on the Internal Financial Controls under Clause (i) of Sub-section 3 of Section 143 of the Companies Act, 2013 ("the Act")

We have audited the internal financial controls over financial reporting of THE RAMARAJU SURGICAL COTTON MILLS LIMITED ("the Company") as of March 31, 2021 in conjunction with our audit of the Separate Financial Statements of the Company for the year ended on that date.

## Management's Responsibility for Internal Financial Controls

The Company's management is responsible for establishing and maintaining internal financial controls based on the internal control over financial reporting criteria established by the Company considering the essential components of internal control stated in the Guidance Note on Audit of Internal Financial Controls Over Financial Reporting issued by the Institute of Chartered Accountants of India (ICAI). These responsibilities include the design, implementation and maintenance of adequate internal financial controls that were operating effectively for ensuring the orderly and efficient conduct of its business, including adherence to Company's policies, the safeguarding of its assets, the prevention and detection of frauds and errors, the accuracy and completeness of the accounting records, and the timely preparation of reliable financial information, as required under the Companies Act, 2013.

## **Auditors' Responsibility**

Our responsibility is to express an opinion on the Company's internal financial controls over financial reporting based on our audit. We conducted our audit in accordance with the Guidance Note on Audit of Internal Financial Controls Over Financial Reporting (the "Guidance Note") and the Standards on Auditing, issued by ICAI and deemed to be prescribed under Section 143(10) of the Companies Act, 2013, to the extent applicable to an audit of internal financial controls, both applicable to an audit of Internal Financial Controls and, both issued by the Institute of Chartered Accountants of India. Those Standards and the Guidance Note require that we comply with ethical requirements and plan and perform the audit to obtain reasonable assurance about whether adequate internal financial controls over financial reporting was established and maintained and if such controls operated effectively in all material respects.



Our audit involves performing procedures to obtain audit evidence about the adequacy of the internal financial controls system over financial reporting and their operating effectiveness. Our audit of internal financial controls over financial reporting included obtaining an understanding of internal financial controls over financial reporting, assessing the risk that a material weakness exists, and testing and evaluating the design and operating effectiveness of internal control based on the assessed risk. The procedures selected depend on the auditor's judgement, including the assessment of the risks of material misstatement of the Financial Statements, whether due to fraud or error.

We believe that the audit evidence we have obtained is sufficient and appropriate to provide a basis for our audit opinion on the Company's internal financial controls system over financial reporting.

## Meaning of Internal Financial Controls Over Financial Reporting

A Company's internal financial control over financial reporting is a process designed to provide reasonable assurance regarding the reliability of financial reporting and the preparation of Financial Statements for external purposes in accordance with generally accepted accounting principles. A Company's internal financial control over financial reporting includes those policies and procedures that (1) pertain to the maintenance of records that, in reasonable detail, accurately and fairly reflect the transactions and dispositions of the assets of the Company; (2) provide reasonable assurance that transactions are recorded as necessary to permit preparation of Financial Statements in accordance with generally accepted accounting principles, and that receipts and expenditures of the Company are being made only in accordance with authorizations of management and directors of the Company; and (3) provide reasonable assurance regarding prevention or timely detection of unauthorized acquisition, use, or disposition of the Company's assets that could have a material effect on the Financial Statements.

### Inherent Limitations of Internal Financial Controls Over Financial Reporting

Because of the inherent limitations of internal financial controls over financial reporting, including the possibility of collusion or improper management override of controls, material misstatements due to error or fraud may occur and not be detected. Also, projections of any evaluation of the internal financial controls over financial reporting to future periods are subject to the risk that the internal financial control over financial reporting may become inadequate because of changes in conditions, or that the degree of compliance with the policies or procedures may deteriorate.





## **Opinion**

In our opinion, and to the best of our information and according to the explanations given to us, the Company has, in all material respects, an adequate internal financial controls system over financial reporting and such internal financial controls over financial reporting were operating effectively as at 31<sup>st</sup> March, 2021, based on the internal control over financial reporting criteria established by the Company considering the essential components of internal control stated in the Guidance Note on Audit of Internal Financial Controls Over Financial Reporting issued by the Institute of Chartered Accountants of India.

For N.A. Jayaraman & Co., Chartered Accountants Firm Registration No. 001310S

Chennai 04<sup>th</sup> June, 2021 **R. Palaniappan**Partner

Membership No. 205112 UDIN: 21205112AAAAHN4111



## BALANCE SHEET AS AT 31<sup>ST</sup> MARCH, 2021

		Note No.	As at 31-0	03-2021	ة <b>)</b> As at 31-0	<b>in Lakhs)</b> 3-2020
ASSETS						
(1)	Non-Current Assets					
` ,	Property, Plant & Equipments	6	22,384.93		24,045.40	
	Capital Work-in-progress		116.17		26.63	
	Investment Property	7	5.80		5.99	
	Intangible Assets	6	1.82		6.11	
	Investments in Subsidiary & Associates	8	2,605.56		1,096.21	
	Financial Assets					
	Other Investments	8	13.80		14.77	
	Loans	9	_		10.00	
	Other Financial Assets	10	406.59		537.47	
	Other Non-Current Assets	11	552.64	00 007 04	90.31	05 000 00
(2)	Current Assets			26,087.31		25,832.89
	Inventories	12	5,475.80		8,315.54	
	Financial Assets					
	Trade Receivables	13	7,592.35		5,577.25	
	Cash and Cash Equivalants	14	232.79		167.50	
	Bank Balance other than Cash and Cash Equivalents	15	7.40		7.70	
	Other Financial Assets	16	1,416.64		117.00	
	Other Current Assets	17	1,046.53	15,771.51	1,100.60	15,285.59
TOT	AL ASSETS			41,858.82		41,118.48
	ITY AND LIABILITIES					
(1)	Equity					
` '	Equity Share capital	18	394.66		394.66	
	Other Equity	19	10,357.11		7,122.03	
	Total Equity			10,751.77		7,516.69
(2)	Non-Current Liabilities			,		.,
(-/	Financial Liabilities					
	Borrowings	20	12,451.91		10,897.48	
	Lease Liabilities	_0			61.07	
	Provisions	21	62.91		137.69	
	Deferred Tax Liabilities (Net)	22	272.04		670.98	
	Deferred Government Grants	23	40.05		43.39	
(3)	Current Liabilities	20	40.00	12,826.91		11,810.61
(0)	Financial Liabilities					
	Borrowings	24	11,000.26		15,914.86	
	Trade Payables	25	11,000.20		15,514.00	
	(i) Total Outstanding dues of micro enterprises and small enterpreis		58.90		_	
	(ii) Total Outstanding dues of militor enterprises and small enterprises	500	30.30		_	
	and small enterprises		1.371.40		1,423.73	
		26	,-			
	Other Financial Liabilities Provisions	26 27	4,996.25 359.18		3,849.30 276.70	
	Other Current Liabilities					
		28	459.80	10 200 44	220.15	24 704 40
	Liabilities for Current Tax		34.35	18,280.14	106.44	21,791.18
	AL EQUITY AND LIABILITIES			41,858.82		41,118.48
	ificant Accounting Policies, Judgements and Estimates	1 - 5				
See	accompanying notes to the financial statements.	6 - 50				

As per our report annexed

On behalf of the Board of Directors

For The Ramaraju Surgical Cotton Mills Limited

For **N.A. Jayaraman & Co** Chartered Accountants Firm Registration No. 001310S

R. Palaniappan

Partner Membership No. 205112

Rajapalayam 04<sup>th</sup> June, 2021

Shri P.R. Venketrama Raja

Chairman

N. Vijay Gopal Chief Financial Officer Smt. Nalina Ramalakshmi

Managing Director



## STATEMENT OF PROFIT AND LOSS FOR THE YEAR ENDED 31ST MARCH, 2021

		Note No.	For the Year Ended 31-03-2021	(₹ in Lakhs) For the Year Ended 31-03-2020
	REVENUE	-		
ı	Revenue from Operations	29	28,424.00	29,589.45
П	Finance Income	30	92.46	168.84
Ш	Other Income	31	3,134.18	2,037.91
IV	Total Revenue ( I + II + III)		31,650.64	31,796.20
٧	EXPENSES			
	Cost of Materials Consumed	32	12,974.01	16,852.78
	Purchases of Stock- in-Trade		190.00	720.47
	Changes in Inventories of			
	Finished Goods and Work-in-Progress	33	3,041.75	(522.52)
	Employee Benefit Expenses	34	2,843.32	3,215.58
	Finance Costs	35	2,199.86	2,774.42
	Depreciation and Amortisation Expenses	36	1,752.86	1,657.31
	Other Expenses	37	5,160.25	6,096.07
	Total Expenses		28,162.05	30,794.11
VI	Profit before tax (IV-V)		3,488.59	1,002.09
VII	Income Tax Expenses / (Savings)			
	Current Tax - MAT		611.65	130.96
	Deferred Tax (Including MAT Credit of ₹ 611.65	Lakhs)	(403.57)	(379.30)
VIII	Profit for the Year (VI-VII)		3,280.51	1,250.43
IX	Other Comprehensive Income			
	Item that will not be reclassified subsequently to Re-measurement (Losses) on defined benefit obli		(26.49)	(63.63)
	Less: Income tax (Savings) / Expenses	gation (net)	(4.63)	(10.62)
	Add: Deferred Tax (MAT Credit Entitlement)		4.63	10.62
	Add. Deletted Tax (MAT Cledit Entitlement)		(26.49)	(63.63)
	Fair value Gain on Equity Instruments through O	CL (Not)	0.79	1.58
	• •	, ,		
v	Other Comprehensive Income for the year, net of		(25.70)	(62.05)
X	Total Comprehensive Income for the year, net	or tax (VIII + IX)		1,188.38
ΧI	Earnings per Equity Share of ₹ 10/- each (Basic & Diluted) (in Rupees) (Refer to Note No Significant Accounting Policies, Judgements and See accompanying notes to the financial stateme er our report annexed	Estimates 1 - 5 ents 6 - 50	83.12 alf of the Board of Directo	31.68

As per our report annexed

On behalf of the Board of Directors

For The Ramaraju Surgical Cotton Mills Limited

For N.A. Jayaraman & Co Chartered Accountants

Firm Registration No. 001310S

**R. Palaniappan** Partner

Membership No. 205112

Rajapalayam 04<sup>th</sup> June, 2021 Shri P.R. Venketrama Raja

Chairman

N. Vijay Gopal Chief Financial Officer Smt. Nalina Ramalakshmi

Managing Director



## STATEMENT OF CHANGES IN EQUITY FOR THE YEAR ENDED 31<sup>ST</sup> MARCH, 2021

## A. Equity Share Capital

(in Lakhs)

Equity Shares of ₹ 10/- each issued, subscribed and fully paid	No. of Shares	Amount
Balance as at 01-04-2020	39.47	394.66
Changes in Equity Share Capital during the year 2019-20		
Balance as at 31-03-2020	39.47	394.66
Changes in Equity Share Capital during the year 2020-21		
Balance as at 31-03-2021	39.47	394.66

B. Other Equity

(₹ in Lakhs)

	Reserves and Surplus			Items		
Particulars	Capital Reserve	General	Retained	FVTOCI	Re-measurements	Total
	Reserve	Reserve	Earnings	Equity Instruments	of Defined Benefit Obligations	Other Equity
Other Equity as at 1st April 2019	17.63	5,844.92	68.46	2.64	_	5,933.65
Financial Year 2019-20						
Add: Profit for the Year	_	-	1,250.43	1.58	_	1,252.01
Add: Other Comprehensive Income	_	-	-	-	(63.63)	(63.63)
Total Comprehensive Income	-	-	1,250.43	1.58	(63.63)	1,188.38
Less: Transfer from OCI	-	-	(63.63)	-	63.63	-
Other Equity as at 31st March 2020	17.63	5,844.92	1,255.26	4.22	-	7,122.03
Financial Year 2020-21						
Add: Profit for the year	_	-	3,280.51	0.79	-	3,281.30
Add: Other Comprehensive Income	_	-	-	_	(26.49)	(26.49)
Total Comprehensive Income	_	-	3,280.51	0.79	(26.49)	3,254.81
Less: Dividend paid	-	-	(19.73)	_	-	(19.73)
Less: Transfer from OCI	_	-	(26.49)	-	26.49	-
Less: Transfer to General Reserve	_	-	(4,000.00)	_	_	(4,000.00)
Add: Transfer from Retained Earnings	_	4,000.00	_	-	_	4,000.00
Other Equity as at 31st March 2021	17.63	9,844.92	489.55	5.01	_	10,357.11

As per our report annexed

On behalf of the Board of Directors
For **The Ramaraju Surgical Cotton Mills Limited** 

For **N.A. Jayaraman & Co** Chartered Accountants Firm Registration No. 001310S

R. Palaniappan

Partner

Membership No. 205112

Rajapalayam 04<sup>th</sup> June, 2021 Shri P.R. Venketrama Raja

Chairman

**Smt. Nalina Ramalakshmi** Managing Director

N. Vijay Gopal Chief Financial Officer



(₹ in	Lakhs)
-------	--------

		•	· III Laitilo,
		2020-21	2019-20
A. Cash Flows from Operating Activities			
Profit Before Tax		3,488.59	1,002.09
Adjustments to reconcile Profit Before Tax to Net Cash Flow	/s:		
Depreciation & Amortisation		1,752.86	1,657.31
Finance Cost		2,199.86	2,774.42
Interest Received		(92.46)	(168.84)
Dividend Received		(106.15)	(206.09)
Profit on Sale of Investments		(2,958.80)	_
Profit on Sale of Assets		(3.97)	(1,769.99)
Gratuity and Government Grants		(29.83)	(66.96)
Bad Debts		5.89	
Operating Profit before Working Capital Changes		4,255.99	3,221.94
Movements in Working Capital:			
Trade Receivables		(2,020.99)	(1,823.84)
Loans and Advances		(994.87)	(89.52)
Inventories		2,839.74	(97.66)
Trade Payables & Current liabilities		409.44	118.15
Cash generated from Operations		4,489.31	1,329.07
Income Tax Paid (Net)		(572.15)	(170.48)
Net Cash Flows from Operating Activities	Α	3,917.16	1,158.59
B. Cash Flows from Investing Activities			
Purchase of Fixed Assets		<b></b>	( )
(Including Capital work-in-progress)		(243.10)	(2,991.17)
Investment in Shares		(1,511.05)	(0.74)
Sale of Investment		2,962.26	-
Proceeds from Sale of Property, Plant & Equipments		12.24	3,294.13
Interest Received		92.46	168.84
Dividend Received	_	106.15	206.09
Net Cash Flows from Investing Activities	В	1,418.96	677.15



(₹	in	Lakhs)
2020-21	2	2019-20

	2020-21	2019-20
	5,523.00	2,465.85
	(535.00)	(558.97)
	(3,112.51)	(5,358.64)
	(4,927.03)	4,414.98
	(19.73)	_
	(2,199.86)	(2,774.42)
С	(5,271.13)	(1,811.20)
D = (A+B+C)	64.99	24.54
E	175.20	150.66
D + E	240.19	175.20
	C D = (A+B+C) E	5,523.00 (535.00) (3,112.51) (4,927.03) (19.73) (2,199.86) C (5,271.13) D = (A+B+C) 64.99 E 175.20

#### Notes:

C

- (i) The above Statement of Cash Flow has been prepared under 'Indirect Method' as set out in the Ind AS 7 on Statement of Cash Flow.
- (ii) Bank Borrowings including Cash Credits are considered as Financing Activities.
- (iii) For the purpose of Statement of Cash Flows, Cash and Cash Equivalents comprise the following:

Particulars	31.03.2021	31.03.2020
Cash and Cash Equivalents ( Refer to Note No.14)	232.79	167.50
Bank Balances other than Cash and Cash Equivalents (Refer to Note No	o.15 ) <b>7.40</b>	7.70
	240.19	175.20
	240.19	175.2

See accompanying notes to the financial statements (Refer to Note No.6 to 50)

As per our report annexed On behalf of the Board of Directors

For **The Ramaraju Surgical Cotton Mills Limited** 

For N.A. Jayaraman & Co Chartered Accountants Firm Registration No. 001310S R. Palaniappan

Partner Membership No. 205112

Rajapalayam 04<sup>th</sup> June, 2021 Shri P.R. Venketrama Raja

Chairman

N. Vijay Gopal Chief Financial Officer Smt. Nalina Ramalakshmi

Managing Director



## 1. Corporate Information

The Ramaraju Surgical Cotton Mills Limited ("the Company") is a Public Limited Company domiciled and headquartered in India and incorporated under the provisions of the Companies Act. The company is listed on MSEI in India. The Registered office of the Company is located at The Ramaraju Surgical Cotton Mills Premises, P.A.C. Ramasamy Raja Salai, Rajapalayam - 626 117, Tamil Nadu, India.

The Company is primarily engaged in manufacture of Surgical Dressings, Yarn and Grey Fabrics with its manufacturing facilities located in Rajapalayam, Subramaniapuram, Perumalpattti Village in Tamilnadu and in Jaggiahpet, Andhrapradesh. The Company is also engaged in generation of electricity from its windmills and solar panel for its captive consumption.

The financial statements of the Company for the year ended 31-03-2021 were approved and adopted by Board of Directors of the Company in their meeting dated 04-06-2021.

## 2. Basis of Preparation of Separate Financial Statements

- i. The financial statements are prepared in accordance with Indian Accounting Standards (Ind AS) notified under Section 133 of the Companies Act, 2013 read with Rule 3 of the Companies (Indian Accounting Standards) Rules 2015, as amended from time to time. The accounting policies are applied consistently to all the periods presented in the financial statements. Accordingly, the Company has prepared the standalone financial statements which comprise the Balance Sheet as at 31<sup>st</sup> March, 2021 the Statement of Profit & Loss, the Statement of Cash Flows and the Statement of Changes in Equity for the year ended as on 31<sup>st</sup> March, 2021 and accounting policy and other explanatory information (together herein after referred as "Separate Financial Statements"
- ii. The significant accounting policies used in preparing the financial statements are set out in Note No.4.
- iii. The Company has considered its operating cycle to be 12 months for the purpose of Current and Non-current classification of assets and liabilities.
- iv. An asset is classified as current when it is expected to be realised or intended to be sold or consumed in the normal operating cycle, or held primarily for the purpose of trading or expected to be realised within 12 months after the reporting period, or cash or cash equivalents unless restricted from being exchanged or used to settle a liability 12 months after the reporting period. All other assets are classified as non-current.
- v. A liability is classified as current when it is expected to be settled in normal operating cycle, or held primarily for the purpose of trading or due for settlement within 12 months after the



reporting period, or there is no unconditional right to defer the settlement of the liability for at least 12 months after the reporting period. All other liabilities are classified as non-current.

- vi. The financial statements are presented in Indian Rupees, which is the Company's functional currency, rounded to the nearest Lakhs with two decimals. The amount below the round off norm adopted by the Company is denoted as ₹ 0.00 Lakhs.
- vii. Previous year figures have been regrouped / restated, wherever necessary and appropriate.

#### 3. Basis of Measurement

The financial statements have been prepared on accrual basis under historical cost convention except for certain financial instruments (Refer Note 4(S) - Accounting Policy for Financial Instruments) and defined benefit plan assets which are measured at fair value.

## 4. Significant Accounting Policies

#### A. Inventories

- (i) Raw-materials, Stores & Spares, Fuel, packing materials etc., are valued at cost, computed on a moving weighted average basis including the cost incurred in bringing the inventories to their present location and condition after providing for obsolescence and other losses or net realisable value whichever is lower. However, the inventories are considered to be realizable at cost, if the finished products, in which they will be used, are expected to be sold at or above cost
- (ii) Process stock is valued at weighted average cost including the cost of conversion with systematic allocation of production overheads based on normal capacity of production facilities but excluding borrowing cost, or net realisable value whichever is lower. Factory administration overheads to the extent attributable to bring the inventories to their present location and condition are also included in the valuation of Process stock.
- (iii) Finished goods are valued at cost or net realisable value whichever is lower. Cost includes cost of conversion with systematic allocation of production overheads based on normal capacity of production facilities and other costs but excluding borrowing cost, incurred in bringing the inventory to their present location and condition. Finished goods include stock-in-trade also which comprises cost of purchase and other cost incurred in bringing the inventories to the present location and condition. Cost is determined on a moving weighted average basis.

Net realisable value is the estimated selling price in the ordinary course of business less estimated costs of completion and estimated costs necessary to make the sale.



#### B. Statement of Cash Flows

- (i) Cash flows are presented using indirect method, whereby profit / (loss) before tax is adjusted for the effects of transactions of non-cash nature and any deferrals or accruals of past or future cash receipts or payments.
- (ii) Cash comprises cash on hand and demand deposits with banks. Cash equivalents are short-term balances with original maturity of less than 3 months, highly liquid investments that are readily convertible into cash, which are subject to insignificant risk of changes in value.
- (iii) Bank borrowings are generally considered to be financing activities. However, where bank overdrafts that are repayable on demand form an integral part of an entity's cash management, bank overdrafts are included as a component of cash and cash equivalents for the purpose of Statement of Cash flows.

## C. Dividend distribution to Equity shareholders

Interim dividend paid is recognised on approval by Board of Directors. Final dividend distribution to Shareholders is recognised in the period in which the dividends are approved by the Shareholders.

#### D. Income Taxes

- (i) Current tax is the amount of tax payable on the taxable income for the year as determined in accordance with the applicable tax rates, the provisions of the Income Tax Act, 1961 and other applicable tax laws including the relevant transfer pricing regulations prescribed thereunder, read with applicable judicial precedents or interpretations, wherever relevant
- (ii) Minimum Alternate Tax (MAT) paid in accordance with the tax laws, which gives future economic benefits in the form of adjustment to future tax liability, is recognised as an asset viz. MAT Credit Entitlement, to the extent there is convincing evidence that the Company will pay normal Income tax and it is highly probable that future economic benefits associated with it will flow to the Company during the specified period. The Company reviews the "MAT Credit Entitlement" at each Balance Sheet date and writes down the carrying amount of the same to the extent there is no longer convincing evidence to the effect that the Company will pay normal Income tax during the specified period. The MAT Credit Entitlement being unused tax credits that are carried forward by the Company for a specified period, is grouped under Deferred Tax.
- (iii) Current tax assets and liabilities are offset, when the Company has legally enforceable right to set off the recognised amounts and intends to settle the asset and the liability on a net basis.



- (iv) Deferred tax is recognised using the balance sheet approach on temporary differences between the tax bases of assets and liabilities and their carrying amounts for financial reporting at the reporting date.
- (v) Deferred tax assets and liabilities are measured at the tax rates that are expected to apply in the year where the asset is realised or the liability is settled, based on tax rates (and tax laws) that have been enacted or substantively enacted at the reporting date.
- (vi) Deferred tax assets and liabilities are offset if such items relate to taxes on income levied by same governing tax laws and the Company has legally enforceable right to such set off current tax assets against current tax liabilities.
- (vii) Both current tax and deferred tax relating to items recognised outside the Profit or Loss is recognised either in "Other Comprehensive Income" or directly in "Other Equity" as the case may be.

## E. Property, Plant and Equipments (PPE)

- (i) PPEs are stated at cost of acquisition or construction less accumulated depreciation and impairment losses if any, except freehold land which is carried at cost. The cost comprises of purchase price, import duties, non-refundable purchase taxes (net of tax credits wherever applicable), borrowing cost if capitalisation criteria are met and directly attributable cost of bringing the asset to its working condition for the intended use.
- (ii) Subsequent expenditures are included in the assets' carrying amount and recognised as a separate asset, as appropriate, only when it is probable that future economic benefits associated with the item will flow to the Company and the cost of the item can be measured reliably.
- (iii) Spares which meet the definition of PPE are capitalised from the date when it is available for use. Other expenses on fixed assets, including day-to-day repair and maintenance expenditure and cost of replacing parts that does not meet the capitalisation criteria are charged to the Statement of Profit and Loss for the period during which such expenses are incurred.
- (iv) The Company identifies the significant parts of plant and equipment separately which are required to be replaced at intervals. Such parts are depreciated separately based on their specific useful lives. The cost of replacement of significant parts are capitalised and the carrying amount of replaced parts are de-recognised. When each major inspection / overhauling is performed, its cost is recognised in the carrying amount of the item of PPE as a replacement if the recognition criteria are satisfied. Any remaining carrying amount of the cost of the previous inspection/overhauling (as distinct from physical parts) is de-recognised.



- (v) The cost of major inspection / overhauling is recognised in the carrying amount of the item of PPE as a replacement if the recognition criteria are satisfied. Any remaining carrying amount of the cost of the previous inspection / overhauling (as distinct from physical parts) is de-recognised.
- (vi) The Company follows the useful lives of the significant parts of certain class of PPE on best estimate basis upon technical advice, as detailed below, that are different from the useful lives prescribed under Part C of Schedule II of the Companies Act, 2013:

Type of Plant and Machinery	Useful life of such components ranging from	
Building	3 to 60 years	
Textile Machines / Equipment	10 to 25 years	
Wind Mills	5 to 30 years	
HFO / DG Set	12 to 25 years	
Solar Panel	25 years	
Furniture and Fixtures	3 to 10 years	
Electrical Machineries	3 to 25 years	
Motor cars given to employees as per company's scheme	6 to 8 years	

- (vii) PPE acquired in full or part exchange for another asset are recorded at the fair market value or the net book value of the asset given up, adjusted for any balancing cash transaction. Fair market value is determined either for the assets acquired or asset given up, which ever is more clearly evident.
- (viii) PPEs are eliminated from the financial statements on disposal. Gains or losses arising from disposal, measured as the difference between the net disposal proceeds and the carrying amount of such assets, are recognised in the Statement of Profit and Loss. Amount received towards PPE that are impaired and derecognized in the financial statements, are recognized in Statement of Profit and Loss, when the recognition criteria are met.
- (ix) Depreciation is the systematic allocation of the depreciable amount of an asset over its useful life on a straight line method. The depreciable amount for assets is the cost of an asset, or other amount substituted for cost, less 5% being its residual value, except for process control systems whose residual value is considered as Nil.
- (x) Depreciation for PPE on additions is calculated on pro-rata basis from the date of such additions. For deletion / disposals, the depreciation is calculated on pro-rata basis up to the date on which such assets have been discarded / sold.



(xi) The residual values, useful lives and methods of depreciation of property, plant and equipment are reviewed at each reporting date and adjusted prospectively, if appropriate.

## F. Capital Work in progress / Capital Advances

Capital work in progress includes cost of property, plant and equipment under installation, under development including related expenses and attributable interest as at the reporting date.

Advances given towards acquisition / construction of PPE outstanding at the reporting date are disclosed as 'Capital Advances' under 'Other Non-Current Assets'.

## G. Leases

- (i) Ind AS 116 requires lessees to account for all leases under a single on-balance sheet model. The Company, as a lessee, upon transition to Ind AS 116, elected to measure the lease liability for all leases whose non-cancellable leases is more than 12 months, at the present value of remaining lease payments discounted using the incremental borrowing rate at the date of initial application and recognise the rightof-use asset at an amount equal to the lease liability, adjusted for prepaid lease payments recognised in the balance immediately before the date of initial application.
- (ii) The determination of whether an arrangement is, or contains, a lease is based on the substance of the arrangement at the inception date whether fulfilment of arrangement is dependent on the use of an underlying asset and the arrangement conveys the right to control the use of an identified asset for a period of time in exchange for consideration.

### Company as a Lessee

- (i) The Company recognises a right-of-use asset and a lease liability at the lease commencement date. The right-of-use asset is initially measured at cost, which comprises the initial amount of the lease liability adjusted for any lease payments made at or before the commencement date, plus any initial direct costs incurred and an estimate of costs to dismantle and remove the underlying asset or to restore the underlying asset or the site on which it is located, less any lease incentives received.
- (ii) The right-of-use asset is subsequently depreciated using the straight-line method from the commencement date to the earlier of the end of the useful life of the right-of-use asset or the end of the lease term.
- (iii) The estimated useful lives of right-of-use assets are determined on the same basis as those of property and equipment. In addition, the right-of-use asset is periodically reduced by impairment losses, if any.
- (iv) The Company presents right-of-use assets that do not meet the definition of investment property in 'Property, Plant and Equipment' and Lease liabilities in 'Financial Liabilities' in the Balance sheet.



(v) The Company has opted not to recognise right-of-use assets and lease liabilities for short-term leases that have a lease term of 12 months or less. The company recognises the lease payments associated with these leases as an expense on a straight-line basis over the lease term.

## Company as a Lessor

The lease arrangements where the risks and rewards incidental to ownership of an asset substantially vests with the Lessor are recognised as operating lease. Operating lease receipts are recognised in the Statement of Profit and Loss on straight line basis over the lease terms except where the payments are structured to increase in line with the general inflation to compensate for the expected inflationary cost increases. The Company do not have any finance leases arrangements.

## H. Revenue Recognition

## (i) Revenue from Operations

### a) Sale of products

Revenue from product sales is recognized when the company transfers control of the product to customers at a point in time. The transaction price is the amount of consideration to which the company expects to be entitled in exchange for transferring goods to the customer. It comprises of invoice value of goods after deducting discounts, volume rebates and applicable taxes on sale including GST. The Company provides discounts to customers on the achievement of the performance criteria based on agreed terms and conditions. The financing component with regard to sale of products are excluded from Revenue from operations and recognized as Interest Receipts. The company do not have any non-cash consideration.

## b) Power generated from Windmills

Power generated from windmills that are covered under wheeling & banking arrangement with TANGEDCO are consumed at Factories. The monetary values of such power generated that are captively consumed are not recognised as revenue, but have been set off against the cost of power & fuel.

#### c) Scrap sales

Scrap sales is recognized when the Company transfers control of the product to customers.

#### d) Income from Job Work

Income from job work is recognized on the proportion of work executed as per the contract / agreement.



### (ii) Other Income

- a. Interest income is recognised using the Effective Interest Rate (EIR) method. EIR is the rate that exactly discounts the estimated future cash payments or receipts over the expected life of the financial instrument or a shorter period where appropriate, to the gross carrying amount of the financial asset or to the authorised cost of a financial liability.
- Dividend income is recognised when the Company's right to receive dividend is established.
- c. Rental income from operating lease on Property, Plant and Equipments is recognised on a straight line basis over the terms of the relevant lease.

## I. Employee Benefits

- (i) Short-term employee benefits viz., Salaries and Wages are recognized as an expense at the undiscounted amount in the Statement of Profit and Loss for the year in which the related service is rendered.
- (ii) Defined Contribution Plan viz., Contributions to Provident Fund and Superannuation Fund are recognized as an expense in the Statement of Profit and Loss for the year in which the employees have rendered services.
- (iii) The Company contributes monthly to Employees' Provident Fund & Employees' Pension Fund administered by the Employees' Provident Fund Organisation, Government of India, at 10% / 12% of employee's basic salary. The Company has no further obligations.
- (iv) The Company also contributes for superannuation a sum equivalent to 15% of the officer's eligible annual basic salary. Out of the said 15% contribution, a sum upto ₹ 1.50 Lakhs per annum is remitted to The Ramaraju Surgical Cotton Mills Limited Officers' Superannuation Trust Fund administered by trustees and managed by LIC of India. The balance amount, if any, is paid as salary. There are no further obligations in respect of the above contribution plan.
- (v) The Company has its own Defined Benefit Plan viz., an approved Gratuity Fund for its employees including employees in subsidiary company. It is in the form of lump sum payments to vested employees on resignation, retirement, death while in employment or on termination of employment, for an amount equivalent to 15 days' basic salary for each completed year of service. Vesting occurs upon completion of five years of continuous service. Based on the Actuarial Valuation by an independent



external actuary, the Company makes annual contributions to the trust administered by the company as at the reporting date using Projected Unit Credit method. The funds are managed by LIC of India.

- (vi) The Company provides for expenses towards compensated absences provided to its employees. The expense is recognized at the present value of the amount payable determined based on an independent external actuarial valuation as at the Balance Sheet date, using Projected Unit Credit method.
- (vii) Remeasurement of net defined benefit asset / liability comprising of actuarial gains or losses arising from experience adjustments and changes in actuarial assumptions are charged / credited to other comprehensive income in the period in which they arise and immediately transferred to retained earnings. Other costs are accounted in the Statement of Profit and Loss.

#### J. Government Grants

- (i) Government grants are recognised at fair value where there is a reasonable assurance that the grant will be received and all the attached conditions are complied with.
- (ii) In case of revenue related grant, the income is recognised on a systematic basis over the period for which it is intended to compensate an expense and is disclosed under "Other operating revenue" or netted off against corresponding expenses wherever appropriate. Receivables of such grants are shown under "Other Financial Assets". Export benefits are accounted for in the year of exports based on eligibility and when there is no uncertainty in receiving the same. Receivables of such benefits are shown under "Other Financial Assets"
- (iii) Government grants relating to the purchase of property, plant and equipment are included in non-current liabilities as deferred grant income and are credited to the statement of profit and loss on a systematic basis over the expected lives of the related assets.

#### K. Foreign currency transactions

- (i) The financial statements are presented in Indian Rupees, which is also the Company's functional currency.
- (ii) All transactions in foreign currency are recorded on initial recognition at their functional currency exchange rates prevailing on that date.



- (iii) Monetary assets and liabilities in foreign currencies outstanding at the reporting date are translated to the functional currency at the exchange rates prevailing on the reporting date and the resultant gains or losses are recognised during the year in the Statement of Profit and Loss.
- (iv) Non-monetary items which are carried at historical cost denominated in foreign currency are reported using the exchange rates at the date of transaction.

#### L. Borrowing Costs

- (i) Borrowing cost include interest computed using Effective Interest Rate method, interest on lease liabilities, amortisation of ancillary costs incurred and exchange differences arising from foreign currency borrowings to the extent they are regarded as an adjustment to the interest cost.
- (ii) Borrowing costs that are directly attributable to the acquisition, construction, production of a qualifying asset are capitalised as part of the cost of that asset which takes substantial period of time to get ready for its intended use. The Company determines the amount of borrowing cost eligible for capitalisation by applying capitalisation rate to the expenditure incurred on such cost. The capitalisation rate is determined based on the weighted average rate of borrowing cost applicable to the borrowings of the Company which are outstanding during the period, other than borrowings made specifically towards purchase of the qualifying asset. The amount of borrowing cost that the Company capitalises during the period does not exceed the amount of borrowing cost incurred during that period. All other borrowings cost are expensed in the period in which they occur.

# M. Earnings per Share

- (i) Earnings per share is calculated by dividing the profit / (loss) attributable to equity shareholders by the weighted average number of equity shares.
- (ii) Where an item of income or expense which is otherwise required to be recognised in the Statement of Profit and Loss is debited or credited to Equity, the amount in respect thereof is suitably adjusted in Net profit for the purpose of computing Earnings per share.
- (iii) The Company do not have any potential equity shares.

#### N. Impairment of Non-Financial Assets

(i) The carrying values of assets include property, plant and equipment, investment properties, cash generating units and intangible assets are reviewed for impairment at each reporting date, if there is any indication of impairment based on internal and external factors.



- (ii) Non-financial assets are treated as impaired when the carrying amount of such asset exceeds its recoverable value. After recognition of impairment loss, the depreciation for the said assets is provided for remaining useful life based on the revised carrying amount, less its residual value if any, on straight line basis.
- (iii) An impairment loss is charged to the Statement of Profit and Loss in the year in which an asset is identified as impaired.
- (iv) An impairment loss is reversed when there is an indication that the impairment loss may no longer exist or may have decreased.

#### O. Provisions, Contingent Liabilities and Contingent Assets

- (i) Provisions involving substantial degree of estimation in measurement are recognised when there is a present obligation as a result of past events and it is probable that there will be an outflow of resources embodying economic benefits in respect of which a reliable estimate can be made.
- (ii) Provisions are discounted if the effect of the time value of money is material, using pre-tax rates that reflects the risks specific to the liability. When discounting is used, an increase in the provisions due to the passage of time is recognised as finance cost. These provisions are reviewed at each Balance Sheet date and adjusted to reflect the current best estimates.
- (iii) Insurance claims are accounted on the basis of claims admitted or expected to be admitted and to the extent that the amount recoverable can be measured reliably and it is reasonable to expect ultimate collection. Any subsequent change in the recoverability is provided for. Contingent Assets are not recognised.
- (iv) Contingent liability is a possible obligation that may arise from past events and its existence will be confirmed only by occurrence or non-occurrence of one or more uncertain future events not wholly within the control of the Company or it is not probable that an outflow of resources embodying economic benefits will be required to settle the obligation and the same are not recognised but disclosed in the financial statements.

### P. Intangible Assets

- (i) The costs of computer software acquired and its subsequent improvements are capitalised. Internally generated software is not capitalized and the expenditure is recognized in the Statement of Profit and Loss in the year in which the expenditure is incurred.
- (ii) Intangible Assets are amortised over their estimated useful life on straight line method.

  The estimated useful lives of intangible assets are assessed by the internal technical



team as detailed below, that are different from the useful lives prescribed under Part C of Schedule II of the Companies Act, 2013:

Nature of Intangible Assets	Estimated useful life
Computer Software	6 years

- (iii) The intangible assets that are under development phase are carried at cost including related expenses and attributable interest, and are recognised as Intangible assets under development.
- (iv) The residual values, useful lives and methods of amortisation of intangible assets are reviewed at each reporting date and adjusted prospectively, if appropriate.

#### Q. Investment Properties

- (i) An investment in land or buildings both furnished and unfurnished, which are held for earning rentals or capital appreciation or both rather than for use in the production or supply of goods or services or for administrative purposes or sale in the ordinary course of business, are classified as investment properties.
- (ii) Investment properties are stated at cost, net of accumulated depreciation and impairment loss, if any except freehold land which is carried at cost.
- (iii) The Company identifies the significant parts of investment properties separately which are required to be replaced at intervals. Such parts are depreciated separately based on their specific useful lives determined on best estimate basis upon technical advice. The cost of replacement of significant parts are capitalised and the carrying amount of replaced parts are de-recognised. Other expenses including day-to-day repair and maintenance expenditure and cost of replacing parts that does not meet the capitalisation criteria, are charged to the Statement of Profit and Loss for the period during which such expenses are incurred.
- (iv) Depreciation on investment properties are calculated on straight-line method based on useful life of the significant parts as detailed below:

Asset type	Useful life
Buildings under Investment properties	60 years

(v) Investment properties are eliminated from the financial statements on disposal or when no further benefit is expected from its use. Gains or losses arising from disposal, measured as the difference between the net disposal proceeds and the carrying amount of such investment properties, are recognised in the Statement of Profit and Loss. Amount receivable towards investment properties that are impaired and derecognized in the financial statements, are recognized in Statement of Profit and Loss, when the recognition criteria are met.



(vi) The residual values, useful lives and methods of depreciation of investment properties are reviewed periodically included at each reporting date.

#### R. Operating Segments

The Company has Three operating / reportable segments viz. Textiles, Surgicals and Wind Power Generation from Wind Mills.

The inter-segment transfers of units of power from windmills are recognized at the applicable tariff rates of the electricity boards for the purpose of segment reporting as per the relevant accounting standard. Operating segment has been identified on the basis of nature of products and reported in a manner consistent with the internal reporting provided to Chief Operating Decision Maker.

Costs are allocated to the respective segment based upon the actual incidence of respective cost. Unallocated items include general other income and expenses which are not allocated to any business segment.

#### S. Financial Instruments

- (i) A financial instrument is any contract that gives rise to a financial asset of one entity and a financial liability or equity instrument of another entity.
- (ii) Financial assets and liabilities are offset and the net amount is presented in the Balance sheet when and only when the Company has a legal right to offset the recognised amounts and intends either to settle on a net basis or to realise the assets and settle the liabilities simultaneously.
- (iii) The Company initially determines the classification of financial assets and liabilities. After initial recognition, no re-classification is made for financial assets which are categorised as equity instruments at FVTOCI and financial assets / liabilities that are specifically designated as FVTPL. However, other financial assets are re-classifiable when there is a change in the business model of the Company. When the Company reclassifies the financial assets, such reclassifications are done prospectively from the first day of the immediately next reporting period. The Company does not restate any previously recognised gains, losses including impairment gains or losses or interest.

#### T. Financial Assets

- (i) Financial assets comprise of investments in equity, trade receivables, cash and cash equivalents and other financial assets.
- (ii) Depending on the business model (i.e) nature of transactions for managing those financial assets and its contractual cash flow characteristics, the financial assets are initially measured at fair value and subsequently measured and classified at:



- a) Amortised cost; or
- b) Fair value through other comprehensive income (FVTOCI); or
- c) Fair value through profit or loss (FVTPL)

Amortised cost represents carrying amount on initial recognition at fair value plus or minus transaction cost.

(iii) Financial assets are measured at FVTPL except for those financial assets whose contractual terms give rise to cash flows on specified dates that represents solely payments of principal and interest thereon, are measured as detailed below depending on the business model:

Classification	Business Model
Amortised cost	The objective of the Company is to hold and collect the contractual cash flows till maturity. In other words, the Company do not intend to sell the instrument before its contractual maturity to realise its fair value changes.
FVTOCI	The objective of the Company is to collect its contractual cash flows and selling financial assets.

(iv) The Company has accounted for its investments in associates at cost. The Company has exercised an irrevocable option at time of initial recognition to measure the changes in fair value of other equity investments at FVTOCI. Accordingly, the Company classifies its financial assets for measurement as below:

Classification	Name of Financial Assets
Amortised cost	Trade receivables, Loans and advances to employees and related parties, deposits, IPA receivable, interest receivable, unbilled revenue and other advances recoverable in cash or kind.
FVTOCI	Equity investments in companies other than Associates as an option exercised at the time of initial recognition.
FVTPL	Forward exchange contracts.

- (v) Financial assets are derecognised (i.e) removed from the financial statements, when its contractual rights to the cash flows expire or upon transfer of the said assets. The Company also derecognises when it has an obligation to adjust the cash flows arising from the financial asset with third party and either upon transfer of:
  - a. significant risk and rewards of the financial asset, or
  - b. control of the financial asset



However, the Company continue to recognise the transferred financial asset and its associated liability to the extent of its continuing involvement, which are measured on the basis of retainment of its rights and obligations of financial asset.

- (vi) Upon derecognition of its financial asset or part thereof, the difference between the carrying amount measured at the date of recognition and the consideration received including any new asset obtained less any new liability assumed shall be recognised in the Statement of Profit and Loss.
- (vii) For impairment purposes, significant financial assets are tested on individual basis at each reporting date. Other financial assets are assessed collectively in groups that share similar credit risk characteristics. Accordingly, the impairment testing is done retrospectively on the following basis:

Name of Financial asset	Impairment testing methodology
Trade receivables	Expected Credit Loss model (ECL) is applied. The ECL over lifetime of the assets are estimated by using a provision matrix which is based on historical loss rates reflecting current conditions and forecasts of future economic conditions which are grouped on the basis of similar credit characteristics such as nature of industry, customer segment, past due status and other factors that are relevant to estimate the expected cash loss from these assets.
Other Financial assets	When the credit risk has not increased significantly, 12 month ECL is used to provide for impairment loss. When there is significant change in credit risk since initial recognition, the impairment is measured based on probability of default over the life time. If, in a subsequent period, credit quality of the instrument improves such that there is no longer a significant increase in credit risk since initial recognition, then the entity reverts to recognising impairment loss allowance based on 12 month ECL.

#### **U.** Financial Liabilities

(i) Financial liabilities comprise of Borrowings from Banks, Trade payables, Derivative financial instruments, Financial guarantee obligation and other financial liabilities.



(ii) The Company measures its financial liabilities as below:

Measurement basis	Name of Financial liabilities
Amortised cost	Borrowings, Trade payables, Interest accrued, Unclaimed / Disputed dividends, Security deposits and other financial liabilities not for trading.
FVTPL	Foreign exchange Forward contracts being derivative contracts do not qualify for hedge accounting under Ind AS 109 and other financial liabilities held for trading.

#### V. Fair value measurement

- (i) Fair value is the price that would be received to sell an asset or paid to transfer a liability in an orderly transaction between market participants at the measurement date.
- (ii) The fair value of an asset or a liability is measured using the assumptions that the market participants would use when pricing the asset or liability, assuming that the market participants act in the economic best interest.
- (iii) All assets and liabilities for which fair value is measured are disclosed in the financial statements are categorised within fair value hierarchy based on the lowest level input that is significant to the fair value measurement as a whole. The fair value hierarchy is described as below:
  - Level 1: Unadjusted quoted prices in active markets for identical assets or liabilities
  - Level 2: Valuation techniques for which the lowest level inputs that are significant to the fair value measurement is directly or indirectly observable.
  - Level 3: Valuation techniques for which the lowest level inputs that are significant to the fair value measurement is unobservable.
- (iv) For assets and liabilities that are recognised in the Balance sheet on a recurring basis, the company determines whether transfers have occurred between levels in the hierarchy by reassessing categorisation at the end of each reporting period (i.e) based on the lowest level input that is significant to the fair value measurement as a whole.



- (v) For the purpose of fair value disclosures, the company has determined the classes of assets and liabilities based on the nature, characteristics and risks of the assets or liabilities and the level of the fair value hierarchy as explained above.
- (vi) The basis for fair value determination for measurement and / or disclosure purposes is detailed below:

#### a) Investments in Equity

The fair value is determined by reference to their quoted prices at the reporting date. In the absence of the quoted price, the fair value of the equity is measured using valuation techniques.

#### b) Trade and other receivables

The fair value is estimated as the present value of the future cash flows, discounted at the market rate of interest at the reporting date. However, the fair value generally approximates the carrying amount due to the short term nature of such assets.

#### c) Investment Properties

The fair value is determined for disclosure purposes based on an annual evalution performed by an internal technical team measured using the technique of quoted prices for similar assets in the active markets and further moderated by market corroborated inputs.

#### 5. Significant Estimates and Judgements

The preparation of the financial statements requires management to make judgements, estimates and assumptions that affect the reported amounts of revenues, expenses, assets and liabilities and the accompanying disclosures, and the disclosure of contingent liabilities. Actual results could vary from these estimates. The estimates and underlying assumptions are reviewed on an on-going basis. Revisions to accounting estimates are recognised in the period in which the estimate is revised if the revision effects only that period or in the period of the revision or future periods, if the revision affects both current and future years.

Accordingly, the management has applied the following estimates / assumptions / judgements in preparation and presentation of financial statements:

The Company has considered the possible effects that may result from the pandemic relating to CoVID-19 on the carrying amounts of receivables, inventories, other financial / other non-



financial assets. In developing the assumptions relating to the possible future uncertainties in the economic conditions because of this pandemic, the Company, as at the date of approval of these financial statements, has used internal and external sources of information from market sources on the expected future performance of the Company. The impact of CoVID-19 on the Company's financial statements may differ from that estimated as at the date of approval of these financial statements due to prevailing uncertainties.

#### (i) Revenue Recognition

Significant management judgment is exercised in determining the transaction price and discounts to customer which is based on market factors namely demand and supply. The company offers credit period to customers and management judgment is exercised in assessing whether a contract contains a significant financing component.

#### (ii) Property, Plant and Equipment, Intangible Assets and Investment Properties

The residual values and estimated useful life of PPEs, Intangible Assets and Investment Properties are assessed by the technical team at each reporting date by taking into account the nature of asset, the estimated usage of the asset, the operating condition of the asset, past history of replacement and maintenance support. Upon review, the management accepts the assigned useful life and residual value for computation of depreciation/amortisation. Also, management judgement is exercised for classifying the asset as investment properties or vice versa.

#### (iii) Current Taxes

Calculations of income taxes for the current period are done based on applicable tax laws and management's judgement by evaluating positions taken in tax returns and interpretations of relevant provisions of law.

#### (iv) Deferred Tax Asset (Including MAT Credit Entitlement)

Significant management judgement is exercised in determining whether the investments in associates are impaired or not is on the basis of this nature of long term strategic investments and business projections.

#### (v) Provisions

The timing of recognition requires application of judgment to existing facts and circumstance that may be subject to change. The litigations and claims to which the company is exposed are assessed by the management and in certain cases with the support of



external experts. The amounts are determined by discounting the expected future cash flows at a pre-tax rate that reflects the current market assessments of the time value of money and the risks specific to the liability.

#### (vi) Contingent Liabilities

Management judgment is exercised for estimating the possible outflow of resources, if any, in respect of contingencies / claims / litigations against the Company as it is not possible to predict the outcome of pending matters with accuracy.

#### (vii) Impairment of Trade receivables

The impairment for trade receivables are done based on assumptions about risk of default and expected loss rates. The assumptions, selection of inputs for calculation of impairment are based on management judgement considering the past history, market conditions and forward looking estimates at the end of each reporting date.

#### (viii) Impairment of Non-financial assets (PPE/Intangible Assets/Investment Properties)

The impairment of non-financial assets is determined based on estimation of recoverable amount of such assets. The assumptions used in computing the recoverable amount are based on management judgement considering the timing of future cash flows, discount rates and the risks specific to the asset.

#### (ix) Defined Benefit Plans and Other long term benefits

The cost of the defined benefit plan and other long term benefits, and the present value of such obligation are determined by the independent actuarial valuer. An actuarial valuation involves making various assumptions that may differ from actual developments in future. Management believes that the assumptions used by the actuary in determination of the discount rate, future salary increases, mortality rates and attrition rates are reasonable. Due to the complexities involved in the valuation and its long term nature, this obligation is highly sensitive to changes in these assumptions. All assumptions are reviewed at each reporting date.

#### (x) Fair value measurement of financial instruments

When the fair values of financial assets and financial liabilities could not be measured based on quoted prices in active markets, management uses valuation techniques including the Discounted Cash Flow (DCF) model, to determine its fair value The inputs to these



models are taken from observable markets where possible, but where this is not feasible, a degree of judgement is exercised in establishing fair values. Judgements include considerations of inputs such as liquidity risk, credit risk and volatility.

### (xi) Impairment of Investments in Subsidiary / Associates

Significant management judgement is exercised in determining whether the investment in subsidiary / associates are impaired or not is on the basis of its nature of long term strategic investments and business projections.

#### (xii) Interests in other entities

Significant management judgement is exercised in determining the interests in other entities. The management believes that wherever there is a significant influence over certain companies belonging to its group, such companies are treated as Associate companies even though it holds less than 20% of the voting rights. Significant management judgement is exercised whether such associate companies are individually immaterial or not for the purpose of disclosure requirements.



# Note No. 6

Property, Plant & Equipments and Intangible Assets

	Year		Gross Block	Slock			Denreciation	uo		Net Block	J.C.
Particulars	3	As at the beginn- ing of the year	Additions made during the year	Sold / derecognition	As at the end of the year	As at the beginning of the year	For the year (Note No. 36)	Withdrawn during the year	As at the end of the year	As at the end of the year	As at the beginn- ing of the year
Tangible Assets											
	2020-21	448.47	•	•	448.47	•	•	•	•	448.47	448.47
Land	2019-20	448.47		•	448.47	•				448.47	448.47
a diblin a	2020-21	6,051.53	12.31	•	6,063.84	1,513.79	198.82	•	1,712.61	4,351.23	4,537.74
sgilluling	2019-20	6,015.95	35.58	•	6,051.53	1,303.61	210.18	•	1,513.79	4,537.74	4,712.34
Buildings - Lose Hold	2020-21	68.44	•	68.44	•	11.06	•	11.06	•	•	57.38
	2019-20	•	68.44	•	68.44	•	11.06	•	11.06	57.38	'
Diant and Machinery	2020-21	31,335.77	82.36	1.06	31,417.07	13,587.78	1,373.43	99.0	14,960.55	16,456.52	17,747.99
רומווו מווע ויומטווווסוץ	2019-20	28,708.99	2,745.33	118.55	31,335.77	12,368.55	1,259.59	40.36	13,587.78	17,747.99	16,340.44
Clootrical Machinery	2020-21	2,690.82	7.91	•	2,698.73	1,703.88	116.29	•	1,820.17	878.56	986.94
בופטוויסו ועומטווויפוץ	2019-20	2,649.19	48.53	06.9	2,690.82	1,590.10	120.11	6.33	1,703.88	986.94	1,059.09
Erimitiro & Office Editioments	2020-21	311.55	33.14	•	344.69	198.97	31.29	•	230.26	114.43	112.58
Tallifuld & Olling Equipments	2019-20	267.73	44.48	99.0	311.55	172.31	28.80	2.14	198.97	112.58	95.42
Vabidas	2020-21	269.35	17.84	19.45	267.74	115.05	28.55	11.58	132.02	135.72	154.30
V GIII O GO	2019-20	236.74	32.67	90:0	269.35	88.38	26.68	0.01	115.05	154.30	148.36
Total - Tanaikla Accate	2020-21	41,175.93	153.56	88.95	41,240.54	17,130.53	1,748.38	23.30	18,855.61	22,384.93	24,045.40
Total - Taligible Assets	2019-20	38,327.07	2,975.03	126.17	41,175.93	15,522.95	1,656.42	48.84	17,130.53	24,045.40	22,804.12
	Year		Gross Block	Block		٠	Depreciation	on		Net Block	ock
Particulars		As at the beginn- ing of the year	Additions made during the year	Deductions / Adjustments	As at the end of the year	As at the beginn- ing of the year	For the year (Note No. 36)	Deductions / Adjustments	As at the end of the year	As at the end of the year	As at the beginn- ing of the year
Intangible Assets											
Computer Coffware	2020-21	181.60	•	154.46	27.14	175.49	4.29	154.46	25.32	1.82	6.11
Collibrate Soltware	2019-20	181.60	•	•	181.60	174.79	0.70	•	175 49	6	8

During the FY 2020-21 we have foreclosed the Lease Agreement with IIFL, Chennai Deductions / adjustments represent intangible assets de-recognised from the financial statements since no future economic benefit is expected. Notes: (a) Borrowings cost have been capitalised for current year - NIL (PY: ₹ 27.58 Lakhs) (b) All the Fixed Assets has been pledged as security for borrowings. (c) During the FY 2020-21 we have foreclosed the Lease Agreement with IIFL, Chennai (d) Deductions / adjustments represent intangible assets de-recognised from the financial s

The Company has not revalued its Property, Plant and Equipment and Intangible Assets since the Company has adopted cost model as its accounting policy to an entire class of Property, Plant and Equipments in accordance with Ind AS 16 & Intangible Assets in accordance with Ind AS 38 (e) All the title deeds of immovable properties are held in the name of the Company. (f) The Company has not revalued its Property, Plant and Equipment and Intangible Ass



			(₹ ir	Lakhs)
		As at		As at
	31-0	3-2021	31-	-03-2020
Note No. 7				
Investment Property				
Building				
As at the Beginning of the year	8.72		8.72	
Addition / Sale		_		
As at the end of the year		8.72		8.72
Less: Accumulated depreciation as at the beginning of the year	2.73		2.54	
Depreciation for the year	0.19	-	0.19	
Accumulated depreciation as at the end of the year	-	2.92	-	2.73
Net Block	-	5.80	-	5.99
Total Investment Property	-	5.80	-	5.99
Information regarding income and expenditure of Investment property				
Rental Income from Investment Properties				
Direct Operating Expenses		_		-
Profit arising from Investment Properties before Deprecition and indirect ex	penses	-		-
Less: Depreciation		(0.19)		(0.19)
Profit arising from Investment Properties before indirect expenses	-	(0.19)	-	(0.19)
Fair Value of Investment Property	=	118.32	-	118.32

#### Notes:

The Company's investment properties consists of 1 flat at Krishna Tower Adyar, Chennai.

The Company measured all of its Investment Properties at Cost in accordance with Ind AS 40.

The fair valuation of these investment property are determined by an internal technical team, who are specialists in valuing these types of investment properties by using the technic of quoted prices for similar assets in active markets or recent price of similar properties in less active markets and adjusted to reflect those differences. Since the valuation is done by internal technical team as at 31.03.2020 and the same has been considered as on 31.03.2021, the fair value of investment property as disclosed above is not based on valuation by a register valuer as defined under rule 2 of Companies (Registered Valuers and Valuation) Rules, 2017.

The Company has no restrictions on the disposal of its investment properties and no contractual obligations to purchase, construct or develop investment properties or for repairs, maintenance and enhancements.

Fair value hierarchy disclosures for investment properties have been provided in Note No. 46.





Note No. 8
(A) Investment in Subsidiary & Associates

(₹ in Lakhs)

				( III Lakiis)
Face Value ₹ per share	As at 31-03-2021 No. of Shares	As at 31-03-2020 No. of Shares	As at 31-03-2021 Amount	As at 31-03-2020 Amount
ts				
1	33,13,175	36,24,000	18.16	19.86
1	1,35,880	1,35,880	0.53	0.53
10	1,35,200	1,35,200	12.98	12.98
10	12,739	12,739	12.15	12.15
		_	43.82	45.52
100 10 10	15,644 11,200 14,90,000	- 11,200 14,90,000	1,511.05 1.68 149.00	- 1.68 149.00
1	60,00,500	60,00,500	60.01	60.01
		_	1,721.74	210.69
s, Non Trade -	Unquoted			
res 1	8,40,00,000	8,40,00,000	840.00	840.00
ent		_	2,605.56	1,096.21
Value		_	43.82 34,617.61 2.561.74	45.52 19,479.33 1,050.69
	₹ per share  ts  1 1 1 10 10 10 10 10 10 10 10 10 10 10	Face Value ₹ per share 31-03-2021 No. of Shares  ts  1 33,13,175 1 1,35,880 10 1,35,200 10 12,739  100 15,644  10 11,200 10 14,90,000 1 60,00,500  ss, Non Trade - Unquoted  res 1 8,40,00,000  rent	Face Value ₹ per share No. of Shares No. of Shares ts  1 33,13,175 36,24,000 1 1,35,880 1,35,880 10 1,35,200 1,35,200 10 12,739 12,739	Face Value ₹ per share       31-03-2021 No. of Shares       31-03-2021 Amount         1       33,13,175 36,24,000 Shares       18.16 1 1,35,880 0.53 10 1,35,880 0.53 10 1,35,200 12.98 10 12,739 12.15

- **Notes:** 1) The Company has accounted for investments in Subsidiary and Associates at Cost. Refer Note 44 (i) for information on principal place of business / country of incorporation and the Company's ownership interest / percentage of shareholding in the above subsidiary and associates.
  - 2) The carrying amount of Investment in Subsidiary and Associates is tested for impairment in accordance with Ind AS 36. These investments are strategic and long term in nature. Hence considering the long term prospects, no impairment is considered necessary as at the reporting date.
  - 3) During the year, the Company has made strategic investments in equity shares of Madras Chipboard Limited for ₹ 15.11 Crores.
  - 4) During the year, the Company has sold 3,10,825 shares of the Ramco Cements Limited for ₹ 2,959.70 Lakhs, Refer Note No. 31 for the profit on sale of investments.

#### (B) Other Investment (Designated at FVTOCI)

Ur	nquo	oted
_		

Ramco Industrial and Technology Services Limited	10	26,350	26,350	7.64	6.85
Ramco Windfarms Limited	1	6,16,000	6,16,000	6.16	6.16
ARS Energy Private Limited	275	_	640	<u>=</u>	1.76
Total Other Investments				13.80	14.77

Note: Refer to Note No. 46 for information about fair value hierchy under Disclosure of Fair Value Measurement.



		(₹ in Lakhs)
	As at	As at
	31-03-2021	31-03-2020
Note No. 9		
Financial Assets - (Non Current) Loans and Advances		
Unsecured, considered good		
Loans and advances to related parties		10.00
Note No. 10		
Other Financial Assets - (Non Current)		
Unsecured, considered good		
Security Deposits with Electricity Board / Others	406.59	537.47
Note No. 11		
Other Non Current - Assets		
Unsecured, considered good		
Capital Advance	552.64	_
Advance to Others		90.31
	552.64	90.31
Note No. 12		
Inventories		
(Valued at lower of cost or Net realisable value)		
Finished goods	2,101.19	4,954.18
Raw Materials	2,200.22	2,039.69
Stores and Spares	232.43	190.95
Work in Progress	941.96	1,130.72
	5,475.80	8,315.54

Note: i) The total carrying amount of inventories as at reporting date has been pledged as security for Borrowings.

#### Note No. 13

Trade Receivables

Trade Receivables unsecured and considered good <u>7,592.35</u> <u>5,577.25</u>

- a) Trade receivables are non-interest bearing.
- b) No trade receivable are due from directors or other officers of the company either severally or jointly with any other person. Nor any trade or other receivable are due from firms of private companies respectively in which any director is a partner, a director or a member.
- c) The total carrying amount of trade receivables has been pledged as security for Borowings.

ii) Provision for Mark to Market Losses has been made in the value of investments of raw materails is "NIL" (PY ₹ 149.83 Lakhs)



		(₹ in Lakhs)
	As at	As at
	31-03-2021	31-03-2020
Note No. 14		
Cash and Cash Equivalents		
Cash on Hand	1.02	2.08
Balance with Banks		
In Current Account	231.27	146.07
In Deposit Account for Margin Money	0.50	19.35
	232.79	167.50
Note No. 15		
Bank Balances other than Cash and Cash Equivalents	7.40	7.70
Earmarked balances with Banks for Unclaimed Dividend	<u>7.40</u>	<u>7.70</u>
Note No. 16		
Other Financial Assets (Current)		
Government Grants Receivable	32.65	105.50
Export Incentives Receivables	46.80	_
Security Deposit	11.50	11.50
Investments Sale Proceeds Receivable	1,325.69	_
	1,416.64	117.00
Note No. 17		
Other Current Assets		
Unsecured, considered good		
Advance to Suppliers / Others	548.32	611.86
Tax Credit and Refund due	121.24	181.09
Accrued Income	209.65	210.05
Prepaid Expenses Other Current Assets	165.56	95.94
Other Current Assets	1.76 1,046.53	1.66
	1,040.55	1,100.60
Note No. 18		
Equity Share Capital  Authorised		
50,00,000 Equity Shares of ₹ 10/- each		
(PY: 50,00,000 Equity Shares of ₹ 10/- each)	500.00	500.00
Issued, Subscribed and Fully Paid-up 39,46,560 Equity Shares of ₹ 10/- each (PY: 39,46,560 Equity Shares of ₹ 10/- each)	394.66	394.66
a. Issued, Subscribed and fully paid-up Shares includes 37,81,560 Shares of ₹	10/- each were all	otted as fully paid

Bonus Shares by Capitalisation of Reserves.



(₹ in Lakhs)

As at 31-03-2021

As at 31-03-2020

#### b. Reconciliation of the number of shares outstanding

Particulars	As at 31-03-2021		As at 31-03	3-2020	
T difficulate	No. of Shares	Amount	No. of Shares	Amount	
Number of Shares at the beginning	39,46,560	394.66	39,46,560	394.66	
Issued during the Year	_	_	_	_	
Number of Shares at the end	39,46,560	394.66	39,46,560	394.66	

#### c. Rights / Restrictions attached to Equity Shares

The Company has one class of equity shares having a face value of ₹ 10/- each. Each Shareholder is eligible for one vote per share held.

The Company declares and pays dividend in Indian Rupees. In the event of liquidation of the Company, the equity shareholders will be entitled to receive remaining assets of the Company, after distribution of all preferential amounts. The distribution will be in proportion to the number of equity shares held by the shareholders.

#### d. Details of Shareholders holding more than 5 percent in the Company

	As at 31-03-2021		<b>As at 31-03-2021</b> As at 31-03-		-03-2020	
Particulars	No. of	% of	No. of	% of		
	Shares	Holding	Shares	Holding		
Smt. Nalina Ramalakshmi	14,91,860	37.80	14,91,860	37.80		

#### Note No. 19

Olliel Equity	Other	Equity
---------------	-------	--------

Surer Equity		
Capital Reserve	17.63	17.63
General Reserve	9,844.92	5,844.92
FVOTCI Reserve	5.01	4.22
Retained Earnings	489.55	1,255.26
	10,357.11	7,122.03

#### Capital Reserve

Represents the difference between the shares alloted to the Share Holders of Transferor Company and Net Worth acquired from Transferor Company as per scheme of Amalgamation.

#### **General Reserve**

The general reserve is used from time to time to transfer profits from retained profits. There is no policy of regular transfer.

#### **FVTOCI** Reserve

Fair Value through Other Comprehensive Income Reserve represents the balance in equity for items to be accounted in Other Comprehensive Income (OCI). The Company has opted to recognise the changes in the fair value of certain investments in equity instruments and remeasurement of defined benefit obligations in OCI. The Company transfers amounts from this reserve to Retained Earnings in case of actuarial loss / gain and in case of fair value recognition of equity instrument, the same will be transferred when the respective equity instruments are derecognised.

#### **Retained Earnings**

Represents that portion of the net income of the Company that has been retained by the Company.

The Board of Directors have recommended the payment of Final Dividend ₹ 0.50/- per share for the year 2020-21 (PY: ₹ 0.50 per share).





		(₹ in Lakhs)
	As at	As at
	31-03-2021	31-03-2020
Note No. 20		
Non-Current Borrowings		
Secured		
Term Loan from Banks	4,762.76	6,155.48
Working Capital Term Loan from Bank	2,661.15	4,742.00
Unsecured		
Working Capital Term Loan from Bank	5,028.00	_
	12,451.91	10,897.48

- a) Term Loan from Karur Vysya Bank and Indian Bank are secured by *pari-passu* 1<sup>st</sup> charge on the fixed assets of the Company and paripassu second charge on current assets of the Company carry interest rate linked to MCLR which stood at 9.45% p.a and 7.80% p.a respectively as at the reporting date.
- b) Working Capital Term Loan from ICICI Bank secured by 1st Charge on Moveable Fixed Assets of the Company and Working Capital Term Loan from Canara Bank Secured by 1st Charge on Current Assets of the Company carry interest rate linked to MCLR which stood at 8.05% p.a and 8.20% p.a respectively as at the reporting date.
- c) Working Capital Term Loan under Emergency Credit Line Guarantee (ECLGS) from Federal Bank is availed as unsecured and covered under 100% Government Guarantee carry interest rate linked to Repo Rate which stood at 7.55% p.a as at the reporting date.
- d) The interest rates are reset on monthly / yearly basis. The term loans are repayable in equal monthly / quarterly / half yearly instalments at various dates and the year wise repayment is as follows:

Amount	Amount	Year
4,206.95	-	2021-22
3,096.10	4,388.79	2022-23
2,398.90	3,941.71	2023-24
1,195.53	3,064.68	2024-25
_	1,056.73	2025-26
10,897.48	12,451.91	

Note No. 21		
Provision (Non Current)		
Provision for Employee Benefits	62.91	137.69
[Refer to Note No. (42)]		



	As at 31-03-2021	(₹ in Lakhs) As at 31-03-2020
Note No. 22		
Deferred Tax Liability		
Deferred Tax Liability Tax effect on difference between book depreciation and depreciation under the Income Tax Act, 1961	3,641.63	3,767.66
Deferred Tax Asset		
Tax effect on unabsorbed depreciation under Income Tax Act, 1961	(644.10)	(953.60)
Tax effect on Provision for Bonus and Leave Encashment	(71.83)	(96.44)
MAT Credit Entitlement	(2,653.66)	(2,046.64)
Net Deferred Tax Liability	272.04	670.98
Deferred Tax Asset / Liability calculated on the unabsorbed depreciation is based of estimated depreciation Loss calculated as per the provision of the Income Tax A		essement orders &
Reconciliation of Deferred Tax Liabilities (net)		
Opening Balance as on 1 <sup>st</sup> April	670.98	1039.66
Tax Income / (Expenses) during the period recognised in Profit & Loss	208.08	(248.34)
MAT Credit Entitlement recognised in Proift and Loss / adjusted against Current Tax	(607.02)	(120.34)
Closing Balance as on 31st March	272.04	670.98
Note No. 23		
Deferred Government Grant		
Government Grants	40.05	43.39
Note No. 24		
Current Borrowings		
Secured		
Loan from Banks*	9,178.57	12,058.20
Unsecured considered good		
Loan repayable on Demand from Banks	1,000.00	2,500.00
Loan from Other Parties	0.33	0.30
Loans and Advances from Related Parties [Refer to Note No.44 (b) (ii)]	821.36	1,356.36
	11,000.26	15,914.86

- a) Loan from Banks are secured by *pari-passu* first charge on the current assets of the Company and *pari-passu* second charge on the fixed assets of the Company.
- b) Loan from Banks and Loan repayable on demand carry interest rate from 6.90% to 9.80%.
- c) The quarterly returns or statements filed by the Company with the banks or financial institutions are in agreement with the books of accounts





NOTES TO SEL AKATE LIMANOIAE STATEMENTS	1011	
		(₹ in Lakhs)
	As at	As at
	31-03-2021	31-03-2020
Note No. 25		
Trade Payables		
(i) Total Outstanding dues of micro enterprises and small enterpreises	58.90	_
(ii) Total Outstanding dues of creditors other than micro		
enterprises and small enterprises	1,371.40	1,423.73
	1,430.30	1,423.73
Terms and conditions:		
The categorization of supplier as MSME registered under The Micro, Small and 2006, has been determined based on the information available with the company as per the requirement of the Act are furnished as below:	•	·
a. (i) The principal amount remaining unpaid to any supplier at the	E9 00	
end of the financial year included in Trade payables	58.90	_
(ii) The interest due on the above	_	_
b. The amount of interest paid by the buyer in terms of Section 16 of the Act	_	_
c. The amount of the payment made to the supplier beyond the appointed day during the financial year	_	
d. The amount of interest accrued and remaining unpaid at the end of financia	- l voor	_
<del>-</del>	ıı yeai —	_
e. The amount of interest due and payable for the period of delay in making payment but without adding the interest specified under this Act	_	_
Refer to Note No 47 information about risk profile of Trade Paybles under Fir schedule.	nancial Risk Manage	ement and Ageing
Note No. 26		
Other Current Financial Liabilities		
Current Maturities of Long Term Loans	3,891.23	3,032.96
Unpaid Dividends	7.40	7.70
Ramaraju Memorial Fund	447.47	378.47
Liabilites for Other Finance	489.34	430.17
Derivatives Designated as Hedges - Foreign Exchange Forward Contract	160.81	_
	4,996.25	3,849.30
Note No. 27	<del></del>	
Provisions, Current		
Provision for Employee Benefits	269.68	187.20
Provision for Taxation for Earlier years Assessment	89.50	89.50
1 TOVISION TO TAXALION TO LANGE YEARS ASSESSINGING	359.18	276.70
	339.18 ————	2/0./0



Note No. 28         The properties of t				(₹	in Lakhs)
Note No. 28           Other Current Liabilities         114.37         29.19           Other Current Payables         345.43         190.96           Current Payables         345.43         190.96           Note No. 29         20.15           Revenue from Operation         38.829.98         10.593.36           Fabrics         15,625.88         14,458.26           Surgical Dressings         3481.77         3,674.37           Waste Cotton         353.89         582.25           Export Incentive         101.04         152.16           Job Work Charges Received         31.44         129.05           28,424.00         29,589.45           Note No. 30         36.84         168.84           Note No. 31         34.4         168.84           Note No. 31         35.89         55.88         5.91           Other Income         106.15         206.09           Rent Receipts         55.88         5.91           Dividend Income         106.15         206.09           Government Grants         3.34         3.34           Profit on sale of Investments         2,958.80            Profit on sale of Property, Plant and Equipment         6.04 </th <th></th> <th></th> <th></th> <th></th> <th></th>					
Other Current Liabilities           Statutory Liabilities Payable         114.37         29.19           Other Current Payables         345.43         190.96           Note No. 29         Revenue from Operation           Sale of Products         Varing Sale of Products           Yarn         8,829.98         10,593.36         1,593.36		•	31-03-2021	•	31-03-2020
Statutory Liabilities Payable         114.37         29.19           Other Current Payables         345.3         190.96           Note No. 29         Revenue from Operation           Sale of Products         Varin         8,829.98         10,593.36         Fabrics         15,625.88         14,458.26         Surgical Dressings         3,481.77         3,674.37         Legentral Payables         Surgical Dressings         3,481.77         3,674.37         Legentral Payables         Surgical Dressings         3,481.77         3,674.37         Legentral Payables         Surgical Dressings         3,481.77         3,674.34         29,308.24           Other operating Revenues         Export Incentive         101.04         152.16         29,308.24         Desport Incentive         101.04         152.16         102,308.24					



			(₹	in Lakhs)
		2020-21		2019-20
Note No. 32				
Cost of Materials Consumed				
Raw Materials Consumed				
Cotton, Cotton Waste, Yarn, Grey Fabrics & etc	=	12,974.01		16,852.78
Note No. 33				
Changes in Inventories of Finished Goods and Work-in-Progress				
Opening Stock				
Finished Goods	4,954.18		4,376.66	
Work-in-Progress	1,130.72	6,084.90	1,185.72	5,562.38
Closing Stock				
Finished Goods	2,101.19		4,954.18	
Work-in-Progress	941.96	3,043.15	1,130.72	6,084.90
Net (Increase) / Decrease in Stock	=	3,041.75		(522.52)
Note No. 34				
Employee Benefits				
Salaries and Wages and Bonus		2,488.62		2,818.76
Contribution to Provident and Other Funds		233.05		220.10
Staff and Labour Welfare & Training Expenses		121.65		176.72
	=	2,843.32		3,215.58
Note No. 35				
Finance Cost				
Interest on Debts and Borrowings		2,165.69		2,633.70
Exchange differences on Foreign Currency Borrowings regarded				
as on adjustment to Borrowing Cost		10.60		140.72
Interest on shortfall in payment of Advance Income-Tax	_	23.57		
	=	2,199.86		2,774.42
Note No. 36				
Depreciation and Amortization Expenses				
Depreciation of Plant ,Property and Equipment (Refer Note No.6)		1,748.38		1,656.42
Amortization of Intangible assets (Refer Note No.6)		4.29		0.70
Depreciation on Investment Properties (Refer Note No.7)		0.19		0.19
	-	1,752.86		1,657.31
	=			



(₹ in Lakhs)

			١.	,
		2020-21		2019-20
Note No. 37				
Other Expenses				
Manufacturing Expenses				
Power and Fuel	2,029.30		2,708.04	
Stores Consumption	293.18		355.20	
Packing Materials Consumption	373.41		473.80	
Job work Charges Paid	26.41		86.79	
Repairs to Buildings	108.53		70.91	
Repairs to Plant and Machinery	632.81		564.74	
Repairs - General	504.50	2.000.44	580.70	4 0 4 0 4 0
Establishment Expenses		3,968.14		4,840.18
Managing Director's Remuneration	252.82		205.72	
Rates and Taxes	62.28		107.69	
Postage and Telephone	9.46		12.52	
Printing and Stationery	8.46		13.52	
Travelling expenses	7.58		39.08	
Vehicle maintenance	70.71		74.94	
Insurance	167.84		118.72	
Directors Sitting Fees	9.45		7.40	
Rent	18.14		23.90	
Audit and Legal Expenses	26.95		29.66	
Bad Debts	5.89		_	
Corporate Social Responsibility Expenses	70.74		33.89	
Advertisement	8.29		9.38	
Bank Charges	32.31		45.59	
Covid-19 Welfare Expenses	8.34		_	
Miscellaneous Expenses	19.26	778.52	33.46	755.47
Selling Expenses				
Sales Commission	185.14		221.39	
Export Expenses	103.24		113.58	
Other Selling Expenses	125.21		165.45	
		413.59		500.42
		5,160.25		6,096.07

The details of CSR Expenditure are furnished in Annexure - II to the Directors' Report.

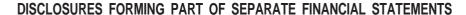


		(₹ in Lakhs)
	2020-21	2019-20
Note No. 38		
Audit Fees and Expenses		
As Auditor		
Audit fee	1.60	1.60
Tax audit fee	0.50	0.50
Scrutiniser Fee	_	0.25
In other capacity:		
Income Tax Assessment Matters	0.75	_
GST Annual Audit (2017-18, 2018-19 & 2019-20)	2.10	_
Other services (Certification fees)	0.40	0.45
Curior services (certification rees)	5.35	2.80
Note No. 39		
Income Tax		
Components of Tax Expenses  (i) Current Tax		
Charges in Profit or Loss	611.65	130.96
Charged in Other Comprehensive Income	(4.63)	(10.62)
Charged in Other Completionsive income	607.02	120.34
(ii) Deferred Tax		
Charges in Profit or Loss	(403.57)	(379.30)
Charged in Other Comprehensive Income	4.63	10.62
	(398.94)	(368.68)
Reconciliation Tax Expenses and Accounting Profit		<del></del>
Accounting Profit before Tax including OCI	3,254.81	1,188.38
Corporate Tax Rate	29.12%	29.12%
Computed Tax Expenses at India's statutory Income Tax Rate	947.80	346.06
Increase / (Reduction) in taxes on account of: Income exempt / eligible for deduction Under Chapter VI-A	(20.60)	_
Non-deductible expenses	(20.00)	
Additional allowances / deductions for tax purposes	(923.86)	(342.72)
Other exempted Items	(3.34)	(3.34)
Net effective income tax under Regular method (A)		
Income Tax Under MAT		
Accounting Profit before Income Tax	3,488.59	1,002.09
Tax rate under MAT	17.47%	16.69%
Computed Tax Expenses at India's statutory Income Tax Rate	609.53	167.27
Adjustments for Income exempt / items eligible for deduction under MAT provision	(2.51)	(46.93)
Net effective Income Tax under MAT (B)	607.02	120.34
Tax Applicable higher of (A) or (B)	607.02	120.34



		(₹ in Lakhs)
	As at	As at
	31-03-2021	31-03-2020
Deferred Tax Recognised in the Statement of Profit and Loss		
Tax effect on difference between book depreciation and		
depreciation under the Income Tax Act, 1961	(126.03)	745.54
Tax effect on unabsorbed depreciation under Income Tax Act, 1961	309.50	(380.27)
Tax effect on Provision for Bonus and Leave Encashment	24.61	(70.09)
Tax effect due to change of Tax Rate	_	(543.52)
Mat Credit Entitlement	(607.02)	(120.34)
	(398.94)	(368.68)
Note No. 40		
Commitments		
Estimated amount of contracts remaining to be executed on capital account and	d	
not provided for (net of capital advances)	NIL	NIL
Note No. 41		
Contingent Liabilities		
Guarantees given by the bankers on behalf of company	100.14	128.77
Demands / Claims not acknowledged as Debts		
in respect of matters in appeals relating to - TNVAT	8.45	8.45

- i. Income Tax Assessment have been completed upto the Accounting Year ended 31st March, 2018 i.e. AY 2018-19.
- ii. Sales Tax Assessment has been completed upto the Accounting year 2015-16. The Assessment under CST Act was completed upto the Accounting year 2017-18.
- iii. We have applied Amended Technology Upgradation Subsidy for our weaving expansion projects. Since Joint Inspection report is under process of Ministry of Textiles, we have not recognised the subsidy amount.
- iv. In respect of Electricity matters, Appeals / Writ petition are pending with TNERC / APTEL / High Court for various matters for which no provision has been made in the books of accounts to the extent of ₹ 159.49 Lakhs (PY: ₹ 159.49 Lakhs). In view of the various case laws decided in favour of the Company and in the opinion of the management, there may not be any tax liability on this matter.
- v. In respect of Sales Tax matters, appeals are pending with Deputy Commissioner (Commercial Tax Appellate) for a demand amount of ₹ 8.45 Lakhs (PY: ₹ 8.45 Lakhs) towards appeal against ITC Reversal on 100% sales to Specific Economic Zone. In view of the various case laws decided in favour of the Company and in the opinion of the management, there may not be any tax liability on this matter.





		(₹ in Lakhs)
	2020-21	2019-20
Note No. 42		
As per Ind AS 19, the disclosures pertaining to "Employee Benefits" are g	given below:	
Defined Contribution Plan:		
Employer's Contribution to Provident Fund	171.63	182.69
Employer's Contribution to Superannuation Trust Fund	20.34	22.13
Defined Benefit Plan - Gratuity		

The Gratuity payable to employees is based on the employee's service and last drawn salary at the time of leaving the services of the Company and is in accordance with the rules of the Company read with Payment of Gratuity Act 1972. This is a defined benefit plan in nature. The Company makes annual contributions to "The Ramaraju Surgical Cotton Mills Limited Employees Gratuity Fund" administered by the Trustees and managed by LIC of India, based on the Actuarial Valuation by an Independent external actuary as at the Balance Sheet date using Projected Unit Credit method. The Company has the exposure of actuarial risk such as adverse salary growth, change in demography experience, inadequate return on underlying plan assets. This may result in an increase in cost of providing these benefits to employees in future. Since the benefits are lump sum in nature, the plan is not subject to any longevity risks.

#### Details of the post retirement gratuity plan (Funded) are as follows:

#### Movements in the present value of define benefit obligation:

Opening defined Benefit Obligation	528.63	451.78
Current Service Cost	43.57	34.13
Past Service Cost	NIL	NIL
Interest Cost	32.50	32.64
Actuarial Loss	3.75	61.47
Benefits paid	(-) 79.94	(-) 51.39
Closing Defined Benefit obligation	528.51	528.63
Movement in the Present Value of Plan Assets:		
Opening Fair Value of Plan Assets	515.02	526.59
Expected Return on Plan Assets	36.29	38.50
Actuarial Loss	(-) 22.73	(-) 2.15
Employer Contribution	141.40	3.47
Benefits Paid	(-) 79.94	(-) 51.39
Closing Fair Value of Plan Assets	590.04	515.02
The amount included in the Statement of Financial position arising		
from the entity's obligation in respect of its defined benefit plans:		
Fair value of plan assets	590.04	515.02
Present value of obligation	528.51	528.63
Present value of Funded defined obligation	(-) 61.53	13.61



Cost of Defined Benefit Plan:           Current Service Cost         43.57         34.12           Interest Cost         (*) 3.79         (*) 5.86           Past Service Cost         NIL         NIL           Net Cost Recognized statement in the Income Statement         39.78         28.26           Expected return on plan assets (To the extent it does not represent an adjustment to Interest Cost)         22.73         2.15           Actuarial Loss         3.75         61.48           Net Cost recognized in the Other Comprehensive Income         26.48         63.63           Major Categories of Plan Assets:         NIL         NIL         NIL           Funds with LIC         542.51         512.48         512.48           Others         47.53         2.54           Total         590.04         515.02           Actuarial Assumptions:         NIL         NIL           Discount rate P.A.         6.97%         6.65%           Rate of escalation in salary P.A.         4.0%         4.0%           Attrition rate         0.50%         0.50%           Estimate of Expected Benefit payments         31-03-2021         31-03-2020           Year 1         20.96         14.42           Year 2         35.36<			(₹ in Lakhs)
Current Service Cost         43.57         34.12           Interest Cost         (-) 3.79         (-) 5.86           Past Service Cost         NIL         NIL           Net Cost Recognized statement in the Income Statement         39.78         28.26           Expected return on plan assets (To the extent it does not represent an adjustment to Interest Cost)         22.73         2.15           Actuarial Loss         3.75         61.48           Net Cost recognized in the Other Comprehensive Income         26.48         63.63           Major Categories of Plan Assets:         NIL         NIL         NIL           Funds with LIC         \$42.51         \$12.48         10.40           Others         47.53         2.54           Total         \$590.04         \$15.02           Actuarial Assumptions:         8.82         8.82           Discount rate P.A.         6.97%         6.65%           Rate of escalation in salary P.A.         4.00%         4.00%           Attrition rate         1.00%         0.50%         0.50%           Estimate of Expected Benefit payments         31-03-2021         31-03-2020         31-03-2020         25-44         42-24         42-24         42-24         42-24         42-24         42-24		2020-21	2019-20
Interest Cost         (-) 3.79         (-) 5.86           Past Service Cost         NIL         NIL           Net Cost Recognized statement in the Income Statement         39.78         28.26           Expected return on plan assets (To the extent it does not represent an adjustment to Interest Cost)         22.73         2.15           Actuarial Loss         3.75         61.48           Net Cost recognized in the Other Comprehensive Income         26.48         63.63           Major Categories of Plan Assets:         NIL         NIL           Coll Securities         NIL         NIL           Funds with LIC         542.51         512.48           Others         47.53         2.54           Total         590.04         515.02           Actuarial Assumptions:         8         6.67%           Total         6.97%         6.65%           Rate of escalation in salary P.A.         4.00%         4.00%           Attrition rate         6.97%         6.65%           Rate of Expected Benefit payments         9.00         5.00%           Year 1         20.96         14.42           Year 2         35.36         37.63           Year 3         36.20         25.44           Year 4 <td>Cost of Defined Benefit Plan:</td> <td></td> <td></td>	Cost of Defined Benefit Plan:		
Past Service Cost         NIL         NIL           Net Cost Recognized statement in the Income Statement         39.78         28.26           Expected return on plan assets (To the extent it does not represent an adjustment to Interest Cost)         22.73         2.15           Actuarial Loss         3.75         61.48           Net Cost recognized in the Other Comprehensive Income         26.48         63.63           Major Categories of Plan Assets:         NIL         NIL           GOI Securities         NIL         NIL           Funds with LIC         542.51         512.48           Others         47.53         2.54           Total         590.04         515.04           Others         47.53         2.54           Total Assumptions:         590.04         515.00           Discount rate P.A.         6.65%         6.65%           Rate of escalation in salary P.A.         4.00%         4.00%           Attrition rate         0.50%         0.50%           Estimate of Expected Benefit payments         31-03-2021         31-03-2020           Year 1         20.96         14.42           Year 2         35.36         37.63           Year 3         40.04         40.08	Current Service Cost	43.57	34.12
Net Cost Recognized statement in the Income Statement         39.78         28.26           Expected return on plan assets (To the extent it does not represent an adjustment to Interest Cost)         22.73         2.15           Actuarial Loss         3.75         61.48           Net Cost recognized in the Other Comprehensive Income         26.48         63.63           Major Categories of Plan Assets:         NIL         NIL           GOI Securities         NIL         NIL           Funds with LIC         542.51         512.48           Others         47.53         2.54           Total         590.04         515.02           Actuarial Assumptions:         8.697%         6.657%           Discount rate P.A.         6.97%         6.657%           Rate of escalation in salary P.A.         4.00%         4.00%           Attrition rate         0.50%         0.50%           Estimate of Expected Benefit payments         9.20         1.4.2           Year 1         20.96         14.42           Year 2         35.36         37.63           Year 3         36.20         25.44           Year 4         48.27         38.12           Year 5         4.0         40.69           Next 5 Ye	Interest Cost	(-) 3.79	(-) 5.86
Expected return on plan assets (To the extent it does not represent an adjustment to Interest Cost)         22.73         2.15           Actuarial Loss         3.75         61.48           Net Cost recognized in the Other Comprehensive Income         26.48         63.63           Major Categories of Plan Assets:         State of Cost recognized in the Other Comprehensive Income         NIL         NIL         NIL         NIL         NIL         NIL         NIL         1.01	Past Service Cost		
represent an adjustment to Interest Cost)         22.73         2.15           Actuarial Loss         3.75         61.48           Net Cost recognized in the Other Comprehensive Income         26.48         63.63           Major Categories of Plan Assets:         NIL         NIL           Funds with LIC         542.51         512.8           Others         47.53         2.54           Total         590.04         515.02           Actuarial Assumptions:           Discount rate P.A.         6.97%         6.65%           Rate of escalation in salary P.A.         4.00%         4.00%           Attrition rate         0.50%         0.50%           Estimate of Expected Benefit payments         31-03-2021         31-03-2020           Year 1         20.96         14.42           Year 2         35.36         37.63           Year 3         36.20         25.44           Year 4         48.27         38.12           Year 5         44.69         63.95           Next 5 Years         285.99         285.99           Quantitative Sensitivity Analysis for Significant Assumptions         40.46         40.83           0.50% Increase in Discount Rate         40.46         40.85 <td>•</td> <td><u>39.78</u></td> <td><u>28.26</u></td>	•	<u>39.78</u>	<u>28.26</u>
Actuarial Loss         3.75         61.48           Net Cost recognized in the Other Comprehensive Income         26.48         63.63           Major Categories of Plan Assets:         NIL         NIL           GOI Securities         NIL         NIL           Funds with LIC         542.51         512.48           Others         47.53         2.54           Total         590.04         515.02           Actuarial Assumptions:         8.97%         6.65%           Discount rate P.A.         6.97%         6.65%           Rate of escalation in salary P.A.         4.00%         4.00%           Attrition rate         0.50%         0.50%           Particulars         31-03-2021         31-03-2020           Year 1         20.96         14.42           Year 2         35.36         37.63           Year 3         36.20         25.44           Year 4         48.27         38.12           Year 5         44.69         63.95           Next 5 Years         285.89         268.13           Cuantitative Sensitivity Analysis for Significant Assumptions         40.46         40.83           0.50% Increase in Discount Rate         40.46         40.85 <tr< td=""><td></td><td></td><td></td></tr<>			
Net Cost recognized in the Other Comprehensive Income         26.48         63.63           Major Categories of Plan Assets:         Signature of Plan Assets:         Signature of Plan Assets:           GOI Securities         NIL         NIL           Funds with LIC         542.51         512.48           Others         47.53         2.54           Total         590.04         515.02           Actuarial Assumptions:           Discount rate P.A.         6.97%         6.65%           Rate of escalation in salary P.A.         4.00%         4.00%           Attrition rate         0.50%         0.50%           Estimate of Expected Benefit payments         31-03-2021         31-03-2020           Year 1         20.96         14.42           Year 2         35.36         37.63           Year 3         36.20         25.44           Year 4         48.27         38.12           Year 5         44.69         63.95           Next 5 Years         285.89         268.13           Outsitative Sensitivity Analysis for Significant Assumptions         40.46         40.83           0.50% Increase in Discount Rate         45.74         46.59           0.50% Increase in Discount Rate <td< td=""><td></td><td></td><td></td></td<>			
Major Categories of Plan Assets:           GOI Securities         NIL         NIL           Funds with LIC         542.51         512.48           Others         47.53         2.54           Total         590.04         515.02           Actuarial Assumptions:           Discount rate P.A.         6.97%         6.65%           Rate of escalation in salary P.A.         4.00%         4.00%           Attrition rate         0.50%         0.50%           Estimate of Expected Benefit payments         31-03-2021         31-03-2020           Year 1         20.96         14.42           Year 2         35.36         37.63           Year 3         36.20         25.44           Year 4         48.27         38.12           Year 5         44.69         63.95           Next 5 Years         285.89         268.13           Quantitative Sensitivity Analysis for Significant Assumptions         40.46         40.83           0.50% Increase in Discount Rate         40.46         40.85           0.50% Increase in Discount Rate         45.74         46.59           0.50% Increase in Salary Growth Rate         45.64         45.83		<u> </u>	
GOI Securities         NIL Funds with LIC         NIL State S	Net Cost recognized in the Other Comprehensive Income	<u> 26.48</u>	<u>63.63</u>
Funds with LIC         542.51         512.48           Others         47.53         2.54           Total         590.04         515.02           Actuarial Assumptions:           Discount rate P.A.         6.97%         6.65%           Rate of escalation in salary P.A.         4.00%         4.00%           Attrition rate         0.50%         0.50%           Estimate of Expected Benefit payments         31-03-2021         31-03-2020           Year 1         20.96         14.42           Year 2         35.36         37.63           Year 3         36.20         25.44           Year 4         48.27         38.12           Year 5         44.69         63.95           Next 5 Years         285.89         268.13           Quantitative Sensitivity Analysis for Significant Assumptions         40.46         40.83           0.50% Increase in Discount Rate         40.46         40.83           0.50% Increase in Salary Growth Rate         45.74         46.59			
Others         47.53         2.54           Total         590.04         515.02           Actuarial Assumptions:           Discount rate P.A.         6.97%         6.65%           Rate of escalation in salary P.A.         4.00%         4.00%           Attrition rate         0.50%         0.50%           Estimate of Expected Benefit payments         31-03-2021         31-03-2020           Year 1         20.96         14.42           Year 2         35.36         37.63           Year 3         36.20         25.44           Year 4         48.27         38.12           Year 5         44.69         63.95           Next 5 Years         285.89         268.13           Quantitative Sensitivity Analysis for Significant Assumptions         40.46         40.83           0.50% Increase in Discount Rate         40.46         40.83           0.50% Increase in Discount Rate         45.74         46.59           0.50% Increase in Salary Growth Rate         45.83         46.67		NIL	NIL
Total         590.04         515.02           Actuarial Assumptions:           Discount rate P.A.         6.97%         6.65%           Rate of escalation in salary P.A.         4.00%         4.00%           Attrition rate         0.50%         0.50%           Estimate of Expected Benefit payments           Particulars         31-03-2021         31-03-2020           Year 1         20.96         14.42           Year 2         35.36         37.63           Year 3         36.20         25.44           Year 4         48.27         38.12           Year 5         44.69         63.95           Next 5 Years         285.89         268.13           Quantitative Sensitivity Analysis for Significant Assumptions           0.50% Increase in Discount Rate         40.46         40.83           0.50% Increase in Discount Rate         45.74         46.59           0.50% Increase in Salary Growth Rate         45.83         46.67			
Actuarial Assumptions:           Discount rate P.A.         6.97%         6.65%           Rate of escalation in salary P.A.         4.00%         4.00%           Attrition rate         0.50%         0.50%           Estimate of Expected Benefit payments           Particulars         31-03-2021         31-03-2020           Year 1         20.96         14.42           Year 2         35.36         37.63           Year 3         36.20         25.44           Year 4         48.27         38.12           Year 5         44.69         63.95           Next 5 Years         285.89         268.13           Quantitative Sensitivity Analysis for Significant Assumptions           0.50% Increase in Discount Rate         40.46         40.83           0.50% Decrease in Discount Rate         45.74         46.59           0.50% Increase in Salary Growth Rate         45.83         46.67			
Discount rate P.A.         6.97%         6.65%           Rate of escalation in salary P.A.         4.00%         4.00%           Attrition rate         0.50%         0.50%           Estimate of Expected Benefit payments           Particulars         31-03-2021         31-03-2020           Year 1         20.96         14.42           Year 2         35.36         37.63           Year 3         36.20         25.44           Year 4         48.27         38.12           Year 5         44.69         63.95           Next 5 Years         285.89         268.13           Quantitative Sensitivity Analysis for Significant Assumptions           0.50% Increase in Discount Rate         40.46         40.83           0.50% Decrease in Discount Rate         45.74         46.59           0.50% Increase in Salary Growth Rate         45.83         46.67	Total	590.04	515.02
Rate of escalation in salary P.A.       4.00%       4.00%         Attrition rate       0.50%       0.50%         Estimate of Expected Benefit payments         Particulars       31-03-2021       31-03-2020         Year 1       20.96       14.42         Year 2       35.36       37.63         Year 3       36.20       25.44         Year 4       48.27       38.12         Year 5       44.69       63.95         Next 5 Years       285.89       268.13         Quantitative Sensitivity Analysis for Significant Assumptions         0.50% Increase in Discount Rate       40.46       40.83         0.50% Decrease in Discount Rate       45.74       46.59         0.50% Increase in Salary Growth Rate       45.83       46.67	Actuarial Assumptions:		
Attrition rate       0.50%       0.50%         Estimate of Expected Benefit payments         Particulars       31-03-2021       31-03-2020         Year 1       20.96       14.42         Year 2       35.36       37.63         Year 3       36.20       25.44         Year 4       48.27       38.12         Year 5       44.69       63.95         Next 5 Years       268.13         Quantitative Sensitivity Analysis for Significant Assumptions         0.50% Increase in Discount Rate       40.46       40.46         0.50% Decrease in Discount Rate       45.74       46.59         0.50% Increase in Salary Growth Rate       45.83       46.67	Discount rate P.A.	6.97%	6.65%
Estimate of Expected Benefit payments           Particulars         31-03-2021         31-03-2020           Year 1         20.96         14.42           Year 2         35.36         37.63           Year 3         36.20         25.44           Year 4         48.27         38.12           Year 5         44.69         63.95           Next 5 Years         285.89         268.13           Quantitative Sensitivity Analysis for Significant Assumptions         40.46         40.83           0.50% Increase in Discount Rate         40.46         40.83           0.50% Decrease in Discount Rate         45.74         46.59           0.50% Increase in Salary Growth Rate         45.83         46.67	Rate of escalation in salary P.A.	4.00%	4.00%
Particulars         31-03-2021         31-03-2020           Year 1         20.96         14.42           Year 2         35.36         37.63           Year 3         36.20         25.44           Year 4         48.27         38.12           Year 5         44.69         63.95           Next 5 Years         285.89         268.13           Quantitative Sensitivity Analysis for Significant Assumptions         40.46         40.83           0.50% Increase in Discount Rate         45.74         46.59           0.50% Increase in Salary Growth Rate         45.83         46.67		0.50%	0.50%
Year 1       20.96       14.42         Year 2       35.36       37.63         Year 3       36.20       25.44         Year 4       48.27       38.12         Year 5       44.69       63.95         Next 5 Years       285.89       268.13         Quantitative Sensitivity Analysis for Significant Assumptions       40.46       40.83         0.50% Increase in Discount Rate       45.74       46.59         0.50% Increase in Salary Growth Rate       45.83       46.67	Estimate of Expected Benefit payments		
Year 2       35.36       37.63         Year 3       36.20       25.44         Year 4       48.27       38.12         Year 5       44.69       63.95         Next 5 Years       285.89       268.13         Quantitative Sensitivity Analysis for Significant Assumptions       40.46       40.83         0.50% Increase in Discount Rate       40.46       45.74       46.59         0.50% Increase in Salary Growth Rate       45.83       46.67	Particulars	31-03-2021	31-03-2020
Year 3       36.20       25.44         Year 4       48.27       38.12         Year 5       44.69       63.95         Next 5 Years       285.89       268.13         Quantitative Sensitivity Analysis for Significant Assumptions         0.50% Increase in Discount Rate       40.46       40.83         0.50% Decrease in Discount Rate       45.74       46.59         0.50% Increase in Salary Growth Rate       45.83       46.67	Year 1	20.96	14.42
Year 4       48.27       38.12         Year 5       44.69       63.95         Next 5 Years       285.89       268.13         Quantitative Sensitivity Analysis for Significant Assumptions         0.50% Increase in Discount Rate       40.46       40.83         0.50% Decrease in Discount Rate       45.74       46.59         0.50% Increase in Salary Growth Rate       45.83       46.67	Year 2	35.36	37.63
Year 5       44.69       63.95         Next 5 Years       285.89       268.13         Quantitative Sensitivity Analysis for Significant Assumptions         0.50% Increase in Discount Rate       40.46       40.83         0.50% Decrease in Discount Rate       45.74       46.59         0.50% Increase in Salary Growth Rate       45.83       46.67	Year 3	36.20	25.44
Next 5 Years         285.89         268.13           Quantitative Sensitivity Analysis for Significant Assumptions           0.50% Increase in Discount Rate         40.46         40.83           0.50% Decrease in Discount Rate         45.74         46.59           0.50% Increase in Salary Growth Rate         45.83         46.67	Year 4	48.27	38.12
Quantitative Sensitivity Analysis for Significant Assumptions0.50% Increase in Discount Rate40.4640.830.50% Decrease in Discount Rate45.7446.590.50% Increase in Salary Growth Rate45.8346.67	Year 5	44.69	63.95
0.50% Increase in Discount Rate       40.46       40.83         0.50% Decrease in Discount Rate       45.74       46.59         0.50% Increase in Salary Growth Rate       45.83       46.67	Next 5 Years	285.89	268.13
0.50% Decrease in Discount Rate       45.74       46.59         0.50% Increase in Salary Growth Rate       45.83       46.67	Quantitative Sensitivity Analysis for Significant Assumptions		
0.50% Increase in Salary Growth Rate 45.83 46.67	0.50% Increase in Discount Rate	40.46	40.83
•	0.50% Decrease in Discount Rate	45.74	46.59
0.50% Decrease in Salary Growth Rate 40.36 40.74	0.50% Increase in Salary Growth Rate	45.83	46.67
	0.50% Decrease in Salary Growth Rate	40.36	40.74

The above sensitivity analysis is based on a change in an assumption while holding all other assumptions constant. When calculating the sensitivity of the defined benefit obligation to significant acturial assumptions same method (Projected unit credit method) has been applied as when calculating the defined benefit obligation recognised with in the Balance Sheet.





		(₹ in Lakhs)
	31-03-2021	31-03-2020
Details of Leave Encashment Plan (Unfunded) are as follows:		
Reconcilation of Opening and Closing Balances of Present Value o	f Obligations:	
As at the Beginning of the year	134.86	115.80
Current Service Cost	18.20	14.39
Interest Cost	7.80	7.81
Actuarial (Gain) / Loss	(-) 54.89	24.46
Benefits paid	(-) 35.06	(-) 27.60
As at the End of the year	<u>70.91</u>	134.86
Movement in the Present Value of Plan Assets:		
Opening fair value of plan assets	NIL	NIL
Expected return on plan assets	NIL	NIL
Actuarial Gain / (Loss)	NIL	NIL
Employer Contribution	35.06	27.60
Benefits paid	(-) 35.06	(-) 27.60
Closing fair value of plan assets	NIL	NIL
Actual Return of Plan Assets:		
Expected Return of Plan Assets	NIL	NIL
Actuarial Gain / (Loss) on Plan Assets	NIL	NIL
Actual Return on Plan Assets	NIL	NIL
Reconcilation of Fair Value of Assets & Obligations:		
Fair value of plan assets	NIL	NIL
Present value of obligation	70.91	134.86
Difference amount Recognized in Balance Sheet	70.91	134.86
Cost of Defined Benefit Plan:		
Current Service Cost	18.20	14.39
Interest Cost	7.80	7.81
Actuarial (Gain) / Loss	(-) 54.89	24.46
Net Cost recognized in the Income Statement	(-) 28.89	46.66
Major Categories of Plan Assets:		
GOI Securities	NIL	NIL
Funds with LIC	NIL	NIL
Bank balance	NIL	NIL
Total	NIL	NIL
Actuarial Assumptions:		
Discount rate p.a	6.65%	6.65%
Rate of escalation in salary p.a.	4.00%	4.00%
Attrition rate	0.50%	0.50%



	31-03-2021	<b>(₹ in Lakhs)</b> 31-03-2020
Estimate of Expected Benefit Payments		
Year 1	2.59	4.98
Year 2	7.79	5.79
Year 3	3.43	10.01
Year 4	6.08	5.44
Year 5	2.73	8.69
Next 5 Years	34.21	55.76
Quantitative Sensitivity Analysis for Significant Assumptions		
0.50% Increase in Discount Rate	13.82	17.19
0.50% Decrease in Discount Rate	15.40	19.31
0.50% Increase in Salary Growth Rate	15.42	19.34
0.50% Decrease in Salary Growth Rate	13.79	17.16

The above sensitivity analysis is based on a change in an assumption while holding all other assumptions constant. When calculating the sensitivity of the defined benefit obligation as significant actuarial assumptions the same method (Projected unit credit method) has been applied as when calculating the defined benefit obligation recognised with in the Balance Sheet.

#### Note No. 43

_			<b>~</b> :
<b>⊢</b> ⊃	rninac	nor	Share
	i ili ius	וסטו	SHALE

Net Profit after tax (₹ in Lakhs) (A)	3,280.51	1,250.43
Weighted average number of Equity shares [In Lakhs] (B)	39.47	39.47
Nominal value per equity share (in ₹)	10.00	10.00
Basic & Diluted Earnings per share (A)/(B) (in ₹)	83.12	31.68



#### Note No. 44

#### Related Party Transactions

Information on names of Related parties and nature of Relationship as required by Ind AS 24 on Related party disclosures for the year ended 31st March, 2021:

### i. Subsidiary Companies

Name of the Company	Country of	% of Shareholding as at	
Name of the Company	Incorporation	31-03-2021	31-03-2020
M/s. Madras Chipboard Limited	India	64.68	_

#### ii. Associate Companies

Name of the Company	Country of	% of Shareholding as at		
Name of the Company	Incorporation	31-03-2021	31-03-2020	
M/s. The Ramco Cements Limited	India	1.40	1.54	
M/s. Ramco Industries Limited	India	0.16	0.16	
M/s. Ramco Systems Limited	India	0.04	0.04	
M/s. Rajapalayam Mills Limited	India	1.83	1.83	
M/s. Sri Vishnu Shankar Mill Limited	India	0.75	0.75	
M/s. Sri Harini Textiles Limited	India	49.67	49.67	
M/s. Shri Harini Media Limited	India	2.65	2.65	

### iii. Key Managerial Personnel (including KMP under Companies Act, 2013)

Name of the Key Management Personnel	Designation
Shri P.R. Venketrama Raja	Chairman
Smt. Nalina Ramalakshmi	Managing Director
Shri N.R.K. Ramkumar Raja	Managing Director
Dr. M. Karunakaran	Nominee Director
Shri N.K. Shrikantan Raja	Non-Executive Director
Shri P.J. Alaga Raja	Independent Director
Justice Shri P.P.S. Janarthana Raja	Independent Director
Shri V. Santhanaraman	Independent Director
Shri P.J. Ramkumar Rajha	Independent Director
Shri P.A.B Raju	Independent Director
Shri N. Vijay Gopal	Chief Financial Officer
Shri A. Emarajan*	EX. Company Secretary
Shri Walter Vasanth P J **	Company Secretary

<sup>\*</sup>Resigned w.e.f 12-01-2021

<sup>\*\*</sup>Appointed w.e.f 15-01-2021

#### iv. Relatives of Key Managerial Personnel

Name of the Relative of KMP	Relationship
Smt. R. Sudarsanam	Mother of Shri P.R.Venketrama Raja
Smt. Saradha Deepa	Sister of Shri P.R. Venketrama Raja
Smt. P.V. Nirmala	Spouse of Shri P.R. Venketrama Raja
Shri P.V. Abhinav Ramasubramaniam Raja	Son of Shri P.R. Venketrama Raja
Smt. B. Sri Sandhya Raju	Daughter of Shri P.R. Venketrama Raja
Shri N.K. Ramasuwamy Raja	Brother of Shri N.R.K. Ramkumar Raja
Shri N.R.K. Venkatesh Raja	Brother of Shri N.R.K. Ramkumar Raja
Smt. P.S. Ramani Devi	Sister of Shri N.R.K. Ramkumar Raja

#### v. Companies over which KMP/Relatives of KMP exercise significant influence

M/s. Sandhya Spinning Mill Limited

M/s. Rajapalayam Textile Limited

M/s. Ramco Windfarms Limited

M/s. N.R.K. Infra System Private Limited

M/s. Vinvent Chemilab Private Limited

M/s. Digvijai Polytex Private Limited

#### vi. Employee Benefit Funds where control exists

The Ramaraju Surgical Cotton Mills Limited Officers' Superannuation Trust Fund

The Ramaraju Surgical Cotton Mills Limited Employees' Gratuity Fund

#### vii. Other entities over which there is a significant influence

M/s. P.A.C.R. Sethuramammal Charity Trust

M/s. N.R.K. Distribution Services

M/s. Gowrihouse Metal Works LLP

M/s. Gowrilakshmi Screws

Smt. Lingammal Ramaraju Shastra Prathishta Trust

P.A.C. Ramasamy Raja Education Charity Trust

Disclosure in respect of Related Party Transactions (excluding Reimbursements) during the year and outstanding balances including commitments as at the reporting date:

## a. Transactions during the year at Arm's length basis or its equivalent

Name of the Deleted name	Value	
Name of the Related party	2020-21	2019-20
Goods Supplied / Services rendered		
Associates		
M/s. Rajapalayam Mills Limited	564.70	223.12
M/s. Ramco Industries Limited	522.90	600.07
M/s. The Ramco Cements Limited	0.10	0.43
M/s. Sri Vishnu Shankar Mill Limited	353.40	19.23
M/s. Sri Harini Textiles Limited	1,407.81	2,650.44



	Name of the Deleted works	V	`
	Name of the Related party	2020-21	2019-20
	Companies over which KMP / Relative of KMP exercise significant Influence		
	M/s. Sandhya Spinning Mill Limited	366.34	176.15
	M/s. Rajapalayam Textile Limited	45.01	1.99
	M/s. Digvijai Polytex Private Limited	0.34	0.19
	Other entities over which there is a significant influence		
	M/s. Gowrihouse Metal Works LLP	0.20	0.15
i.	Sale of Fixed Assets		
	Associates		
	M/s. Rajapalayam Mills Limited	NIL	62.60
	M/s. Sri Vishnu Shankar Mill Limited	0.15	14.26
	Companies over which KMP / Relative of KMP exercise significant Influence		
	M/s. Rajapalayam Textile Limited	NIL	135.94
ii.	Cost of Goods & Services Purchased / Availed		
	Subsidiary		
	M/s. Madars Chipboard Limited	1.02	NIL
	Associates		
	M/s. The Ramco Cements Limited	4.68	5.59
	M/s. Ramco Industries Limited	472.29	368.00
	M/s. Ramco Systems Limited	21.28	23.74
	M/s. Rajapalayam Mills Limited	483.28	1087.88
	M/s. Sri Vishnu Shankar Mill Limited	759.92	452.11
	M/s. Shri Harini Media Limited	4.04	5.51
	M/s. Sri Harini Textiles Limited	17.27	NIL
	Companies over which KMP / Relative of KMP exercise significant Influence		
	M/s. Ramco Windfarms Limited	281.73	310.08
	M/s. Sandhya Spinning Mill Limited	928.89	762.00
	M/s. Rajapalayam Textile Limited	324.84	559.72
	M/s. N.R.K. Infra Systems Private Limited	5.85	7.08
	M/s. Vinvent Chemilab Private Limited	0.40	1.36
	Other entities over which there is a significant influence		
	M/s. P.A.C.R. Sethuramammal Charity Trust	15.24	13.99
	M/s. P.A.C. Ramasamy Raja Centenary Trust	10.26	NIL
	M/s. N.R.K. Distribution Services	62.97	64.60
	M/s. Gowrihouse Metal Works LLP	0.05	0.03



		<u> </u>	alue
	Name of the Related party	2020-21	2019-20
iv.	Purchase of Fixed Assets		
	Associates		
	M/s. Rajapalayam Mills Limited	NIL	0.15
	M/s. Ramco Industries Limited	NIL	18.22
	M/s. Sri Vishnu Shankar Mill Limited	NIL	19.48
	M/s. Sri Harini Textiles Limited	0.17	NIL
	Companies over which KMP / Relative of KMP exercise significant Influence	е	
	M/s. Sandhya Spinning Mill Limited	NIL	6.71
٧.	Leasing Arrangements - Rent Paid / (Received)		
	Key Managerial Personnel		
	Smt. Nalina Ramalakshmi	0.72	0.72
	Associates		
	M/s. Sri Harini Textiles Limited	(55.76)	(55.76
/i.	Dividend Paid		
	Key Managerial Personnel		
	Shri P.R. Venketrama Raja	0.03	NIL
	Smt. Nalina Ramalakshmi	7.46	NIL
	Shri N.R.K. Ramkumar Raja	0.87	NIL
	Associates		
	M/s. Rajapalayam Mills Limited	0.02	NIL
	M/s. Sri Vishnu Shankar Mill Limited	0.01	NIL
	Relatives of Key Management Personnel		
	Smt. R. Sudarsanam	0.05	NIL
	Smt. Saradha Deepa	0.05	NIL
	Shri N.K. Ramasuwamy Raja	0.06	NIL
	Shri N.K. Shrikantan Raja	0.06	NIL
	Shri N.R.K. Venkatesh Raja	0.10	NIL
	Smt P.S. Ramani Devi	0.07	NIL
∕ii.	Dividend Received		
	Associates		
	M/s. The Ramco Cements Limited	103.44	199.32
	M/s. Ramco Industries Limited	1.36	1.36
	M/s. Rajapalayam Mills Limited	1.35	5.41



Name of the Related party		alue
	2020-21	2019-20
i. Purchase of Equity Instruments		
Relatives of Key Managerial Personnel		
Shri N.K. Shrikantan Raja	78.91	NIL
Shri P.J. Ramkumar Rajha	4.93	NIL
Shri N.K. Ramasuwami Raja	657.78	NIL
Shri N.R.K. Venkatesh Raja	141.70	NIL
Shri N.R.K. Ramkumar Raja	125.76	NIL
Smt. P.S. Ramani Devi	59.89	NIL
Shri N.S. Krishnama Raja	66.65	NIL
Smt. B. Annaphurni	38.64	NIL
Sale of Equity Instruments		
Associates		
M/s. Ramco Industries Limited	2,967.94	NIL
Interest Paid / (Received)		
Key Managerial Personnel		
Smt. Nalina Ramalakshmi	86.90	140.41
Shri N.R.K. Ramkumar Raja	8.15	15.41
Associates		
M/s. Sri Harini Textiles Limited	(1.05)	(1.10)
Director's Sitting Fees		
Key Management Personnel		
Shri P.R. Venketrama Raja	0.85	0.55
Smt. Nalina Ramalakshmi	0.80	0.50
Shri N.R.K. Ramkumar Raja	0.80	0.75
Shri N.K. Shrikantan Raja	1.20	1.10
Shri P.J. Alaga Raja	1.15	0.95
Justice Shri P.P.S. Janarthana Raja	1.05	0.85
Shri V. Santhanaraman	0.95	0.65
Shri P.J. Ramkumar Rajha	1.25	1.10
Dr. M. Karunakaran	0.60	0.30
Shri P.A.B. Raju	0.80	0.65

₹	in	Lakhs)
-1.		

2019-20
135.90
135.90
69.82
26.18
10.47
8.51
Nil
22.13
NIL
(1,670.83)
(244.50)
10.00
2.05
1.00
3.16

b.



			(₹ in Lakhs)
	Name of the Related party	,	Value
	Hame of the Related party	2020-21	2019-20
Out	standing balance including commitments		
i.	Loans and Advances		
	Companies over which KMP / Relative of KMP		
	exercise significant Influence		
	M/s. Sri Harini Textiles Limited	NIL	10.00
ii.	Borrowings		
	Key Managerial Personnel		
	Smt. Nalina Ramalakshmi	(731.86)	(1,277.86)
	Shri. N.R.K. Ramkumar Raja	(89.50)	(78.50)
iii.	Outstanding balance on supply of goods / services		
	Associates		
	M/s. Sri Harini Textiles Limited	2,884.54	2,495.71
iv.	Security Deposit paid by virtue of Joint Ownership		
	of shares with APGPCL		
	Associates		
	M/s. The Ramco Cements Limited	11.50	11.50

# c. Disclosure of Key Management Personnel compensation in total and for each of the following categories:

Particulars	31-03-2021	31-03-2020
Short - Term Benefits <sup>(1)</sup>	298.99	232.08
Defined Contribution Plan (2)	18.08	20.05
Defined Benefit Plan / Other Long-Term Benefits <sup>(3)</sup>	NIL	NIL
Total	317.07	252.13

- 1. It includes bonus, sitting fees, and value of perquisites.
- 2. It includes contribution to Provident fund and Superannuation fund.
- 3. As the liability for gratuity and compensated absences are provided on actuarial basis for the Company as a whole, amounts accrued pertaining to key managerial personnel are not included above.

THE RAMARAJU
SURGICAL COTTON
MILLS LIMITED

45. Segment Information for the year ended 31st March, 2021

(₹ in lakhs)

	Toy	Tovtilos	Surgical	-	Windmill Dower	Dower		Total
Particulars –	31-Mar-2021	31-Mar-2020	31-Mar-2021	31-Mar-2020	31-Mar-2021	31-Mar-2020	31-Mar-2021	31-Mar-2020
REVENUE	74 000 04	26 964 02	2 524 07	2 727 61			20 404 04	20 580 44
Inter Segment Sale	616.11	675.31	10.130,0	0.70	848.35	880.73	1,464.46	1,556.04
Total Sales	25,519.05	26,527.24	3,521.07	3,737.51	848.35	880.73	29,888.47	31,145.48
Other Income	67.51	1,831.03	1.72	0.78	•	1	69.23	1,831.81
Total Revenue	25,586.56	28,358.27	3,522.78	3,738.29	848.35	880.73	29,957.69	32,977.29
RESULT								
Segment Result	1,917.34	2,443.12	779.58	460.39	466.70	498.07	3,163.62	3,401.58
Unallocated Income							3,064.95	206.09
Unallocated Expenses							632.58	
Operating Profit							5,595.99	3,607.67
Interest Expenses							2,199.86	2,774.42
Interest Income							92.46	168.84
Provision for Taxation								
Current Tax							607.02	120.34
Deferred Tax							208.08	( 248.34)
MAT Credit entitilement							( 607.02)	(120.34)
Income Tax related to earlier Years								
Profit from ordinary activities							3,280.51	1,250.43
Other Comprehensive Income							( 26.49)	( 63.63)
Fair Value Gain on Equity Instruments							0.79	1.58
Net Profit							3,254.81	1,188.38
OTHER INFORMATION								
Segment Assets	34,559.46	36,372.92	1,828.08	1,964.46	1,526.23	1,670.12	37,913.77	40,007.50
Unallocated Assets							3,945.05	1,110.98
Total Assets	34,559.46	36,372.92	1,828.08	1,964.46	1,526.23	1,670.12	41,858.82	41,118.48
Segment Liabilities	30,640.29	30,041.18	466.76	3,560.61	1	1	31,107.05	33,601.79
Unallocated Liabilities							-	-
Total Liabilities	30,640.29	30,041.18	466.76	3,560.61	•	•	31,107.05	33,601.79
Capital Expenditure	128.89	2,233.00	24.67	758.16	1	1	153.56	2,991.16
Unallocated Capital Expenditure							•	•
Depreciation	1,524.15	1,432.02	87.42	81.39	141.29	143.90	1,752.86	1,657.31
Unallocated Depreciation Expenditure								
Non-Cash expenses omer man Depredation	•	•	•	1	•	•	•	•



# THE RAMARAJU SURGICAL COTTON MILLS LIMITED

### Note No. 46

Disclosure of Fair Value Measurements

The fair values of financial assets and liabilities are determined at the amount at which the instrument could be exchanged in a current transaction between willing parties, other than in a forced or liquidation sale. Fair value of cash and short-term deposits, trade and other short term receivables, trade payables, other current liabilities, short term loans from banks and other financial instruments approximate their carrying amounts largely due to their short term maturities of these instruments.

Financial Instruments by category

(₹. in Lakhs)

Particulars	Amortised Cost	FVTPL	FVTOCI	Carrying Amount	Fair Value
As at 31-03-2021					
Financial Assets					
Investments In Preference Shares	840.00	_	_	840.00	840.00
Other Investments	_	_	13.80	13.80	13.80
Trade Receivables	7,592.35	_	_	7,592.35	7,592.35
Cash and Cash Equivalents	232.79	_	_	232.79	232.79
Bank Balance other than					
Cash and Cash Equivalents	7.40	_	_	7.40	7.40
Other Financial Assets	1,416.64	_	_	1,416.64	1,416.64
Financial Liabilities					
Borrowings	11,000.26	_	_	11,000.26	11,000.26
Trade Payables	1,430.30	_	_	1,430.30	1,430.30
Other Financial Liabilities	4,835.44	160.81	_	4,996.25	4,996.25
As at 31-03-2020					
Financial Assets					
Investments In Preference Shares	840.00	_	_	840.00	840.00
Other Investments	_	_	14.77	14.77	14.77
Trade Receivables	5,577.25	_	_	5,577.25	5,577.25
Cash and Cash Equivalents	167.50	_	_	167.50	167.50
Bank Balance other than					
Cash and Cash Equivalents	7.70	_	_	7.70	7.70
Other Financial Assets	117.00	_	_	117.00	117.00
Financial Liabilities					
Borrowings	15,914.86	_	_	15,914.86	15,914.86
Trade Payables	1,423.73	_	_	1,423.73	1,423.73
Other Financial Liabilities	3,849.30	_	_	3,849.30	3,849.30



### Fair value hierarchy

The Company uses the following hierarchy for determining and disclosing the fair value of financial instruments by valuation technique:

Level 1 : Quoted (Unadjusted) prices in active markets for identical assets or liabilities

Level 2 : Other techniques for which all inputs which have a significant effect on the recorded fair value are observable, either directly or indirectly.

Level 3: Techniques which use inputs that have a significant effect on the recorded fair value that are not based on observable market data.

The details of financial instruments that are measured at fair value on recurring basis are given below:

(₹ in Lakhs)

Particulars	Level 1	Level 2	Level 3	Total
Financial Instruments at FVTOCI				
Investment in unlisted securities				
As at 31-03-2021	_	_	13.80	13.80
As at 31-03-2020	_	_	14.77	14.77
Financial Instruments at FVTPL				
Foreign Exchange forward contracts				
As at 31-03-2021	_	160.81	_	160.81
As at 31-03-2020	_	_	_	_

### Valuation techniques used to determine the fair value

The significant inputs used in the fair value measurement categorized within the fair value hierarchy are given below:

Nature of Financial Instrument	Valuation Technique	Remarks
Investment in Listed securities / Mutual Funds	Market Value	Closing Price as at reporting date in Stock Exchange.
Investment in Unlisted securities	Adjusted Net Assets	Net Assets value as per Balance Sheet of respective Companies as at reporting date.
Foreign exchange forward contracts	Mark to Market	Based on MTM valuations provided by the Banker

### Note No. 47

### Financial Risk Management

The Board of Directors (BOD) has overall responsibility for the establishment and oversight of the Company's risk management framework and thus established a risk management policy to identify and analyse the risk faced by the Company. Risk Management systems are reviewed by the BOD periodically to reflect changes in market conditions and the Company's activities. The Company through its training and management standards and procedures develop a disciplined and constructive control environment in which all employees understand their roles and obligations. The Audit Committee oversees how management monitors compliance with the Company's risk management policies and procedures, and reviews the risk management framework. The Audit committee is assisted in the oversight role by Internal Audit. Internal Audit undertakes reviews of the risk management controls and procedures, the results of which are reported to the Audit Committee.



### The Company has the following financial risks:

Categories of Risk	Nature of Risk
Credit Risk	Receivables
	Financial Instruments and Cash deposits
Liquidity Risk	Fund Management
Market Risk	Foreign Currency Risk
	Cash flow and fair value interest rate risk

The Board of Directors regularly reviews these risks and approves the risk management policies, which covers the management of these risks:

### Credit Risk

Credit Risk is the risk of financial loss to the Company if the customer or counterparty to the financial instruments fails to meet its contractual obligations and arises principally from the Company's receivables, treasury operations and other operations that are in the nature of lease.

### Receivables

The Company's exposure to credit risk is influenced mainly by the individual characteristic of each customer. The Company extends credit to its customers in the normal course of business by considering the factors such as financial reliability of customers. The Company evaluates the concentration of the risk with respect to trade receivables as low, as its customers are located in several jurisdictions and operate in largely independent markets. In case of Corporate / Export Customer, credit risks are mitigated by way of enforceable securities. However, unsecured credits are extended based on creditworthiness of the customers on case to case basis.

Trade receivables are written off when there is no reasonable expectation of recovery, such as a debtor declaring bankruptcy or failing to engage in a repayment plan with the company and where there is a probability of default, the company creates a provision based on Expected Credit Loss for trade receivables under simplified approach as below:

### (₹ in Lakhs)

As at 31-03-2021	Due less than 45 days	46 to 90 days	More than 90 days	Total
Gross carrying amount	3,624.21	1,162.06	2,806.08	7,592.35
Expected Loss Rate	0%	0%	0%	0%
Expected Credit Losses	0%	0%	0%	0%
Carrying amount of trade receivables net of impairment	3,624.21	1,162.06	2,806.08	7,592.35

### (₹ in Lakhs)

As at 31-03-2020	Due less than 45 days	46 to 90 days	More than 90 days	Total
Gross carrying amount	2,435.51	963.71	2,178.03	5,577.25
Expected Loss Rate	0%	0%	0%	0%
Expected Credit Losses	0%	0%	0%	0%
Carrying amount of trade receivables net of impairment	2,435.51	963.71	2,178.03	5,577.25

### Financial Instruments and Cash Deposits

Investments of surplus funds are made only with the approved counterparties. The Company is presently exposed to counter party risk relating to short term and medium term deposits placed with Banks. The Company places its cash equivalents based on the creditworthiness of the financial institutions.

### Liquidity Risk

Liquidity Risks are those risk that the Company will not be able to settle or meet its obligations on time or at reasonable price. In the management of liquidity risk, the Company monitors and maintains a level of cash and cash equivalents deemed adequate by the management to finance the company's operations and to mitigate the effects of fluctuations in cash flows.

### **Fund Management**

Due to the dynamic nature of the underlying business, the Company aims at maintaining flexibility in funding by keeping both committed and uncommitted credit lines available. The Company has laid well defined policies and procedures facilitated by robust information system for timely and qualitative decision making by the management including its day to day operations.

### **Financial Arrangements**

The Company has access to the following undrawn borrowing facilities:

(₹. in Lakhs)

Particulars	31-03-2021	31-03-2020
Expiring within one year		
Bank Overdraft and other facilities	5,229	3,676
Term Loans	NIL	NIL

### **Maturities of Financial Liabilities**

(₹ in Lakhs)

Nature of Financial Liability	< 1 Year	1 - 5 Years	>5 years	Total
As at 31-3-2021				
Borrowings from Banks	3,891.23	12,451.91	_	16,343.14
Trade payables	1,430.31	_	_	1,430.31
Other Financial Liabilities (Incl. Interest)	1,105.02	-	_	1,105.02
As at 31-3-2020				
Borrowings from Banks	3,032.96	10,897.48	_	13,930.44
Trade payables	1,423.73	_	_	1,423.73
Other Financial Liabilities (Incl. Interest)	816.34	_	-	816.34

### Foreign Currency Risk

The Company's exposure in USD and other foreign currency denominated transactions in connection with import of cotton, capital goods & spares, besides exports of finished goods and borrowings in foreign currency, gives rise to exchange rate fluctuation risk. The Company has following policies to mitigate this risk:

Decisions regarding borrowing in Foreign Currency and hedging thereof, (both interest and exchange rate risk) and the quantum of coverage is driven by the necessity to keep the cost comparable. Foreign Currency loans, imports and exports transactions are hedged by way of forward contract after taking into consideration the anticipated Foreign exchange inflows/outflows, timing of cash flows, tenure of the forward contract and prevailing Foreign exchange market conditions.



The Company uses derivative financial instruments viz. Foreign Exchange Forward Contracts exclusively for hedging currency risks that arise from imports / exports transactions. The Company measures the risk by forecasting foreign currency cash flows and manages its currency risks by appropriately hedging the transactions. When a forward contract is entered into for the purpose of being a hedge, the Company finalizes the terms of those forward contracts to match the terms of the hedged exposure i.e. receivables / payables / Firm Commitments. All identified exposures are managed as per the policy duly approved by the Board of Directors.

The carrying amounts of the Company's foreign currency denominated monetary assets and monetary liabilities / Firm Commitments as at the end of reporting periods are given below:

As at 31-03-2021 (in Million)

Туре	Particulars	USD	EURO
Hedged Items	Financial Assets / Firm Commitments related to Financial Assets		
	a) Trade Receivables	0.68	_
	b) Export sale Contracts	2.57	0.24
	Financial liabilities / Firm Commitments related to Financial Liabilities		
	a) Buyers Credit Loan	1.96	_
	b) Foreign Currency Loan	_	_
Hedging	Instruments for hedging the currency risk on Financial Assets		
Instruments	a) PCFC Loan	_	1.15
(forward	b) Bill Discount - Export	0.22	_
Contracts)	Instruments for hedging the currency risk on Financial Liabilities		
	a) Forward Contract for Buyers Credit Loan	1.73	_
	b) Forward contract for Foreign Currency Loan	_	_

As at 31-03-2020 (in Million)

Туре	Particulars	USD	EURO
Hedged Items	Financial Assets / Firm Commitments related to Financial Assets  a) Trade Receivables  b) Export sale Contracts	- 0.72	- 0.66
	Financial liabilities / Firm Commitments related to Financial Liabilities		
	a) Buyers Credit Loan	_	_
	b) Foreign Currency Loan	_	_
Hedging	Instruments for hedging the currency risk on Financial Assets		
Instruments	a) PCFC Loan	1.15	_
(forward	b) Bill Discount - Export	_	_
Contracts)	Instruments for hedging the currency risk on Financial Liabilities		
	a) Forward Contract for Buyers Credit Loan	_	_
	b) Forward contract for Foreign Currency Loan	_	_

### Cash flow and fair value interest rate risk

Interest rate risk arises from long term borrowings with variable rates which exposed the company to cash flow interest rate risk. The Company's fixed rate borrowing are carried at amortized cost and therefore are not subject to interest rate risk as defined in Ind AS 107 since neither the carrying amount nor the future cash flows will fluctuate because of the change in market interest rates. The Company is exposed to the evolution of interest rates and credit markets for its future refinancing, which may result in a lower or higher cost of financing, which is mainly addressed through the management of the fixed/floating ratio of financial liabilities. The Company constantly monitors credit markets to strategize a well-balanced maturity profile in order to reduce both the risk of refinancing and large fluctuations of its financing cost. The Company believes that it can source funds for both short term and long term at a competitive rate considering its strong fundamentals on its financial position.

### Interest rate risk exposure

(₹ in Lakhs)

Particulars	31-03-2021	31-03-2020
Variable Rate Borrowings	16,343.14	13,930.44
Fixed Rate Borrowings	_	_

The Company does not have any interest rate swap contracts.

### Sensitivity on Interest rate fluctuation

Incremental Interest Cost works out to	31-03-2021	31-03-2020
1% Increase / (Decrease) in Interest Rate	163.43	139.30

### Note No. 48

### Impact of CoVID-19:

In view of resurgence of CoVID-19 across the country, various state governments have imposed lockdown during the month of May - 21. The Company's operations are continued in accordance with the guidelines issued by the relevant regulatory authorities with regard to adhering of social distancing, following prescribed hygiene standards. The Company continues to comply with such guidelines from time to time.

The Company has assessed the potential impact of CoVID-19 based on the current circumstances and expects that there will not be any significant impact on the continuity of operations of the business on long-term basis. The Company's ongoing capacity expansion program was delayed because of non-availability of labourers due to CoVID-19. However, the Company does not have any material risk of non-fulfilment of obligations by any party arising out of existing contracts / agreements.

The Company has exercised due care in determining its significant accounting judgements and estimates while preparing its financial statements including internal controls over financial reporting. As per the current assessment of the company, there is no material impact on the carrying values of trade receivables, inventories and other financial / non-financial assets as at the reporting date. The Company continues to closely monitor the developments in economic conditions and assess its impact. However, the final impact may differ from the current estimates made as at the date of approval of the financial statements for the year ended 31st March, 2021 considering the prevailing uncertainties.



### Note No. 49

Events after the Reporting Period - Distribution Made and Proposed

(₹ in Lakhs)

Particulars	31-03-2021	31-03-2020
Proposed Dividends on Equity Shares		
Final Dividend for the year ended 31st March, 2021:		
₹ 0.50/- per share (PY: ₹ 0.50/- per share)	19.73	19.73

### Note No. 50

### Capital Management

For the purpose of the Company's capital management, capital includes issued equity share capital and all other equity reserves attributable to the equity holders of the Company. The primary objective of the Company's capital management is to maximize the Shareholders' wealth.

The Company manages its capital structure and makes adjustments in the light of changes in economic conditions and the requirements of the financial covenants. The Company monitors capital using a gearing ratio, which is net debt divided by total capital plus Debt.

(₹ in Lakhs)

Particulars	31-03-2021	31-03-2020
Long Term Borrowings	12,451.91	10,897.48
Current Maturities of Long Term borrowings	3,891.23	3,032.96
Short Term Borrowings	11,000.26	15,914.86
Less: Cash and Cash Equivalents	240.19	175.20
Net Debt (A)	27,103.21	29,670.10
Equity Share Capital	394.66	394.66
Other Equity	10,357.11	7,122.03
Total Equity (B)	10,751.77	7,516.69
Total Capital Employed (C) = (A) + (B)	37,854.98	37,186.79
Capital Gearing Ratio (A) / (C)	72%	80%

In order to achieve the overall objective, the Company's capital management, amongst other things, aims to ensure that it meets financial covenants attached to the interest-bearing loans and borrowings that define capital structure requirements. There have been no breaches in the financial covenants of any interest-bearing loans/borrowing. The Company has been consistently focusing on reduction in long term borrowings. There are no significant changes in the objectives, policies or processes for managing capital during the year ended 31-03-2021 and 31-03-2020.

As per our report annexed

On behalf of the Board of Directors

For The Ramaraju Surgical Cotton Mills Limited

For **N.A. Jayaraman & Co** Chartered Accountants Firm Registration No. 001310S

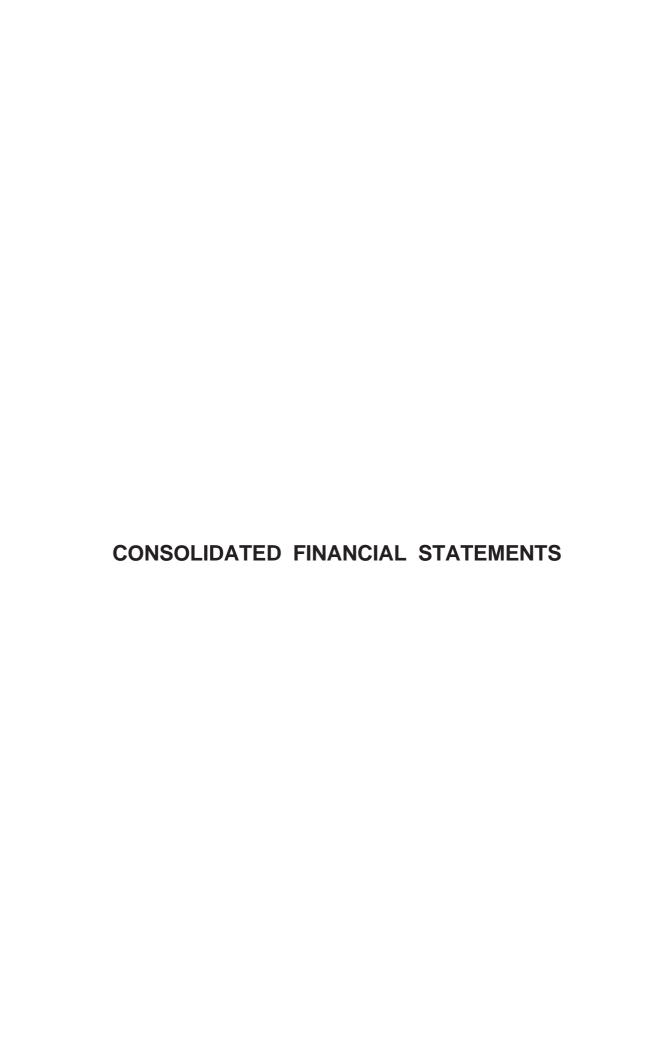
R. Palaniappan
Partner

Membership No. 205112

Rajapalayam 04<sup>th</sup> June, 2021 Shri P.R. Venketrama Raja

Chairman

N. Vijay Gopal Chief Financial Officer Smt. Nalina Ramalakshmi Managing Director





### **Independent Auditor's Report**

To the Members of M/s The Ramaraju Surgical Cotton Mills Limited

### Report on the Audit of the Consolidated Financial Statements

### Opinion

We have audited the Consolidated financial statements of THE RAMARAJU SURGICAL COTTON MILLS LIMITED ("the Holding Company"), its subsidiary (collectively referred to as "the Company" or "the Group") and its associates, comprising of the consolidated balance sheet as at 31<sup>st</sup> March, 2021 the consolidated statement of profit and loss, the consolidated cash flow statement for the year then ended, and a summary of the significant accounting policies and other explanatory information ("the consolidated financial statements").

In our opinion and to the best of our information and according to the explanations given to us, the aforesaid consolidated financial statements give the information required by the Act in the manner so required and give a true and fair view in conformity with the accounting principles generally accepted in India, of their consolidated state of affairs of the Company as at 31<sup>st</sup> March, 2021 and the consolidated profit / loss, and its consolidated cash flows for the year ended and consolidated changes in the equity on that date.

### **Basis for Opinion**

We conducted our audit in accordance with the Standards on Auditing (SAs) specified under Section 143(10) of the Companies Act, 2013. Our responsibilities under those Standards are further described in the *Auditor's Responsibilities for the Audit of the Consolidated Financial Statements* section of our report. We are independent of the Company in accordance with the *Code of Ethics* issued by Institute of Chartered Accountants of India, and we have fulfilled our other ethical responsibilities in accordance with these requirements and the Code of Ethics. We believe that the audit evidence we have obtained is sufficient and appropriate to provide a basis for our opinion.

### **Emphasis of Matter**

We draw attention to Note No. 50 to the consolidated financial results, which describes the uncertainties and the impact of the CoVID-19 pandemic on the group's operations and results as assessed by the management on financial results. The Management has assessed that there is no material impact on the financial statements due to lockdown and related restrictions imposed towards controlling the CoVID-19 pandemic. Our opinion is not modified in respect of this matter.



### **Key Audit Matters**

Key audit matters are those matters that, in our professional judgement, were of most significance in our audit of the consolidated financial statements of the current period. These matters were addressed in the context of our audit of the consolidated financial statements as a whole, and in forming our opinion thereon, and we do not provide a separate opinion on these matters. We have determined the matters described below to be the key audit matters to be communicated in our report.

S.No.	Key Audit Matter	Auditor's Response
1.	Adoption of Ind AS 116 Leases	Principal Audit Procedures
	The Company has adopted Ind As 116 with effect from 1 <sup>st</sup> April 2019 using Modified Retrospective Approach. The application and transition to this new accounting standard is complex and involves significant judgment and estimates made by the management which includes measuring of liability for all leases.  The company has adopted the Modified Retrospective Approach method for transition to Ind AS 116, consequently comparative figures for the previous years have not been restated and continue to report under Ind AS 17.  (Refer to Note No. 5 G to the Consolidated Financial Statements)	Our Audit procedures involved review of the company's Ind AS 116 implementation process, and key judgments made by management evaluation of lease agreements/arrangements on sample basis and comparison of the same with management's evaluation and assessment. We also evaluated the computation of lease liabilities and the discount rates adopted.  Our tests on sample basis focused on reviewing the key terms and conditions of the lease agreements and obtaining evidence for the estimated useful live of right of use assets. Further more we assessed the adequacy and appropriateness of the disclosures the Consolidated financial statements.
2.	Recognition and measurement of deferred taxes  The recognition and measurement of deferred tax items requires determination of differences between the recognition and the measurement of assets, liabilities, income and expenses in accordance with the Income Tax Act and other applicable tax laws including application of ICDS and financial reporting in accordance with Ind AS.  Assessment of Deferred Tax Assets is done by the management at the close of each financial year taking into account forecasts of future taxable results.	Principal Audit Procedures  The key matter was addressed by performing audit procedures which involved assessment of underlying process and evaluation of internal financial controls with respect to measurement of deferred tax and reperformance of calculations and assessment of the items leading to recognition of deferred tax in light of prevailing tax laws and applicable financial reporting standards.  Furthermore, we assessed the adequacy and appropriateness of the disclosures in the consolidated financial statements.

S.No.	Key Audit Matter	Auditor's Response
	We have considered the assessment of deferred tax liabilities and assets as a key matter due to the importance of management's estimation and judgment and the materiality of amounts.  (Refer to Note No. 5 D (iv),(v),(vi) & (vii) and 6(iv) to the Consolidated Financial Statements)	
3.	Evaluation of uncertain Tax Position/ Other contingent liabilities  The Company has material uncertain tax position in respect of possible or actual taxation disputes, litigations and claims. The provisions are estimated using a significant degree of management judgment in interpreting the various relevant rules, regulations and practices and in considering precedents in various legal forums.  (Refer to Note No. 5(O) (iv) & 6 (vi) to the Consolidated Financial Statements)	Principal Audit Procedures  The Audit addressed this Key Audit Matter by assessing the adequacy of tax Provisions by reviewing the management's underlying assumptions in estimating the tax provisions and the possible outcome of the disputes.  We reviewed the significant litigations and claims and discussed with the Company's legal counsel, external advisors about their views regarding the likely outcome and magnitude of and exposure to relevant litigation and claims.  Further more we assessed the adequacy and appropriateness of the disclosures in the Consolidated financial statements.
4.	Existence and impairment of Trade Receivables  Trade Receivables are significant to the Company's financial statements. The Collectability of trade receivables is a key element of the company's working capital management, which is managed on an ongoing basis by its management. Due to the nature of the Business and the requirements of customers, various contract terms are in place, there is a risk that the carrying values may not reflective of their recoverable amounts as at the reporting date, which would require an impairment provision.	Principal Audit Procedures:  We performed audit procedures on the assessment of trade receivables, which included substantive testing of revenue transactions, obtaining trade receivable external confirmations and testing the subsequent payments received. Assessing the impact of impairment on trade receivables requires judgement and we evaluated management's assumptions in determining the provision for impairment of trade receivables, by analyzing the ageing of receivables, assessing significant overdue individual trade receivables and specific local

S.No.	Key Audit Matter	Auditor's Response				
	Where there are indicators of impairment, the company undertakes assessment of the recoverability of the amounts. Given the magnitude and inherent uncertainty involved in the judgement, involved in estimating impairment assessment of trade receivables, we have identified this as a key audit matter. (Refer to Note No. 5(V)(vii), 5(X)(vi)(b) and 6(vii) to the Consolidated Financial Statements)	risks, combined with the legal documentations, where applicable.  We tested the timing of revenue and trade receivables recognition based on the terms agreed with the customers. We also reviewed, on a sample basis, terms of the contract with the customers, invoices raised, etc., as a part of our audit procedures.  Further more we assessed the adequacy and appropriateness of the disclosures in the consolidated financial statements.				

### Information Other than the Consolidated Financial Statements and Auditors' Report Thereon

The Holding Company's management and board of directors are responsible for the other information. The other information comprises the information included in the Holding Company's annual report but does not include the financial statements and our auditor's report thereon.

Our opinion on the consolidated financial statements does not cover the other information and we do not express any form of assurance conclusion thereon.

In connection with our audit of the consolidated financial statements, our responsibility is to read the other information and, in doing so, consider whether the other information is materially inconsistent with the consolidated financial statements or our knowledge obtained during the course of our audit or otherwise appears to be materially misstated.

If, based on the work we have performed, we conclude that there is a material misstatement of this other information, we are required to report that fact. We have nothing to report in this regard.

## Responsibilities of Management and those charged with Governance for the Consolidated Financial Statements

The Holding Company's Management and Board of Directors are responsible for the preparation and presentation of these consolidated financial statements in term of the requirements of the Companies Act, 2013 that give a true and fair view of the consolidated state of affairs, consolidated profit/loss including other comprehensive income, consolidated statement of changes in equity and consolidated cash flows of the Group and its Associates in accordance with the accounting principles generally accepted in India, including the Accounting Standards specified under Section 133 of the Act. The respective Board of Directors of the entities included in the Group and its Associates are responsible for maintenance of adequate accounting records in accordance with the provisions of the Act for safeguarding the assets of the each entity and for preventing and detecting frauds and other irregularities; selection and application of appropriate accounting policies; making judgments and estimates that are reasonable and prudent; and the design, implementation and maintenance of adequate internal financial controls, that were operating effectively for ensuring accuracy and



completeness of the accounting records, relevant to the preparation and presentation of the consolidated financial statements that give a true and fair view and are free from material misstatement, whether due to fraud or error, which have been used for the purpose of preparation of the consolidated financial statements by the Directors of the Holding Company, as aforesaid.

In preparing the consolidated financial statements, the respective Management and Board of Directors of the entities included in the Group and of its associates are responsible for assessing the ability of the Company and its associates to continue as a going concern, disclosing, as applicable, matters related to going concern and using the going concern basis of accounting unless management either intends to liquidate the entity or to cease operations, or has no realistic alternative but to do so.

The respective Board of Directors of the entities included in the Group and its Associates are responsible for overseeing the financial reporting process of each entity.

### Auditor's Responsibilities for the Audit of the Consolidated Financial Statements

Our objectives are to obtain reasonable assurance about whether the consolidated financial statements as a whole are free from material misstatement, whether due to fraud or error, and to issue an auditor's report that includes our opinion. Reasonable assurance is a high level of assurance, but is not a guarantee that an audit conducted in accordance with SAs will always detect a material misstatement when it exists. Misstatements can arise from fraud or error and are considered material if, individually or in the aggregate, they could reasonably be expected to influence the economic decisions of users taken on the basis of these consolidated financial statements.

As part of an audit in accordance with SAs, we exercise professional judgment and maintain professional skepticism throughout the audit. We also:

- Identify and assess the risks of material misstatement of the Consolidated financial statements, whether due to fraud or error, design and perform audit procedures responsive to those risks, and obtain audit evidence that is sufficient and appropriate to provide a basis for our opinion. The risk of not detecting a material misstatement resulting from fraud is higher than for one resulting from error, as fraud may involve collusion, forgery, intentional omissions, misrepresentations, or the override of internal control.
- Obtain an understanding of internal financial controls relevant to the audit in order to design audit procedures that are appropriate in the circumstances. Under Section 143(3)(i) of the Companies Act, 2013, we are also responsible for expressing our opinion on whether the company has adequate internal financial controls with reference to consolidated financial statements in place and the operating effectiveness of such controls.
- Evaluate the appropriateness of accounting policies used and the reasonableness of accounting estimates and related disclosures made by management.
- Conclude on the appropriateness of management's use of the going concern basis of accounting
  in preparation of consolidated financial statements and, based on the audit evidence obtained,
  whether a material uncertainty exists related to events or conditions that may cast significant
  doubt on the appropriateness this assumptions. If we conclude that a material uncertainty
  exists, we are required to draw attention in our auditor's report to the related disclosures in



the Consolidated financial statements or, if such disclosures are inadequate, to modify our opinion. Our conclusions are based on the audit evidence obtained up to the date of our auditor's report. However, future events or conditions may cause the Group (Holding Company and Subsidiary) and its associates to cease to continue as a going concern.

- Evaluate the overall presentation, structure and content of the Consolidated financial statements, including the disclosures, and whether the Consolidated financial statements represent the underlying transactions and events in a manner that achieves fair presentation.
- Obtain sufficient appropriate audit evidence regarding the financial information of the entities
  or business activities to express an opinion on the consolidated financial statements. We are
  responsible for the direction, supervision and performance of the audit of the financial statements
  of such entities included in the consolidated financial statements of which we are the independent
  auditors. For the other entities included in the consolidated financial statements, which have
  been audited by other auditors, such other auditors remain responsible for the direction,
  supervision and performance of the audits carried out by them. We remain solely responsible
  for our audit opinion.

Materiality is the magnitude of misstatements in the consolidated financial statements that, individually or in aggregate, makes it probable that the economic decisions of a reasonably knowledgeable user of the consolidated financial statements may be influenced. We consider quantitative materiality and qualitative factors in (i) planning the scope of our audit work and in evaluating the results of our work; and (ii) to evaluate the effect of any identified misstatements in the consolidated financial statements.

We communicate with those charged with governance of company and such other entities included in the consolidated financial statements of which we are independent auditors regarding, among other matters, the planned scope and timing of the audit and significant audit findings, including any significant deficiencies in internal control that we identify during our audit.

We also provide those charged with governance with a statement that we have complied with relevant ethical requirements regarding independence, and to communicate with them all relationships and other matters that may reasonably be thought to bear on our independence, and where applicable, related safeguards.

From the matters communicated with those charged with governance, we determine those matters that were of most significance in the audit of the Consolidated financial statements of the current period and are therefore the key audit matters. We describe these matters in our auditor's report unless law or regulation precludes public disclosure about the matter or when, in extremely rare circumstances, we determine that a matter should not be communicated in our report because the adverse consequences of doing so would reasonably be expected to outweigh the public interest benefits of such communication.

### Other Matters

a) The Consolidated financial statements include financial statements of one subsidiary which reflect the total assets of ₹ 238.94 Lakhs as at 31<sup>st</sup> March, 2021, the total revenue of ₹ 156.71 Lakhs and net cash inflow of ₹ 45.78 Lakhs for the year ended 31<sup>st</sup> March, 2021, which was audited by another independent auditor whose report has been furnished to us.



b) The consolidated financial statements also include the Group's share of net profit after tax of ₹ 258 Lakhs and ₹ 1060 Lakhs for the quarter ended 31<sup>st</sup> March, 2021 and for the period from 01<sup>st</sup> April, 2020 to 31<sup>st</sup> March, 2021 respectively as considered in the consolidated audited financial statements in respect of all the seven the associates. The financial results / financial information of one associate has been audited by us along with another joint auditor and six associates have been audited by an Independent Auditor, whose reports have been furnished to us by the management and our report on the consolidated financial statements in so far as it relates to the amounts that have been derived from such audited financial statements is solely based on the reports of the other auditors.

Our opinion on the consolidated financial statements, and our report on Other Legal and Regulatory Requirements below, is not modified in respect of the above matters with respect to our reliance on the work done and the reports of the other auditors and the financial statements / financial information certified by the Management.

### Report on Other Legal and Regulatory Requirements

As required by Section 143(3) of the Act, based on our audit, we report, to the extent applicable, that:

- (a) We have sought and obtained all the information and explanations which to the best of our knowledge and belief were necessary for the purposes of our audit of the aforesaid consolidated financial statements.
- (b) In our opinion, proper books of account as required by law relating to preparation of the aforesaid consolidated financial statements have been kept so far as it appears from our examination of those books and the reports of the other auditors.
- (c) The Consolidated Balance Sheet, the Consolidated Statement of Profit and Loss (including other comprehensive income), and the Consolidated Statement of Cash Flow dealt with by this Report are in agreement with the books of account maintained for the purpose of preparation of the consolidated financial statements.
- (d) In our opinion, the aforesaid consolidated financial statements comply with the Ind AS specified under Section 133 of the Act, read with Rule 7 of the Companies (Accounts) Rules, 2014.
- (e) On the basis of the written representations received from the directors of the Holding Company as on 31<sup>st</sup> March, 2021 taken on record by the Board of Directors of the Holding Company and the report of the statutory auditors of its subsidiary company incorporated in India, none of the Directors of the Group companies incorporated in India is disqualified as on 31<sup>st</sup> March, 2021 from being appointed as a Director of that company in terms of sub-section 2 of Section 164 of the Act.
- (f) With respect to the adequacy of the internal financial controls over financial reporting and the operating effectiveness of such controls, refer to our separate Report in "Annexure A", which is based on the auditor's reports of the company and its subsidiary and associates companies incorporated in India. Our report expresses an unmodified opinion on the adequacy and operating effectiveness of the internal financial control over financial reporting of those companies, for reason stated there in.



- (g) With respect to the other matters to be included in the Auditor's Report in accordance with the requirements of Section 197 (16) of the Act, as amended:
  - In our opinion and best of our information and according to the explanations given to us, the remuneration paid to the directors during the current year by the Holding Company and its subsidiary and associates which are incorporated in India is in accordance with the provision of Section 197 (16) of the Act. The remuneration paid to any director by the Holding company and its subsidiary and associates which are incorporated in India, is not in excess of limit laid down under section 197 read with schedule V to the Companies Act, 2013. The Ministry of Corporate Affairs has not prescribed other details under Section 197(16) of the Act which are required to be commented upon by us.
- (h) With respect to the other matters to be included in the Auditor's Report in accordance with Rule 11 of the Companies (Audit and Auditors) Rules, 2014, as amended;

In our opinion and to the best of our information and according to the explanations given to us:

- i. The consolidated financial statements disclose the impact of pending litigations on the consolidated financial position of the Group and its associates.
- ii. Provision has been made in the consolidated financial statements, as required under the applicable law or Ind AS, for material foreseeable losses, if any, on long-term contracts including derivative contracts.
- iii. There has been no delay in transferring amounts, required to be transferred, to the Investor Education and Protection Fund by the Holding Company and its subsidiary and associate companies incorporated in India during the year ended 31<sup>st</sup> March 2021.

For N.A. Jayaraman & Co., Chartered Accountants Firm Registration No. 001310S

R. Palaniappan

Partner

Membership No. 205112

UDIN: 21205112AAAAHO2866

Chennai 04<sup>th</sup> June, 2021



### "Annexure - A" to The Independence Auditors' Report

Referred to in Paragraph (f) of Report on Other Legal and Regulatory Requirements of our Report of even date

# Report on the Internal Financial Controls under Clause (i) of Sub-section 3 of Section 143 of the Companies Act, 2013 ("the Act")

In conjunction with our audit of the consolidated financial statements of THE RAMARAJU SURGICAL COTTON MILLS LIMITED (The Holding Company) as of and for the year ended 31<sup>st</sup> March 2021, we have audited the internal financial controls over financial reporting of the Holding Company and its subsidiary and associates which are companies incorporated in India, as of that date.

### Management's Responsibility for Internal Financial Controls

The Respective Board of Directors of the Holding Company and its subsidiary and associate companies which are companies incorporated in India, are responsible for establishing and maintaining internal financial controls based on the internal control over financial reporting criteria established by the Company considering the essential components of internal control stated in the Guidance Note on Audit of Internal Financial Controls over Financial Reporting ("Guidance Note") issued by the Institute of Chartered Accountants of India ("ICAI"). These responsibilities include the design, implementation and maintenance of adequate internal financial controls that were operating effectively for ensuring the orderly and efficient conduct of its business, including adherence to company's policies, the safeguarding of its assets, the prevention and detection of frauds and errors, the accuracy and completeness of the accounting records, and the timely preparation of reliable financial information, as required under the Act.

### **Auditors' Responsibility**

Our responsibility is to express an opinion on the internal financial controls over financial reporting with reference to financial statements of the Holding Company and its subsidiary and associates which are incorporated in India, based on our audit. We conducted our audit in accordance with the Guidance Note, issued by ICAI and the Standards on Auditing, issued by ICAI and deemed to be prescribed under Section 143(10) of the Act, to the extent applicable to an audit of internal financial controls, both applicable to an audit of Internal Controls and, both issued by the ICAI. Those Standards and the Guidance Note require that we comply with ethical requirements and plan and perform the audit to obtain reasonable assurance about whether adequate internal financial controls over financial reporting was established and maintained and if such controls operated effectively in all material respects.

Our audit involves performing procedures to obtain audit evidence about the adequacy of the internal financial controls system over financial reporting and their operating effectiveness. Our audit of internal financial controls over financial reporting included obtaining an understanding of internal financial controls over financial reporting, assessing the risk that a material weakness exists, and testing and evaluating the design and operating effectiveness of internal control based on the assessed risk. The procedures selected depend on the auditor's judgment, including the assessment of the risks of material misstatement of the financial statements, whether due to fraud or error. We believe that the audit evidence we have obtained and the audit evidence obtained by the other auditors in terms of their reports and the information and explanation provided by the management is sufficient and appropriate to provide a basis for our audit opinion on the Company's internal financial controls system over financial reporting.

### Meaning of Internal Financial Controls Over Financial Reporting

A company's internal financial control over financial reporting is a process designed to provide reasonable assurance regarding the reliability of financial reporting and the preparation of financial statements for external purposes in accordance with generally accepted accounting principles. A company's internal financial control over financial reporting includes those policies and procedures that (1) pertain to the maintenance of records that, in reasonable detail, accurately and fairly reflect the transactions and dispositions of the assets of the company; (2) provide reasonable assurance that transactions are recorded as necessary to permit preparation of financial statements in accordance with generally accepted accounting principles, and that receipts and expenditures of the company are being made only in accordance with authorisations of management and directors of the company; and (3) provide reasonable assurance regarding prevention or timely detection of unauthorised acquisition, use, or disposition of the company's assets that could have a material effect on the financial statements.

### Inherent Limitations of Internal Financial Controls Over Financial Reporting

Because of the inherent limitations of internal financial controls over financial reporting, including the possibility of collusion or improper management override of controls, material misstatements due to error or fraud may occur and not be detected. Also, projections of any evaluation of the internal financial controls over financial reporting to future periods are subject to the risk that the internal financial control over financial reporting may become inadequate because of changes in conditions, or that the degree of compliance with the policies or procedures may deteriorate.





### **Opinion**

In our opinion, based on the test checks conducted by us, the Holding Company and its subsidiary and associate companies which are companies incorporated in India, have, in all material respects, reasonably adequate internal financial controls system over financial reporting and such internal financial controls over financial reporting were prima facie operating effectively as at 31<sup>st</sup> March, 2021 based on the internal control over financial reporting criteria established by the respective Companies considering the essential components of internal control stated in the Guidance Note on Audit of Internal Financial Controls Over Financial Reporting issued by the Institute of Chartered Accountants of India.

For **N.A. Jayaraman & Co.,**Chartered Accountants
Firm Registration No. 001310S

R. Palaniappan

Partner

Membership No. 205112

UDIN: 21205112AAAAHO2866

Chennai 04<sup>th</sup> June, 2021



# SURGICAL COTTON MILLS LIMITED CONSOLIDATED BALANCE SHEET AS AT 31<sup>ST</sup> MARCH, 2021

		Note No.	As at 31-0	03-2021	ة <b>)</b> As at 31-0	<b>f in Lakhs</b> ) 3-2020
SETS						
(1)	Non-Current Assets					
	Property, Plant & Equipments	7	24,469.84		24,045.40	
	Capital Work-in-Progress		121.51		26.63	
	Investment Property	9	5.80		5.99	
	Goodwill	8	69.12		_	
	Intangible Assets	7	1.82		6.11	
	Investments in Associates	10	16,848.85		17,231.66	
	Financial Assets		. 0,0 .0.00		,_000	
	Other Investments	10	13.80		14.77	
	Loans	11	10.00		10.00	
	Other Financial Assets	12	406.59		537.47	
	Other Non Current Assets	13	552.64	40 400 07	90.31	44 000 0
(0)	• • • • • • • • • • • • • • • • • • • •			42,489.97		41,968.3
(2)	Current assets					
	Inventories	14	5,511.06		8,315.54	
	Financial Assets					
	Trade Receivables	15	7,604.88		5,577.25	
	Cash and Cash Equivalants	16	380.60		167.50	
	Bank Balance other than Cash and Cash Equivalents	17	10.77		7.70	
	Other Financial Assets	18	1,419.63		117.00	
	Other Current Assets	19	1,054.08	15,981.02	1,100.60	15,285.5
TOT	AL ASSETS			58,470.99		57,253.9
	ITY AND LIABILITIES					01,0010
(1)	Equity					
( · /	Equity Share capital	20	394.65		394.65	
	Other Equity	21	26,093.68		23,257.48	
	Equity attributable to the Equity shareholders	21	26,488.33		23,652.13	
	Non-controlling interest	22	777.62		23,032.13	
Total	Equity	22	111.02	27,265.95		23,652.1
(2)	Non-current Liabilities			21,203.33		23,032.1
(4)	Financial Liabilities					
		23	12 451 01		10 007 40	
	Borrowings	23	12,451.91		10,897.48	
	Lease Liabilities	0.4	-		61.07	
	Provisions	24	62.91		137.69	
	Deferred Tax Liabilities (Net)	25	350.40		670.98	
	Deferred Government Grant	26	40.05	12,905.27	43.39	11,810.6
(3)	Current Liabilities			,000		11,010.0
	Financial Liabilities					
	Borrowings	27	11,000.26		15,914.86	
	Trade Payable					
	i) Total outstanding dues of micro enterprises and small enterprises		58.90		_	
	ii) Total outstanding dues of creditors other than micro enterprises					
	and small enterprisese	28	1,378.72		1,423.74	
	Other Financial Liabilities	29	4,999.62		3,849.30	
	Provisions	30	359.18		276.70	
	Other Current Liabilities	31	468.74		220.15	
	Liabilities for Current Tax	01	34.35	18,299.77	106.44	21,791.1
	TOTAL			58,470.99	100.44	57,253.9
Signi	ficant Accounting Policies, Judgements and Estimates	1 - 6		30,470.33		51,200.9
266	accompanying notes to the financial statements.	7 - 53				

As per our report annexed

On behalf of the Board of Directors

For The Ramaraju Surgical Cotton Mills Limited

For N.A. Jayaraman & Co Chartered Accountants

Firm Registration No. 001310S

R. Palaniappan

Partner Membership No. 205112

Rajapalayam 04<sup>th</sup> June, 2021 Shri P.R. Venketrama Raja

Chairman

Smt. Nalina Ramalakshmi

Managing Director

N. Vijay Gopal Chief Financial Officer



		Note	For the	Year Ended	•	<b>₹ in Lakhs)</b> e Year Ended
		No.		31-03-2021		31-03-2020
	REVENUE					
i.	Revenue from Operations	32		28,424.00		29,589.45
II III	Finance Income Other Income	33 34		91.23 3,050.12		168.84 1,831.82
IV	Total Revenue (I + II + III)	34		31,565.35		31,590.11
V	EXPENSES			<del></del>		<u> </u>
•	Cost of Materials Consumed	35		12,974.01		16,852.78
	Purchases of Stock-in-Trade	00		190.00		720.47
	Changes in Inventories of Finished Goods and			100.00		720.17
	Work-in-progress	36		3041.75		(522.52)
	Employee Benefit Expenses	37		2,850.11		3,215.58
	Finance Costs	38		2,199.86		2,774.42
	Depreciation and Amortisation Expenses	39		1,753.37		1,657.31
	Others Expenses	40		5,183.63		6,096.07
	Total Expenses			28,192.73		30,794.11
VI	Profit Before Tax (IV-V)			3,372.62		796.00
VII	Income Tax Expenses / (Savings)			0,012.02		
	Current Tax - MAT			611.65		130.96
	Deferred Tax (Including MAT Credit of ₹ 611.65 La	khs)		(405.84)		(379.30)
VIII	Profit for the year before share of Profit of Asso		VII)	3,166.81		1,044.34
IX	Share of Net Profit After Tax (PAT) of Associates	(11	,	-,		1,011101
	accounted using the Equity Method			1,060.30		943.96
Χ	Profit for the Year (VIII+IX)			4,227.11		1,988.30
ΧI	Other Comprehensive Income					
	Item that will not be reclassified subsequently to Pro-	ofit and Loss				
	Re-measurement (Loss) on defined benefit obligatio	n (net)	(26.49)		(63.63)	
	Less: Income Tax (Savings) / Expenses		(4.63)		(10.62)	
	Add: Deferred Tax (MAT Credit Entitlement)		4.63	(26.49)	10.62	(63.63)
	Fair Value Gain / (Loss) on Equity instruments through		<b>:</b> )	0.79		1.58
	Other Comprehensive Income for the year, net of ta			(25.70)		(62.05)
	Share of OCI of Associates accounted for using the		hod	(4.67)		(7.77)
	Total Other Comprehensive Income for the year, ne			(30.37)		(69.82)
XII	Total Comprehensive Income for the year, net of	tax (X + XI)		4,196.74		1,918.48
	Profit for the year attributable to:					
	Shareholders of the Company			4,229.78		1,988.30
	Non controlling Interest			(2.67)		
	Total comprehensive income for the year attributable	e to :				
	Shareholders of the Company			4,199.41		1,918.48
	Non controlling Interest			(2.67)		_
XIII	Earnings per Equity Share of ₹ 10/- each			107.20		50.39
	(Basic & Diluted) (in Rupees) (Refer to Note No.48)					
	Significant Accounting Policies, Judgements and Es		1 - 6			
	See accompanying notes to the financial statements	6.	7 - 53			
As p	er our report annexed	On b	ehalf of the	Board of Direct	ctors	

For The Ramaraju Surgical Cotton Mills Limited

For N.A. Jayaraman & Co Chartered Accountants

Firm Registration No. 001310S

R. Palaniappan

Partner

Membership No. 205112

Rajapalayam 04<sup>th</sup> June, 2021

Shri P.R. Venketrama Raja

Chairman

N. Vijay Gopal Chief Financial Officer Smt. Nalina Ramalakshmi Managing Director



### A. Equity Share Capital

(in Lakhs)

Equity Shares of ₹ 10/- each issued, subscribed and fully paid	No. of Shares	Amount
Balance as at 01-04-2020	39.46	394.65
Changes in Equity Share Capital during the year 2019-20		
Balance as at 31-03-2020	39.46	394.65
Changes in Equity Share Capital during the year 2020-21		
Balance as at 31-03-2021	39.46	394.65

### **B.** Other Equity

For the year ended 31-03-2021

(₹ in Lakhs)

		Reserves a	nd Surplus			Ite	ems of OCI	
Particulars	Capital	Capital	General	Retained	Non	FVTOCI	Re-measurements	Total
	Reserve	Reserve on Consolidation	Reserve	Earnings	Controlling Interest	Equity Instruments	of Defined Benefit Obligations	Other Equity
		Consolidation			IIIIEIESI	IIISHUIIIEINS	Obligations	Equity
Other Equity as at 1 <sup>st</sup> April 2019	17.63	11,327.78	6,516.30	3,474.65	-	2.64	-	21,339.00
Financial Year 2019-20								
Add: Profit for the financial year 2019-20	-	-	-	1,988.30	-	1.58	_	1,989.88
Add: Other Comprehensive Income	-	-	-	_	-	-	(71.40)	(71.40
Total Comprehensive Income	-	-	-	1,988.30	-	1.58	(71.40)	1,918.48
Less: Transfer from OCI	-	-	-	(71.40)	-	-	71.40	-
Other Equity as at 31st March 2020	17.63	11,327.78	6,516.30	5,391.55	-	4.22	-	23,257.48
Financial Year 2020-21								
Add: Profit for the financial year 2020-21	-	-	-	4,229.78	(2.67)	0.79	_	4,227.90
Add: Other Comprehensive Income	-	-	-	_	_	_	(31.16)	(31.16)
Total Comprehensive Income	-	-	-	4,229.78	(2.67)	0.79	(31.16)	4,196.74
Add: On Acquisition of Subsidiary	-	-	-	-	1,005.00	_	_	1,005.00
Add: Purchase of NCI shares in Subsidiary	-	-	-	(12.90)	(224.71)	_	_	(237.61)
Less: Payment of Dividend	-	-	-	(19.73)	_	-	_	(19.73)
Less: De-classification of Associates Share	-	(989.99)	(340.59)	_	_	_	_	(1,330.58)
Add: Transfer from OCI	_	-	-	(31.16)	_	-	31.16	_
Less: Transfer to General Reserve	_	-	-	(9,000.00)	_	-	_	(9,000.00)
Add: Transfer from Retained Earnings	-	-	9,000.00	-	_	-	_	9,000.00
Other Equity as at 31st March 2021	17.63	10,337.79	15,175.71	557.54	777.62	5.01	_	26,871.30

As per our report annexed

On behalf of the Board of Directors

For The Ramaraju Surgical Cotton Mills Limited

For N.A. Jayaraman & Co Chartered Accountants Firm Registration No. 001310S

R. Palaniappan

Partner

Membership No. 205112

Rajapalayam 04<sup>th</sup> June, 2021 Shri P.R. Venketrama Raja

Chairman

**Smt. Nalina Ramalakshmi** Managing Director

N. Vijay Gopal Chief Financial Officer



(₹ in Lakhs)

		2020-21	2019-20
A. Cash Flows from Operating Activities:			
Net Profit before tax		3,372.62	796.00
Adjustments to reconcile Profit Before Tax to Net Cash Flows			
Depreciation & Amortisation		1,753.37	1,657.31
Finance Costs		2,199.86	2,774.42
Interest Received		(91.23)	(168.84)
Profit on Sale of Investments		(2,958.80)	_
Profit on Sale of Assets		(1.90)	(1,769.99)
Gratuity and Government Grants		(29.83)	(66.96)
Bad debts		5.92	_
Operating Profit before Working Capital Changes		4,250.01	3,221.94
Movements in Working Capital:			
Trade Receivables		(2,021.44)	(1,823.84)
Loans and Advances		(994.82)	(89.52)
Inventories		2,840.96	(97.66)
Trade Payables & Current liabilities		417.55	118.15
Cash generated from Operations		4,492.26	1,329.07
Income Tax Paid (Net)		(572.15)	(170.48)
Net Cash Flows from Operating Activities	Α	3,920.11	1,158.59
B. Cash Flows from Investing Activities:			
Purchase of Fixed Assets (Including Capital work-in-progress)		(248.17)	(2,991.17)
Acquisition of subsidiary, net of cash acquired		(1,123.81)	_
Investment in Shares - Others		-	(0.74)
Sale of Investment		2,962.26	_
Proceeds from Sale of Property, Plant & Equipments		17.14	3,294.13
Interest Received		91.23	168.84
Dividend Received		106.15	206.09
Net Cash Flows from Investing Activities:	В	1,804.80	677.15

D + E



		(₹ in Lakhs)	
		2020-21	2019-20
C. Cash Flows from Financing Activities:			
Proceeds from Long Term Borrowings		5,523.00	2,465.85
Repayment of Deposits - Related Parties		(535.00)	(558.97)
Repayment of Long Term Loans		(3,112.51)	(5,358.64)
Proceeds / (Repayment) of Short Term Borrowings (Net)		(4,927.03)	4,414.98
Acquisition of Non Controlling Interest		(237.61)	_
Payment of Dividend		(19.73)	_
Finance Costs		(2,199.86)	(2,774.42)
Net Cash Flows used in Financing Activities	С	(5,508.74)	(1,811.20)
Net Increase in Cash and Cash Equivalents	D = (A+B+C)	216.17	24.54
Opening Balance of Cash and Cash Equivalents	E	175.20	150.66

### Notes:

- (i) The above Statement of Cash Flow has been prepared under 'Indirect Method' as set out in the Ind AS 7 on Statement of Cash Flow.
- (ii) Bank Borrowings including Cash Credits are considered as Financing Activities.

Closing Balance of Cash and Cash Equivalents

(iii) For the purpose of Statement of Cash Flow, Cash and Cash Equivalents comprise the following:

Particulars	31-03-2021	31-03-2020
Cash and Cash Equivalents ( Refer to Note No.15)	380.60	167.50
Bank Balances other than Cash and Cash Equivalents		
(Refer to Note No.16)	10.77	7.70
	391.37	175.20

See accompanying notes to the financial statements (Refer Note No 7 to 53)

As per our report annexed On behalf of the Board of Directors

For **The Ramaraju Surgical Cotton Mills Limited** 

For N.A. Jayaraman & Co Chartered Accountants Firm Registration No. 001310S R. Palaniappan

Partner

Membership No. 205112

Rajapalayam 04<sup>th</sup> June, 2021 Shri P.R. Venketrama Raja

Chairman

N. Vijay Gopal Chief Financial Officer Smt. Nalina Ramalakshmi

391.37

175.20

Managing Director

### 1. Corporate Information

The Ramaraju Surgical Cotton Mills Limited is a Public Limited Company domiciled and headquartered in India and incorporated under the provisions of the Companies Act. The Registered office of the Company is located at The Ramaraju Surgical Cotton Mills Premises, P.A.C. Ramasamy Raja Salai, Rajapalayam - 626 117, Tamil Nadu, India.

The Company is principally engaged in manufacture of Surgical Dressings, Yarn and Grey Fabrics. The Company is also engaged in generation of electricity from its windmills and solar panel for its captive consumption.

The Consolidated Financial Statements (CFS) for the year for the year ended 31-03-2021 were approved and adopted by Board of Directors of the Company in their meeting dated 04-06-2021.

### 2. Basis of preparation of Consolidated Financial Statements (CFS)

- (i) The CFS are prepared in accordance with Indian Accounting Standards (Ind AS) notified under Section 133 of the Companies Act, 2013 read with Companies (Indian Accounting Standards) Rules 2015, as amended from time to time.
- (ii) The significant accounting policies used in preparing the financial statements are set out in Note No.6.
- (iii) Pursuant to General Circular No.39/2014 dated 14-10-2014 issued by Ministry of Corporate Affairs that the disclosures made already under the separate financial statements are not repeated and thus the disclosures that are relevant arising out of consolidation have only been presented.
- (iv) The CFS comprises the financial statements of The Ramaraju Surgical Cotton Mills Limited, its Subsidiary hereinafter collectively referred as 'Group' and its Associates. The list of companies which are included in consolidation and the Parent's holding and voting rights therein are as under:

Name of the Subsidiary	% of ownership interest		
	31-03-2021	31-03-2020	
Madras Chipboard Limited	64.68%	_	

The following companies are considered as Associates based on existence of significant influence over such companies:

Name of the Company	% of Shareholding & Voting Power		
Name of the company	31-03-2021	31-03-2020	
The Ramco Cements Limited	1.40%	1.54%	
Ramco Industries Limited	0.16%	0.16%	
Ramco Systems Limited	0.04%	0.04%	
Rajpalayam Mills Limited	1.83%	1.83%	
Sri Vishnu Shankar Mill Limited	0.75%	0.75%	
Sri Harini Textiles Limited	49.67%	49.67%	
Shri Harini Media Limited	2.65%	2.65%	



The above companies are incorporated in India and financial statements of the respective companies are drawn up to the same reporting date as that of the Parent (i.e.) 31-3-2021.

- (v) The Company has considered its operating cycle to be 12 months for the purpose of Current and Non-current classification of assets and liabilities.
- (vi) An asset is classified as current when it is expected to be realised or intended to be sold or consumed in the normal operating cycle or held primarily for the purpose of trading or expected to be realised within 12 months after the reporting period or cash or cash equivalents unless restricted from being exchanged or used to settle a liability 12 months after the reporting period. All other assets are classified as non-current.
- (vii) A liability is classified as current when it is expected to be settled in normal operating cycle or held primarily for the purpose of trading or due for settlement within 12 months after the reporting period or there is no unconditional right to defer the settlement of the liability for at least 12 months after the reporting period. All other liabilities are classified as non-current.
- (viii) The CFS are presented in Indian Rupees rounded to the nearest Lakhs with two decimals. The amount below the round off norm adopted by the Company is denoted as ₹ 0.00 Lakhs.
- (ix) The CFS comprises the financial statements of The Ramaraju Surgical Cotton Mills Limited and its Subsidiary & Associate Companies. The following companies are considered as Associates based on existence of significant influence over such companies:
- (x) Previous year figures have been regrouped / restated, wherever necessary and appropriate.

### 3. Principles of Consolidation

- (a) The financial statements of the Parent and its subsidiary have been consolidated on a line-by-line basis by adding together the book value of like items of assets, liabilities, income and expenses, after elimination of intra-group balances and intra-group transactions resulting in unrealized Profits / Losses.
- (b) The CFS has been prepared using uniform accounting policies for like transactions and other events in similar circumstances and is presented, to the extent possible, in the same manner as the Parent's separate financial statements.
- (c) Non-controlling interest in the net assets of subsidiary is identified and presented in the Consolidated Balance Sheet separately from liabilities and equity of the Parent's shareholders. Non-controlling interest in the net assets of subsidiary consists of:
  - (i) The amount of subscribed equity share capital attributable to non-controlling interest during the year.
  - (ii) The movement of non-controlling interest in equity since the date the parent subsidiary relationship came into existence.

- (d) The CFS includes the share of profit / loss of the associate companies that are accounted for using equity method in accordance with Ind AS 28. Accordingly, the share of profit /loss of the associates (the loss being restricted to the cost of investment) has been added / deducted from the cost of investment. The most recent available financial statements of the associates are used in applying the equity method.
- (e) Under equity method of accounting, the investments are initially recognized at the fair value of net asset of Associate Companies from the date on which it becomes an associate and any difference between the cost of the investment and the Parent's share of the net fair value of the investee's identifiable assets and liabilities is accounted for as follows:
  - (i) Any excess of the entity's share of the net fair value of the investee's identifiable assets and liabilities over the cost of the investment is recognised directly in equity as capital reserve in the period in which the investment is acquired.
  - (ii) Subsequently, the carrying amount of investment is adjusted to recognize the share of post-acquisition profits or losses of its Associates in the Parent's Statement of Profit & Loss.
  - (iii) The equity method shall be discontinued from the date when the investment ceases to be an Associate and it shall measure the retained interest shall be measured at fair value. The fair value of the retained interest shall be regarded as its fair value on initial recognition as a financial asset. The difference between the fair value of retained interest & any proceeds from disposing of a part interest in the Associate and the carrying amount of investment at the date the equity method was discontinued will be recognized in profit or loss.
- (f) Dividend received or receivable from Associates are recognized as a reduction in the carrying amount of the Investment.
- (g) Unrealised gains on transactions between the Group and its associates are eliminated to the extent of the Company's interest in these entities. Unrealised losses are also eliminated to the extent of the Group's interest in these entities unless the transaction provides evidence of an impairment of the asset transferred.
- (h) At each reporting date, the Group determines whether there is any objective evidence that the investment in the associate is impaired. If there is such evidence, the Group provides for impairment as the difference between the recoverable amount of the associate and its carrying value, and then recognizes the loss as 'Share of profit of an associates' in the Statement of Profit & Loss.

### 4. Basis of Measurement

The consolidated financial statements have been prepared on accrual basis under historical cost convention except for certain financial instruments (Refer to Note No. 5(S) - Accounting Policy for Financial Instruments) and defined benefit plan assets which are measured at fair value.



### 5. Significant Accounting Policies

### A. Inventories

- (i) Raw-materials, Stores & Spares, Fuel, Packing materials etc., are valued at cost, computed on a moving weighted average basis including the cost incurred in bringing the inventories to their present location and condition after providing for obsolescence and other losses or net realisable value whichever is lower. Inventories are usually written down to net realisable value, if the finished products, in which they will be used, are expected to be sold below cost. However, the inventories are considered to be realizable at cost, if the finished products, in which they will be used, are expected to be sold at or above cost.
- (ii) Process stock is valued at weighted average cost including the cost of conversion with systematic allocation of production overheads based on normal capacity of production facilities but excluding borrowing cost, or net realisable value whichever is lower. Factory administration overheads to the extent attributable to bring the inventories to their present location and condition are also included in the valuation of Process stock.
- (iii) Finished goods are valued at cost or net realisable value whichever is lower. Cost includes cost of conversion with systematic allocation of production overheads based on normal capacity of production facilities and other costs but excluding borrowing cost, incurred in bringing the inventory to their present location and condition. Finished goods include stock-in-trade also which comprises cost of purchase and other cost incurred in bringing the inventories to the present location and condition. Cost is determined on a moving weighted average basis.

Net realisable value is the estimated selling price in the ordinary course of business less estimated costs of completion and estimated costs necessary to make the sale.

### B. Statement of Cash Flows

- (i) Cash flows are presented using indirect method, whereby profit / (loss) before tax is adjusted for the effects of transactions of non-cash nature and any deferrals or accruals of past or future cash receipts or payments.
- (ii) Cash comprises cash on hand and demand deposits with banks. Cash equivalents are short-term balances with original maturity of less than 3 months, highly liquid investments that are readily convertible into cash, which are subject to insignificant risk of changes in value.
- (iii) Bank borrowings are generally considered to be financing activities. However, where bank overdrafts that are repayable on demand form an integral part of an entity's cash management, bank overdrafts are included as a component of cash and cash equivalents for the purpose of Statement of Cash flows.



### C. Dividend distribution to Equity shareholders

Interim dividend paid is recognised on approval by Board of Directors. Final dividend distribution to Shareholders is recognised in the period in which the dividends are approved by the Shareholders. Dividend together with applicable taxes is recognised directly in Other Equity.

### D. Income Taxes

- (i) Current tax is the amount of tax payable on the taxable income for the year as determined in accordance with the applicable tax rates, the provisions of the Income Tax Act, 1961 and other applicable tax laws including the relevant transfer pricing regulations prescribed thereunder, read with applicable judicial precedents or interpretations, wherever relevant
- (ii) Minimum Alternate Tax (MAT) paid in accordance with the tax laws, which gives future economic benefits in the form of adjustment to future tax liability, is recognised as an asset viz. MAT Credit Entitlement, to the extent there is convincing evidence that the Company will pay normal Income tax and it is highly probable that future economic benefits associated with it will flow to the Company during the specified period. The Company reviews the "MAT Credit Entitlement" at each Balance Sheet date and writes down the carrying amount of the same to the extent there is no longer convincing evidence to the effect that the Company will pay normal Income tax during the specified period. The MAT Credit Entitlement being unused tax credits that are carried forward by the Company for a specified period, is grouped under Deferred Tax.
- (iii) Current tax assets and liabilities are offset, when the Company has legally enforceable right to set off the recognised amounts and intends to settle the asset and the liability on a net basis.
- (iv) Deferred tax is recognised using the balance sheet approach on temporary differences between the tax bases of assets and liabilities and their carrying amounts for financial reporting at the reporting date.
- (v) Deferred tax assets and liabilities are measured at the tax rates that are expected to apply in the year where the asset is realised or the liability is settled, based on tax rates (and tax laws) that have been enacted or substantively enacted at the reporting date.
- (vi) Deferred tax assets and liabilities are offset if such items relate to taxes on income levied by same governing tax laws and the Company has legally enforceable right to such set off current tax assets against current tax liabilities.

(vii) Both current tax and deferred tax relating to items recognised outside the Profit or Loss is recognised either in "Other Comprehensive Income" or directly in "Equity" as the case may be.

### E. Property, Plant and Equipment's (PPE)

- (i) PPEs are stated at cost of acquisition or construction less accumulated depreciation and impairment losses if any, except freehold land which is carried at cost. The cost comprises of purchase price, import duties, non-refundable purchase taxes (net of tax credits wherever applicable), borrowing cost if capitalisation criteria are met and directly attributable cost of bringing the asset to its working condition for the intended use.
- (ii) Subsequent expenditures are included in the assets' carrying amount and recognised as a separate asset, as appropriate, only when it is probable that future economic benefits associated with the item will flow to the Company and the cost of the item can be measured reliably.
- (iii) Spares which meet the definition of PPE are capitalised from the date when it is available for use. Other expenses on fixed assets, including day-to-day repair and maintenance expenditure and cost of replacing parts that does not meet the capitalisation criteria are charged to the Statement of Profit and Loss for the period during which such expenses are incurred.
- (iv) The Company identifies the significant parts of plant and equipment separately which are required to be replaced at intervals. Such parts are depreciated separately based on their specific useful lives. The cost of replacement of significant parts are capitalised and the carrying amount of replaced parts are de-recognised. When each major inspection / overhauling is performed, its cost is recognised in the carrying amount of the item of PPE as a replacement if the recognition criteria are satisfied. Any remaining carrying amount of the cost of the previous inspection/overhauling (as distinct from physical parts) is de-recognised.
- (v) The cost of major inspection / overhauling is recognised in the carrying amount of the item of PPE as a replacement if the recognition criteria are satisfied. Any remaining carrying amount of the cost of the previous inspection/overhauling (as distinct from physical parts) is de-recognised.
- (vi) The Company follows the useful lives of the significant parts of certain class of PPE on best estimate basis upon technical advice, as detailed below, that are different

from the useful lives prescribed under Part C of Schedule II of the Companies Act, 2013:

Type of Plant and Machinery	Useful life of such components ranging from
Building	3 to 60 years
Textile Machines / Equipment	10 to 25 years
Wind Mills	5 to 30 years
HFO / DG Set	12 to 25 years
Solar Panel	25 years
Furniture and Fixtures	3 to 10 years
Electrical Machineries	3 to 25 years
Motor cars given to employees as per company's scheme	6 to 8 years

- (vii) PPE acquired in full or part exchange for another asset are recorded at the fair market value or the net book value of the asset given up, adjusted for any balancing cash transaction. Fair market value is determined either for the assets acquired or asset given up, which ever is more clearly evident.
- (viii) PPEs are eliminated from the financial statements on disposal. Gains or losses arising from disposal, measured as the difference between the net disposal proceeds and the carrying amount of such assets, are recognised in the Statement of Profit and Loss. Amount received towards PPE that are impaired and derecognized in the financial statements, are recognized in Statement of Profit and Loss, when the recognition criteria are met.
- (ix) Depreciation is the systematic allocation of the depreciable amount of an asset over its useful life on a straight line method. The depreciable amount for assets is the cost of an asset, or other amount substituted for cost, less 5% being its residual value, except for process control systems whose residual value is considered as Nil.
- (x) Depreciation for PPE on additions is calculated on pro-rata basis from the date of such additions. For deletion / disposals, the depreciation is calculated on *pro-rata* basis up to the date on which such assets have been discarded / sold.
- (xi) The residual values, useful lives and methods of depreciation of property, plant and equipment are reviewed at each reporting date and adjusted prospectively, if appropriate.

### F. Capital Work in progress / Capital Advances

Capital work in progress includes cost of property, plant and equipment under installation, under development including related expenses and attributable interest as at the reporting date.

Advances given towards acquisition / construction of PPE outstanding at the reporting date are disclosed as 'Capital Advances' under 'Other Non-Current Assets'.

### G. Leases

- (i) Ind AS 116 requires lessees to account for all leases under a single on-balance sheet model. The Company, as a lessee, upon transition to Ind AS 116, elected to measure the lease liability for all leases whose non-cancellable leases is more than 12 months, at the present value of remaining lease payments discounted using the incremental borrowing rate at the date of initial application and recognise the rightof-use asset at an amount equal to the lease liability, adjusted for prepaid lease payments recognised in the balance immediately before the date of initial application.
- (ii) The determination of whether an arrangement is, or contains, a lease is based on the substance of the arrangement at the inception date whether fulfilment of arrangement is dependent on the use of an underlying asset and the arrangement conveys the right to control the use of an identified asset for a period of time in exchange for consideration.

### Company as a Lessee

- (i) The Company recognises a right-of-use asset and a lease liability at the lease commencement date. The right-of-use asset is initially measured at cost, which comprises the initial amount of the lease liability adjusted for any lease payments made at or before the commencement date, plus any initial direct costs incurred and an estimate of costs to dismantle and remove the underlying asset or to restore the underlying asset or the site on which it is located, less any lease incentives received.
- (ii) The right-of-use asset is subsequently depreciated using the straight-line method from the commencement date to the earlier of the end of the useful life of the right-of-use asset or the end of the lease term.
- (iii) The estimated useful lives of right-of-use assets are determined on the same basis as those of property and equipment. In addition, the right-of-use asset is periodically reduced by impairment losses, if any.
- (iv) The Company presents right-of-use assets that do not meet the definition of investment property in 'Property, Plant and Equipment' and Lease liabilities in 'Finance Liabilities' in the Balance sheet.
- (v) The Company has opted not to recognise right-of-use assets and lease liabilities for short-term leases that have a lease term of 12 months or less. The Company recognises the lease payments associated with these leases as an expense on a straight-line basis over the lease term.



### Company as a Lessor

The lease arrangements where the risks and rewards incidental to ownership of an asset substantially vests with the Lessor are recognised as operating lease. Operating lease receipts are recognised in the Statement of Profit and Loss on straight line basis over the lease terms except where the payments are structured to increase in line with the general inflation to compensate for the expected inflationary cost increases. The Company do not have any finance leases arrangements.

### H. Revenue Recognition

### (i) Revenue from Operations

### a) Sale of products

Revenue from product sales is recognized when the company transfers control of the product to customers at a point in time. The transaction price is the amount of consideration to which the company expects to be entitled in exchange for transferring goods to the customer. It comprises of invoice value of goods after deducting discounts, volume rebates and applicable taxes on sale including GST. The Company provides discounts to customers on the achievement of the performance criteria based on agreed terms and conditions. The financing component with regard to sale of products are excluded from Revenue from operations and recognized as Interest Receipts. The company do not have any non-cash consideration.

### b) Power generated from Windmills

Power generated from windmills that are covered under wheeling & banking arrangement with TANGEDCO are consumed at Factories. The monetary values of such power generated that are captively consumed are not recognised as revenue, but have been set off against the cost of power & fuel.

### c) Scrap sales

Scrap sales is recognized when the Company transfers control of the product to customers.

### d) Income from Job Work

Income from job work is recognized on the proportion of work executed as per the contract / agreement.

### (ii) Other Income

a. Interest income is recognised using the Effective Interest Rate (EIR) method. EIR is the rate that exactly discounts the estimated future cash payments or receipts over the expected life of the financial instrument or a shorter period where appropriate, to the gross carrying amount of the financial asset or to the authorised cost of a financial liability.

- b. Dividend income is recognised when the Company's right to receive dividend is established.
- c. Rental income from operating lease on Property, Plant and Equipments is recognised on a straight line basis over the terms of the relevant lease.

### I. Employee Benefits

- (i) Short-term employee benefits viz., Salaries and Wages are recognized as an expense at the undiscounted amount in the Statement of Profit and Loss for the year in which the related service is rendered.
- (ii) Defined Contribution Plan viz., Contributions to Provident Fund and Superannuation Fund are recognized as an expense in the Statement of Profit and Loss for the year in which the employees have rendered services.
- (iii) The Company contributes monthly to Employees' Provident Fund & Employees' Pension Fund administered by the Employees' Provident Fund Organisation, Government of India, at 10% / 12% of employee's basic salary. The Company has no further obligations.
- (iv) The Company also contributes for superannuation a sum equivalent to 15% of the officer's eligible annual basic salary. Out of the said 15% contribution, a sum upto ₹ 1.50 Lakhs per annum is remitted to The Ramaraju Surgical Cotton Mills Limited Officers' Superannuation Trust Fund administered by trustees and managed by LIC of India. The balance amount, if any, is paid as salary. There are no further obligations in respect of the above contribution plan.
- (v) The Company has its own Defined Benefit Plan viz., an approved Gratuity Fund for its employees including employees in subsidiary company. It is in the form of lump sum payments to vested employees on resignation, retirement, death while in employment or on termination of employment, for an amount equivalent to 15 days' basic salary for each completed year of service. Vesting occurs upon completion of five years of continuous service. Based on the Actuarial Valuation by an independent external actuary, the Company makes annual contributions to the trust administered by the company as at the reporting date using Projected Unit Credit method. The funds are managed by LIC of India
- (vi) The Company provides for expenses towards compensated absences provided to its employees. The expense is recognized at the present value of the amount payable determined based on an independent external actuarial valuation as at the Balance Sheet date, using Projected Unit Credit method.
- (vii) Remeasurement of net defined benefit asset / liability comprising of actuarial gains or losses arising from experience adjustments and changes in actuarial assumptions are charged / credited to other comprehensive income in the period in which they arise and immediately transferred to retained earnings. Other costs are accounted in the Statement of Profit and Loss.



### J. Government Grants

- (i) Government grants are recognised at fair value where there is a reasonable assurance that the grant will be received and all the attached conditions are complied with.
- (ii) In case of revenue related grant, the income is recognised on a systematic basis over the period for which it is intended to compensate an expense and is disclosed under "Other operating revenue" or netted off against corresponding expenses wherever appropriate. Receivables of such grants are shown under "Other Financial Assets". Export benefits are accounted for in the year of exports based on eligibility and when there is no uncertainty in receiving the same. Receivables of such benefits are shown under "Other Financial Assets"
- (iii) Government grants relating to the purchase of property, plant and equipment are included in non-current liabilities as deferred grant income and are credited to the statement of profit and loss on a systematic basis over the expected lives of the related assets.

### K. Foreign currency transactions

- (i) The financial statements are presented in Indian Rupees, which is also the Company's functional currency.
- (ii) All transactions in foreign currency are recorded on initial recognition at their functional currency exchange rates prevailing on that date.
- (iii) Monetary assets and liabilities in foreign currencies outstanding at the reporting date are translated to the functional currency at the exchange rates prevailing on the reporting date and the resultant gains or losses are recognised during the year in the Statement of Profit and Loss.
- (iv) Non-monetary items which are carried at historical cost denominated in foreign currency are reported using the exchange rates at the date of transaction.

### L. Borrowing Costs

- (i) Borrowing cost include interest computed using Effective Interest Rate method, interest on lease liabilities, amortisation of ancillary costs incurred and exchange differences arising from foreign currency borrowings to the extent they are regarded as an adjustment to the interest cost.
- (ii) Borrowing costs that are directly attributable to the acquisition, construction, production of a qualifying asset are capitalised as part of the cost of that asset which takes substantial period of time to get ready for its intended use. The Company determines the amount of borrowing cost eligible for capitalisation by applying capitalisation rate to the expenditure incurred on such cost. The capitalisation rate is determined based

on the weighted average rate of borrowing cost applicable to the borrowings of the Company which are outstanding during the period, other than borrowings made specifically towards purchase of the qualifying asset. The amount of borrowing cost that the Company capitalises during the period does not exceed the amount of borrowing cost incurred during that period. All other borrowings cost are expensed in the period in which they occur.

### M. Earnings per Share

- (i) Earnings per share is calculated by dividing the profit / (loss) attributable to equity shareholders by the weighted average number of equity shares.
- (ii) Where an item of income or expense which is otherwise required to be recognised in the Statement of Profit and Loss is debited or credited to Equity, the amount in respect thereof is suitably adjusted in Net profit for the purpose of computing Earnings per share.
- (iii) The Company do not have any potential equity shares.

### N. Impairment of Non-Financial Assets

- (i) The carrying values of assets include property, plant and equipment, investment properties, cash generating units and intangible assets are reviewed for impairment at each reporting date, if there is any indication of impairment based on internal and external factors.
- (ii) Non-financial assets are treated as impaired when the carrying amount of such asset exceeds its recoverable value. After recognition of impairment loss, the depreciation for the said assets is provided for remaining useful life based on the revised carrying amount, less its residual value if any, on straight line basis.
- (iii) An impairment loss is charged to the Statement of Profit and Loss in the year in which an asset is identified as impaired.
- (iv) An impairment loss is reversed when there is an indication that the impairment loss may no longer exist or may have decreased.

### O. Provisions, Contingent Liabilities and Contingent Assets

- (i) Provisions involving substantial degree of estimation in measurement are recognised when there is a present obligation as a result of past events and it is probable that there will be an outflow of resources embodying economic benefits in respect of which a reliable estimate can be made.
- (ii) Provisions are discounted if the effect of the time value of money is material, using pre-tax rates that reflects the risks specific to the liability. When discounting is used, an increase in the provisions due to the passage of time is recognised as finance



cost. These provisions are reviewed at each Balance Sheet date and adjusted to reflect the current best estimates.

- (iii) Insurance claims are accounted on the basis of claims admitted or expected to be admitted and to the extent that the amount recoverable can be measured reliably and it is reasonable to expect ultimate collection. Any subsequent change in the recoverability is provided for. Contingent Assets are not recognised.
- (iv) Contingent liability is a possible obligation that may arise from past events and its existence will be confirmed only by occurrence or non-occurrence of one or more uncertain future events not wholly within the control of the Company or it is not probable that an outflow of resources embodying economic benefits will be required to settle the obligation and the same are not recognised but disclosed in the financial statements.

### P. Business Combinations

Business Combinations have been accounted for using the acquisition method under the provisions of Ind AS 103, Business Combinations.

The cost of an acquisition is measured at the fair value of the asset transferred, equity instruments issued and liabilities incurred or assumed at the date of acquisition, which is the date on which control is transferred to the Group. The cost of acquisition also includes the fair value of any contingent consideration. Identifiable assets acquired and liabilities and contingent liabilities assumed in a business combination are measured initially at their fair value on the date of acquisition.

The interest of non-controlling shareholders is initially measured either at fair value or at the non-controlling interests' proportionate share of the acquiree's identifiable net assets. The choice of measurement basis is made on an acquisition-by-acquisition basis. Subsequent to acquisition, the carrying amount of non-controlling interests is the amount of those interests at initial recognition plus the non-controlling interests share of subsequent changes in equity of subsidiary.

The purchase price is allocated to assets acquired and liabilities assumed based upon the determination of fair values at the date of acquisition.

The excess of the purchase consideration paid over the fair value of net assets acquired has been attributed to goodwill.

### Q. Goodwill

(i) Goodwill comprises the portion of the purchase price for an acquisition that exceeds the Group's share in the identifiable assets, with deductions for liabilities, calculated on the date of acquisition.

(ii) Goodwill is deemed to have an indefinite useful life and is reported at acquisition value. An impairment test of goodwill is conducted once every year or more often if there is an indication of a decrease in value.

### R. Intangible Assets

- (i) The costs of computer software acquired and its subsequent improvements are capitalised. Internally generated software is not capitalized and the expenditure is recognized in the Statement of Profit and Loss in the year in which the expenditure is incurred.
- (ii) Intangible Assets are amortised over their estimated useful life on straight line method. The estimated useful lives of intangible assets are assessed by the internal technical team as detailed below, that are different from the useful lives prescribed under Part C of Schedule II of the Companies Act, 2013:

Nature of Intangible Assets	Estimated Useful Life
Computer Software	6 years

- (iii) The intangible assets that are under development phase are carried at cost including related expenses and attributable interest, and are recognised as Intangible assets under development.
- (iv) The residual values, useful lives and methods of amortisation of intangible assets are reviewed at each reporting date and adjusted prospectively, if appropriate.

### S. Investment Properties

- (i) An investment in land or buildings both furnished and unfurnished, which are held for earning rentals or capital appreciation or both rather than for use in the production or supply of goods or services or for administrative purposes or sale in the ordinary course of business, are classified as investment properties.
- (ii) Investment properties are stated at cost, net of accumulated depreciation and impairment loss, if any except freehold land which is carried at cost.
- (iii) The Company identifies the significant parts of investment properties separately which are required to be replaced at intervals. Such parts are depreciated separately based on their specific useful lives determined on best estimate basis upon technical advice. The cost of replacement of significant parts are capitalised and the carrying amount of replaced parts are de-recognised. Other expenses including day-to-day repair and maintenance expenditure and cost of replacing parts that does not meet the capitalisation criteria, are charged to the Statement of Profit and Loss for the period during which such expenses are incurred.



(iv) Depreciation on investment properties are calculated on straight-line method based on useful life of the significant parts as detailed below:

Asset type	Useful Life
Buildings under Investment properties	60 years

- (v) Investment properties are eliminated from the financial statements on disposal or when no further benefit is expected from its use. Gains or losses arising from disposal, measured as the difference between the net disposal proceeds and the carrying amount of such investment properties, are recognised in the Statement of Profit and Loss. Amount receivable towards investment properties that are impaired and derecognized in the financial statements, are recognized in Statement of Profit and Loss, when the recognition criteria are met.
- (vi) The residual values, useful lives and methods of depreciation of investment properties are reviewed periodically included at each reporting date.

### T. Operating Segments

The Company has Three operating/reportable segments viz. Textiles, Surgicals and wind Power Generation from Wind Mills.

The inter-segment transfers of units of power from windmills are recognized at the applicable tariff rates of the electricity boards for the purpose of segment reporting as per the relevant accounting standard. Operating segment has been identified on the basis of nature of products and reported in a manner consistent with the internal reporting provided to Chief Operating Decision Maker.

Costs are allocated to the respective segment based upon the actual incidence of respective cost. Unallocated items include general other income and expenses which are not allocated to any business segment.

### **U.** Financial Instruments

- (i) A financial instrument is any contract that gives rise to a financial asset of one entity and a financial liability or equity instrument of another entity.
- (ii) Financial assets and liabilities are offset and the net amount is presented in the Balance sheet when and only when the Company has a legal right to offset the recognised amounts and intends either to settle on a net basis or to realise the assets and settle the liabilities simultaneously.
- (iii) The Company initially determines the classification of financial assets and liabilities. After initial recognition, no re-classification is made for financial assets which are categorised as equity instruments at FVTOCI and financial assets / liabilities that are specifically designated as FVTPL. However, other financial assets are re-classifiable when there is a change in the business model of the Company. When the Company

reclassifies the financial assets, such reclassifications are done prospectively from the first day of the immediately next reporting period. The Company does not restate any previously recognised gains, losses including impairment gains or losses or interest.

### V. Financial Assets

- (i) Financial assets comprise of investments in equity, trade receivables, cash and cash equivalents and other financial assets.
- (ii) Depending on the business model (i.e) nature of transactions for managing those financial assets and its contractual cash flow characteristics, the financial assets are initially measured at fair value and subsequently measured and classified at:
  - a) Amortised cost; or
  - b) Fair value through other comprehensive income (FVTOCI); or
  - c) Fair value through profit or loss (FVTPL)

Amortised cost represents carrying amount on initial recognition at fair value plus or minus transaction cost.

(iii) Financial assets are measured at FVTPL except for those financial assets whose contractual terms give rise to cash flows on specified dates that represents solely payments of principal and interest thereon, are measured as detailed below depending on the business model:

Classification	Business Model
Amortised cost	The objective of the Company is to hold and collect the contractual cash flows till maturity. In other words, the Company do not intend to sell the instrument before its contractual maturity to realise its fair value changes.
FVTOCI	The objective of the Company is to collect its contractual cash flows and selling financial assets.

(iv) The Company has accounted for its investments in associates at cost. The Company has exercised an irrevocable option at time of initial recognition to measure the changes in fair value of other equity investments at FVTOCI. Accordingly, the Company classifies its financial assets for measurement as below:

Classification	Name of Financial Assets
Amortised cost	Trade receivables, Loans and advances to employees and related parties, deposits, IPA receivable, interest receivable, unbilled revenue and other advances recoverable in cash or kind.

Classification	Name of Financial Assets
FVTOCI	Equity investments in companies other than Associates as an option exercised at the time of initial recognition.
FVTPL	Forward exchange contracts.

- (v) Financial assets are derecognised (i.e) removed from the financial statements, when its contractual rights to the cash flows expire or upon transfer of the said assets. The Company also derecognises when it has an obligation to adjust the cash flows arising from the financial asset with third party and either upon transfer of:
  - a. significant risk and rewards of the financial asset, or
  - b. control of the financial asset

However, the Company continue to recognise the transferred financial asset and its associated liability to the extent of its continuing involvement, which are measured on the basis of retainment of its rights and obligations of financial asset.

- (vi) Upon derecognition of its financial asset or part thereof, the difference between the carrying amount measured at the date of recognition and the consideration received including any new asset obtained less any new liability assumed shall be recognised in the Statement of Profit and Loss.
- (vii) For impairment purposes, significant financial assets are tested on individual basis at each reporting date. Other financial assets are assessed collectively in groups that share similar credit risk characteristics. Accordingly, the impairment testing is done retrospectively on the following basis:

Name of Financial asset	Impairment testing methodology
Trade receivables	Expected Credit Loss model (ECL) is applied. The ECL over lifetime of the assets are estimated by using a provision matrix which is based on historical loss rates reflecting current conditions and forecasts of future economic conditions which are grouped on the basis of similar credit characteristics such as nature of industry, customer segment, past due status and other factors that are relevant to estimate the expected cash loss from these assets.
Other Financial assets	When the credit risk has not increased significantly, 12 month ECL is used to provide for impairment loss. When there is significant change in credit risk since initial recognition, the impairment is measured based on probability of default over the life time. If, in a subsequent period, credit quality of the instrument improves such that there is no longer a significant increase in credit risk since initial recognition, then the entity reverts to recognising impairment loss allowance based on 12 month ECL.

### W. Financial Liabilities

- (i) Financial liabilities comprise of Borrowings from Banks, Trade payables, Derivative financial instruments, Financial guarantee obligation and other financial liabilities.
- (ii) The Company measures its financial liabilities as below:

Measurement basis	Name of Financial liabilities
Amortised Cost	Borrowings, Trade payables, Interest accrued, Unclaimed / Disputed dividends, Security deposits and other financial liabilities not for trading.
FVTPL	Foreign exchange Forward contracts being derivative contracts do not qualify for hedge accounting under Ind AS 109 and other financial liabilities held for trading.

### X. Fair Value Measurement

- (i) Fair value is the price that would be received to sell an asset or paid to transfer a liability in an orderly transaction between market participants at the measurement date.
- (ii) The fair value of an asset or a liability is measured using the assumptions that the market participants would use when pricing the asset or liability, assuming that the market participants act in the economic best interest.
- (iii) All assets and liabilities for which fair value is measured are disclosed in the financial statements are categorised within fair value hierarchy based on the lowest level input that is significant to the fair value measurement as a whole. The fair value hierarchy is described as below:
  - Level 1: Unadjusted quoted prices in active markets for identical assets or liabilities
  - Level 2: Valuation techniques for which the lowest level inputs that are significant to the fair value measurement is directly or indirectly observable.
  - Level 3: Valuation techniques for which the lowest level inputs that are significant to the fair value measurement is unobservable.
- (iv) For assets and liabilities that are recognised in the Balance sheet on a recurring basis, the company determines whether transfers have occurred between levels in the hierarchy by reassessing categorisation at the end of each reporting period (i.e) based on the lowest level input that is significant to the fair value measurement as a whole.
- (v) For the purpose of fair value disclosures, the company has determined the classes of assets and liabilities based on the nature, characteristics and risks of the assets or liabilities and the level of the fair value hierarchy as explained above.



(vi) The basis for fair value determination for measurement and / or disclosure purposes is detailed below:

### a) Investments in Equity

The fair value is determined by reference to their quoted prices at the reporting date. In the absence of the quoted price, the fair value of the equity is measured using valuation techniques.

### b) Trade and Other Receivables

The fair value is estimated as the present value of the future cash flows, discounted at the market rate of interest at the reporting date. However, the fair value generally approximates the carrying amount due to the short term nature of such assets.

### c) Investment Properties

The fair value is determined for disclosure purposes based on an annual evalution performed by an internal technical team measured using the technique of quoted prices for similar assets in the active markets and further moderated by market corroborated inputs.

### 6. Significant Estimates and Judgements

The preparation of the financial statements requires management to make judgements, estimates and assumptions that affect the reported amounts of revenues, expenses, assets and liabilities and the accompanying disclosures, and the disclosure of contingent liabilities. Actual results could vary from these estimates. The estimates and underlying assumptions are reviewed on an on-going basis. Revisions to accounting estimates are recognised in the period in which the estimate is revised if the revision effects only that period or in the period of the revision or future periods, if the revision affects both current and future years.

Accordingly, the management has applied the following estimates / assumptions / judgements in preparation and presentation of financial statements:

The Company has considered the possible effects that may result from the pandemic relating to CoVID-19 on the carrying amounts of receivables, inventories, other financial / other non-financial assets. In developing the assumptions relating to the possible future uncertainties in the economic conditions because of this pandemic, the Company, as at the date of approval of these financial statements, has used internal and external sources of information from market sources on the expected future performance of the Company. The impact of CoVID-19 on the Company's financial statements may differ from that estimated as at the date of approval of these financial statements due to prevailing uncertainties.

### (i) Revenue Recognition

Significant management judgment is exercised in determining the transaction price and discounts to customer which is based on market factors namely demand and supply. The company offers credit period to customers and management judgment is exercised in assessing whether a contract contains a significant financing component.

### (ii) Property, Plant and Equipment, Intangible Assets and Investment Properties

The residual values and estimated useful life of PPEs, Intangible Assets and Investment Properties are assessed by the technical team at each reporting date by taking into account the nature of asset, the estimated usage of the asset, the operating condition of the asset, past history of replacement and maintenance support. Upon review, the management accepts the assigned useful life and residual value for computation of depreciation/amortisation. Also, management judgement is exercised for classifying the asset as investment properties or vice versa.

### (iii) Current Taxes

Calculations of income taxes for the current period are done based on applicable tax laws and management's judgement by evaluating positions taken in tax returns and interpretations of relevant provisions of law.

### (iv) Deferred Tax Asset (Including MAT Credit Entitlement)

Significant management judgement is exercised in determining whether the investments in associates are impaired or not is on the basis of this nature of long term strategic investments and business projections.

### (v) Provisions

The timing of recognition requires application of judgment to existing facts and circumstance that may be subject to change. The litigations and claims to which the Company is exposed are assessed by the management and in certain cases with the support of external experts. The amounts are determined by discounting the expected future cash flows at a pre-tax rate that reflects the current market assessments of the time value of money and the risks specific to the liability.

### (vi) Contingent Liabilities

Management judgment is exercised for estimating the possible outflow of resources, if any, in respect of contingencies / claims / litigations against the Company as it is not possible to predict the outcome of pending matters with accuracy.

### (vii) Impairment of Trade receivables

The impairment for trade receivables are done based on assumptions about risk of default and expected loss rates. The assumptions, selection of inputs for calculation of impairment are based on management judgement considering the past history, market conditions and forward looking estimates at the end of each reporting date.

### (viii) Impairment of Non-financial assets (PPE/Intangible Assets/Investment Properties)

The impairment of non-financial assets is determined based on estimation of recoverable amount of such assets. The assumptions used in computing the recoverable amount are based on management judgement considering the timing of future cash flows, discount rates and the risks specific to the asset.

### (ix) Defined Benefit Plans and Other long term benefits

The cost of the defined benefit plan and other long term benefits, and the present value of such obligation are determined by the independent actuarial valuer. An actuarial valuation involves making various assumptions that may differ from actual developments in future. Management believes that the assumptions used by the actuary in determination of the discount rate, future salary increases, mortality rates and attrition rates are reasonable. Due to the complexities involved in the valuation and its long term nature, this obligation is highly sensitive to changes in these assumptions. All assumptions are reviewed at each reporting date.

### (x) Fair value measurement of financial instruments

When the fair values of financial assets and financial liabilities could not be measured based on quoted prices in active markets, management uses valuation techniques including the Discounted Cash Flow (DCF) model, to determine its fair value The inputs to these models are taken from observable markets where possible, but where this is not feasible, a degree of judgement is exercised in establishing fair values. Judgements include considerations of inputs such as liquidity risk, credit risk and volatility.

### (xi) Impairment of Investments in Associates

Significant management judgement is exercised in determining whether the investment in subsidiary / associates are impaired or not is on the basis of its nature of long term strategic investments and business projections.

### (xii) Interests in other entities

Significant management judgement is exercised in determining the interests in other entities. The management believes that wherever there is a significant influence over certain companies belonging to its group, such companies are treated as Associate companies even though it holds less than 20% of the voting rights. Significant management judgement is exercised whether such associate companies are individually immaterial or not for the purpose of disclosure requirements.



# Note No. 7

Property, Plant and Equipments

Particulars         Year         Access Block			)								·		(k in Lakns)
Assers Actividies		Year			<b>Gross Block</b>				Depre	ciation		Net BI	ock
Assets  2020-21 448-47 - 1,788.00 - 2,238.47	Particulars		As at the beginn- ing of the year	Additions made during the year	Additions due to acquisition of Subsidiary	Sold / De- recognition	As at the end of the year	As at the beginn- ing of the year	For the year (Note No. 39)	Withdrawn during the year	As at the end of the year	As at the end of the year	As at the beginning of the year
2020-21         448.47         -         1,788.00         -         2,236.47         -         -         448.47         -         4,48.47         -         -         448.47         -         -         448.47         -         -         448.47         -         -         448.47         -	Tangible Assets							-		1	<del>-</del>	7	
2000-21   6.051.53   12.31   2.95.54	-	2020-21	448.47	•	1,788.00	•	2,236.47	•	•	•	•	2,236.47	448.47
2020-21         6,051,53         12,31         295,54         -         6,551,33         1,513,79         1,513,79         4,646,30	Land	2019-20	448.47		•	•	448.47		•	•	•	448.47	448.47
2009-20   66.015.95   55.58     6.051.53   1,303.61   2.10.18     1,106		2020-21	6,051.53	12.31	295.54	•	6,359.38	1,513.79	199.29	•	1,713.08	4,646.30	4,537.74
2020-21         68.44         -         68.44         -         11.06         -         11.06         -         11.06         -         11.06         -         11.06         -         11.06         -         11.06         -         11.06         -         -         11.06         -         -         11.06         -         -         11.06         -         -         11.06         -         -         11.06         -         -         11.06         -         -         11.06         -	spillolling	2019-20	6,015.95	35.58	•	•	6,051.53	1,303.61	210.18	•	1,513.79	4,537.74	4,712.34
2019-20         31,335,77         82,36         10,31         11,102         31,417,42         13,587,78         1,373,43         0.66         14,960.56         77,747,39         16,77           2020-21         23,020-21         23,020-21         23,020-21         23,020-21         24,960.82         1,236.59         40,36         14,960.56         14,960.57         17,747,39         16,20           2020-21         2,690.82         7,91         0.08         2,690.82         1,703.88         11,03         17,747,39         16,40           2020-21         2,690.82         7,91         1,20.11         6.33         1,703.88         986.94         1,745.4           2020-21         2,690.82         1,703.88         1,50.10         1,00.11         1,00.18         1,744.49 <td></td> <td>2020-21</td> <td>68.44</td> <td>•</td> <td>•</td> <td>68.44</td> <td></td> <td>11.06</td> <td>•</td> <td>11.06</td> <td>•</td> <td>•</td> <td>57.38</td>		2020-21	68.44	•	•	68.44		11.06	•	11.06	•	•	57.38
d Machinery         2020-21         31,335.77         82.36         10.31         11.102         31,417.42         13,587.78         1,373.43         0.06         14,960.55         16,466.87         17,747.99         16,773.43         10.36         16,587.78         17,747.99         17,747.99         16,773.88         16,289.55         1,289.55         1,289.55         1,289.55         1,289.55         1,289.55         1,289.55         1,289.59         1,703.88         16,30         1,703.88         16,30         1,703.88         16,30         1,703.88         16,30         1,703.88         16,30         1,703.88         16,30         17,479         16,30         17,479         17,479         17,479         16,30         17,479 <t< td=""><td>Duildings - Lease Hold</td><td>2019-20</td><td></td><td>68.44</td><td>•</td><td>•</td><td>68.44</td><td>•</td><td>11.06</td><td></td><td>11.06</td><td>57.38</td><td>•</td></t<>	Duildings - Lease Hold	2019-20		68.44	•	•	68.44	•	11.06		11.06	57.38	•
Machinery         2019-20         28,708.99         2,745.33         -         118.55         31,335.77         12,386.55         1,258.55         40.36         145.87.78         17,747.99         16.9           Machinery         2020-21         2,690.82         7.91         0.08         2,690.82         1,703.88         116.30         -         1,820.18         87.35         17,73.88         986.94         1,774.79         11.00         11.00         -         1,820.18         17,747.99         14,45         -         1,820.18         87.35         1,703.88         986.94         1,774.79         986.94         1,773.88         986.94         1,774.79         986.94         1,774.79         986.94         1,774.79         986.94         1,774.79         986.94         1,774.79         986.94         1,774.79         986.94         1,774.79         986.94         1,774.79         986.94         1,774.79         986.94         1,774.79         986.94         1,774.79         986.94         1,774.79         986.94         1,774.79         986.94         1,774.79         986.94         1,774.79         1,774.79         1,774.79         1,774.89         1,774.79         1,774.79         1,774.79         1,774.89         1,774.79         1,774.89         1,774.89	Dlant and Machinery	2020-21	31,335.77	82.36	10.31	11.02	31,417.42	13,587.78	1,373.43	99'0	14,960.55	16,456.87	17,747.99
& Office Equipments         2020-21         2,690.82         7.91         0.08         2,690.82         1,703.88         1,630         -         1,820.10         1,630.10         1,630.10         1,630.10         1,703.88         986.94         1,703.88         986.94         1,703.88         986.94         1,703.88         986.94         1,703.88         986.94         1,703.88         986.94         1,703.88         986.94         1,703.88         986.94         1,703.88         1,703.88         986.94         1,703.88         986.94         1,703.88         986.94         1,703.88         986.94         1,703.88         986.94         1,703.88         986.94         1,703.88         1,703.88         986.94         1,703.98         1,703.88         986.94         1,703.98         1,703.88         1,703.88         986.94         1,703.98         1,703.88 <td>רומוונ מווט ואומטוווופוץ</td> <td>2019-20</td> <td>28,708.99</td> <td>2,745.33</td> <td></td> <td>118.55</td> <td>31,335.77</td> <td>12,368.55</td> <td>1,259.59</td> <td>40.36</td> <td>13,587.78</td> <td>17,747.99</td> <td>16,340.44</td>	רומוונ מווט ואומטוווופוץ	2019-20	28,708.99	2,745.33		118.55	31,335.77	12,368.55	1,259.59	40.36	13,587.78	17,747.99	16,340.44
& Office Equipments         2019-20         2,649.19         48.53         -         6.90         2,690.82         1,590.10         120.11         6.33         1,703.88         986.94         1,154           & Office Equipments         2020-21         31.155         33.14         0.17         0.05         34.481         198.97         31.30         -         230.27         114.54         112.58 <t< td=""><td>Floatrical Machinery</td><td>2020-21</td><td>2,690.82</td><td>7.91</td><td>0.88</td><td>0.08</td><td>2,699.53</td><td>1,703.88</td><td>116.30</td><td>•</td><td>1,820.18</td><td>879.35</td><td>986.94</td></t<>	Floatrical Machinery	2020-21	2,690.82	7.91	0.88	0.08	2,699.53	1,703.88	116.30	•	1,820.18	879.35	986.94
& Office Equipments         2020-21         31.1.55         33.14         0.17         0.05         34.81         198.97         31.30         -         230.27         114.54         112.58         112.59         112.58         112.58         112.58         112.58         112.58         112.58         112.58         112.58         112.58         112.58         112.58         112.58         112.58         112.58         112.58         112.59         112.58         112.59         112.58         112.59         112.58         112.59         112.58         112.59         112.58         112.59         112.58         112.59         112.	בופטוויסו ויומטווויסו א	2019-20	2,649.19	48.53		06:9	2,690.82	1,590.10	120.11	6.33	1,703.88	986.94	1,059.09
2019-20   267.73   44.48   0.75   19.59   268.35   17.84   0.75   19.59   268.35   115.05   28.57   11.58   132.04   136.31   1	Filmitire & Office Equipments	2020-21	311.55	33.14		0.05	344.81	198.97	31.30		230.27	114.54	112.58
2020-21         269.35         17.84         0.75         19.59         268.35         115.05         28.57         11.58         132.04         136.31	י מוווימום א סוויכם באמוטווים וא	2019-20	267.73	44.48	•	99.0	311.55	172.31	28.80	2.14	198.97	112.58	95.42
angible Assets  2000-21 41,175.93 153.56 2,095.65 99.18 43,325.96 17,130.53 1,748.89 23.30 18,856.12 24,695.84 24, 22, 24, 25, 24, 25, 24, 25, 24, 25, 24, 25, 24, 25, 24, 25, 24, 25, 24, 25, 24, 25, 25, 25, 25, 25, 25, 25, 25, 25, 25	Volcidos	2020-21	269.35	17.84	0.75	19.59	268.35	115.05	28.57	11.58	132.04	136.31	154.30
Year         Additions ing of the beginn year         Additions the beginn year         Additions of the beginn shade         Additions acquisition         Adjustments         Adjustments         As at the beginn shade         Adjustments the year shade         As at the beginn shade         As at the beginn shade         As at the shade	מוויסום א	2019-20	236.74	32.67	•	90:0	269.35	88.38	26.68	0.01	115.05	154.30	148.36
Year         As at the beginner ing of the year         Additions year         Additions of the year         Additions of the year         As at the year         As at the beginner ing of the year         As at the year         As at the year         As at the year         As at the year         Adjustments was at the year         As at the year         Adjustments was at the year         Adjustments was at the year         As at the year         Adjustments was at the year         As at the year         Adjustments was at the year         As at the year the was at the year         As a	Total - Tandible Assats	2020-21	41,175.93	153.56	2,095.65	99.18	43,325.96	17,130.53	1,748.89	23.30	18,856.12	24,469.84	24,045.40
Year         Abditions ing of the beginn year         Additions at the beginn ing of the beginn year         Additions and a during beginn the beginn ing of the beginn ing of the beginn ing of the beginn year         As at during additions and a during during beginn the beginn ing of the beginn	Total - Tailgible Assets	2019-20	38,327.07	2,975.03		126.17	41,175.93	15,522.95	1,656.42	48.84	17,130.53	24,045.40	22,804.12
As at Additions the beginn- made during acquisition year the year at the year and of the beginn- year the year and of the beginn- year the year and of Subsidiary acquisition and the year the year the year and of Subsidiary and the year the year the year and the year the year and the year and the year the year and the year the year and the year the year the year and the year th		Year		Gro	ss Block				Depreciatio	n		Net BI	ock
2020-21	Particulars		As at the beginning of the	_	Additions due to acquisition	Deductions / Adjustments	As at the end of the year	As at the beginning of the	For the year (Note	Deductions / Adjustments	As at the end of the year	As at the end of the year	As at the beginning of the
2020-21         181.60         -         -         154.46         27.14         175.49         4.29         154.46         25.32           2019-20         181.60         -         -         181.60         -         175.49         0.70         -         175.49	Intangible Assets		5	5				500	(2)				5
2019-20 181.60 181.60 174.79 0.70 - 175.49	Computer Software	2020-21	181.60	•	•	154.46	27.14	175.49	4.29	154.46	25.32	1.82	6.11
	COLLINAIS COLLWAIS	2019-20	181.60	•	•	•	181.60	174.79	0.70	•	175.49	6.11	6.81

Notes: (a) Borrowings cost have been capitalised for current year - NIL (PY: ₹ 27.58 Lakhs)

(b) All the Fixed Assets has been pledged as security for borrowings.

(c) During the FY 2020-21 we have foreclose the Lease Agreement with IIFL, Chennai

(d) Deductions / adjustments represent intangible assets de-recognised from the financial statements since no future economic benefit is expected.

(e) All the title deeds of immovable properties are held in the name of the Company.
(f) The Company has not revalued its Property, Plant and Equipment and Intangible Assets since the Company has adopted cost model as its accounting policy to an entire class of Property, Plant and Equipment in accordance with Ind AS 16 & Intangible Assets in accordance with Ind AS 38



			(₹ i	n Lakhs)
	31-	As at 03-2021	31	As at -03-2020
Note No. 8				
Goodwill				
Goodwill on acquisition of subsidiary Refer Note No. 46		69.12		
Note No. 9				
Investment Property				
Building				
As at the Beginning of the year	8.72		8.72	
Addition / Sale		_		
As at the end of the year		8.72		8.72
Less: Accumulated depreciation as at the beginning of the year	2.73		2.54	
Depreciation for the year	0.19	_	0.19	
Accumulated depreciation as at the end of the year		2.92		2.73
Net Block		5.80		5.99
Total Investment Property		5.80		5.99
Information regarding income and expenditure of Investment property Rental Income from Investment Properties				
Direct Operating Expenses		_		_
Profit arising from Investment Properties before Depreciation and Indirect Ex	penses			
Less: Depreciation		(0.19)		(0.19)
Profit arising from Investment Properties before Indirect Expenses		(0.19)		(0.19)
Fair Value of Investment Property		118.32		118.32

### Notes:

The Company's investment properties consists of 1 flat at Krishna Tower Adyar, Chennai.

The Company measured all of its Investment Properties at Cost in accordance with Ind AS 40.

The fair valuation of these investment property are determined by an internal technical team, who are specialists in valuing these types of investment properties by using the technic of quoted prices for similar assets in active markets or recent price of similar properties in less active markets and adjusted to reflect those differences. Since the valuation is done by internal technical team as at 31<sup>st</sup> March, 2020 and the same has been considered as on 31<sup>st</sup> March, 2021, the fair value of investment property as disclosed above is not based on valuation by a register valuer as defined under Rule 2 of Companies (Registered Valuers and Valuation) Rules, 2017.

The Company has no restrictions on the disposal of its investment properties and no contractual obligations to purchase, construct or develop investment properties or for repairs, maintenance and enhancements.

Fair value hierarchy disclosures for investment properties have been provided in Note No. 52.



Note No. 10

/ A \ I

(A) Investment Accounted for using the	Equity Metho	od			(₹ in Lakhs)
	Face Value per Share	As at 31-03-2021 No. of Shares	As at 31-03-2020 No. of Shares	As at 31-03-2021 Amount	As at 31-03.2020 Amount
I Investment in Equity Instruments					
1) Quoted					
The Ramco Cements Limited	1	33,13,175	36,24,000	14,447.32	14,819.76
Ramco Industries Limited	1	1,35,880	1,35,880	204.78	185.72
Rajapalayam Mills Limited	10	1,35,200	1,35,200	1,204.60	1,251.56
Ramco Systems Limited	10	12,739	12,739	88.37	86.01
Total Quoted Investments (A)			_	15,945.07	16,343.05
2) Unquoted					
Sri Vishnu Shankar Mill Limited	10	11,200	11,200	63.78	48.60
Sri Harini Textiles Limited	10	14,90,000	14,90,000	_	_
Sri Harini Media limited	1	60,00,500	60,00,500	-	_
Total Unquoted Investments (B)			_	63.78	48.60
II Investment in Preference Shares,	Non-Trade	- Unquoted			
Shri Harini Media Limited -					
9% Redeemable Preference Share (	C) 1	8,40,00,000	8,40,00,000	840.00	840.00
Aggregate Value of					
Total Investment (A + B + C)			-	16,848.85	17,231.65
Aggregate Value of:			_	•	•
Quoted Investments - Carrying V	alue			15,945.07	16,343.05
- Market Val	ue			34,597.89	19,479.33
Unquoted Investments - Carrying V	alue			903.78	888.60

- Notes: 1) Refer Note 47 (b) for information on principal place of business / country of incorporation and the Company's ownership interest / percentage of shareholding in the above associates.
  - 2) The carrying amount of Investment in Associates is tested for impairment in accordance with Ind AS 36. These investments are strategic and long term in nature. Hence considering the long term prospects, no impairment is considered necessary as at the reporting date.
  - 3) During the year, the Company has sold 3,10,825 shares of the Ramco Cements Limited for ₹ 2,959.70 Lakhs, Refer Note No. 34 for the profit on sale of investments.

26.250

COF

### (B) Other Investment (Designated at FVTOCI)

Unquoted

# Damas Industrial and Tashnalagu 26.250

Ramco industrial and Technology	10	20,330	26,350	7.04	0.83
Services Limited					
Ramco Windfarms Limited	1	6,16,000	6,16,000	6.16	6.16
ARS Energy Private Limited	275	_	640	_	1.76
Total Other Investments				13.80	14.77

Note: Refer to Note No. 52 for information about fair value hierchy under Disclosure of Fair Value Measurement.



		(₹ in Lakhs)
	As at	As at
	31-03-2021	31-03-2020
Note No. 11		
Financial Assets - (Non Current) Loans and Advances Unsecured, considered good		
Loans and advances to related parties		10.00
Note No. 12		
Other Financial Assets - (Non Current)		
Unsecured, considered good		
Security Deposits with Electricity Board / Others	406.59	537.47
Note No. 13		
Other Non Current - Assets		
Unsecured, considered good		
Capital Advances	552.64	_
Advance to Others		90.31
	<u>552.64</u>	90.31
Note No. 14		
Inventories		
(Valued at lower of cost or Net Realisable value)		
Finished goods	2,101.19	4,954.18
Raw Materials	2,234.33	2,039.69
Stores and Spares	233.58	190.95
Work in Progress	941.96	1,130.72
	5,511.06	8,315.54

Note: (i) The total carrying amount of inventories as at reporting date has been pledged as security for Borrowings.

(ii) Provision for Mark to Market Losses has been made in the value of investments of raw materails is "NIL" (PY ₹ 149.83 Lakhs).

### Note No. 15

Trade Receivables

### Unsecured and considered good

Trade Receivables unsecured and considered good

7,604.88

5,577.25

- a) Trade receivables are non-interest bearing .
- b) No trade receivable are due from directors or other officers of the company either severally or jointly with any other person. Nor any trade or other receivable are due from firms of private companies respectively in which any director is a partner, a director or a member.
- c) The total carrying amount of trade receivables has been pledged as security for Borowings.



	As at 31-03-2021	( <b>₹ in Lakhs)</b> As at 31-03-2020
Note No. 16		
Cash and Cash Equivalents		
Cash on Hand	1.20	2.08
Balance with Banks		
In Current Account	378.90	146.07
In Deposit Account for Margin Money	0.50	19.35
	380.60	167.50
Note No. 17		
Bank Balances other than Cash and Cash Equivalents		
Earmarked balances with Banks for Unclaimed Dividend	10.77	7.70
Nata Na. 40		
Note No. 18 Other Financial Accets (Current)		
Other Financial Assets (Current) Government Grants Receivable	32.65	105.50
		105.50
Export Incentives Receivable	46.80 14.49	11.50
Security Deposit Investments Sale Proceeds Receivable		11.50
investments Sale Proceeds Receivable	1,325.69	
Note No. 19	1,419.63	117.00
Other Current Assets		
Unsecured, considered good		
Advance to Suppliers / Others	548.62	611.86
Tax Credit and Refund due	121.61	181.09
Accrued Income	209.65	210.05
Prepaid Expenses	166.07	95.94
Other Current Assets	8.13	1.66
	1,054.08	1,100.60
Note No. 20 Equity Share Capital Authorised		
50,00,000 Equity Shares of ₹ 10/- each (PY: 50,00,000 Equity Shares of ₹ 10/- each	500.00	500.00
Issued, Subscribed and Fully Paid-up 39,46,560 Equity Shares of ₹ 10/- each (PY: 39,46,560 Equity Shares of ₹ 10/- each)	394.65	394.65

**a.** Issued, Subscribed and fully paid-up Shares includes 37,81,560 Shares of ₹ 10/- each were allotted as fully paid Bonus Shares by Capitalisation of Reserves.



(₹ in Lakhs)

### b. Reconciliation of the number of shares outstanding

Particulars	As at 31-03	-2021	As at 31-03-2020			
	No. of Shares				No. of Shares	Amount
Number of Shares at the beginning	39,46,560	394.66	39,46,560	394.66		
Issued during the Year	_	_	_	_		
Number of Shares at the end	39,46,560	394.66	39,46,560	394.66		

### c. Rights / Restrictions attached to Equity Shares

The Company has one class of equity shares having a face value of ₹ 10/- each. Each Shareholder is eligible for one vote per share held.

The Company declares and pays dividend in Indian Rupees. In the event of liquidation of the Company, the equity shareholders will be entitled to receive remaining assets of the Company, after distribution of all preferential amounts. The distribution will be in proportion to the number of equity shares held by the shareholders.

### d. Details of Shareholders holding more than 5 percent in the Company

Particulars	As at 31-03-2021		As at 31	-03-2020
ratticulais	No. of Shares % of Holding		No. of Shares	% of Holding
Smt. Nalina Ramalakshmi	14,91,860	37.80	14,91,860	37.80

	As at	<b>(₹ in Lakhs)</b> As at
	31-03-2021	31-03-2020
Note No. 21		
Other Equity		
Capital Reserve	17.63	17.63
Capital Reserve on Consolidation	10,337.79	11,327.78
General Reserve	15,175.71	6,516.30
FVOTCI Reserve	5.01	4.22
Retained Earnings	557.54	5,391.55
	26,093.68	23,257.48

### Capital Reserve

Represents the difference between the shares alloted to the Share Holders of Transferor Company and Net Worth acquired from Transferor Company as per scheme of Amalgamation.

### Capital Reserve on Consolidation

Capital Reserve on Consolidation represents the excess of the Parent's share of the net fair value of the investments in Associates over the cost of the investments which is recognised directly in Equity as Capital Reserve upon Transition.

### **FVTOCI** Reserve

Fair Value through Other Comprehensive Income Reserve represents the balance in equity for items to be accounted in Other Comprehensive Income (OCI). The Company has opted to recognise the changes in the fair value of certain investments in equity instruments and remeasurement of defined benefit obligations in OCI. The Company transfers amounts from this reserve to Retained Earnings in case of actuarial loss / gain and in case of fair value recognition of equity instrument, the same will be transferred when the respective equity instruments are derecognised.



	(₹ in Lakhs)
As at	As at
31-03-2021	31-03-2020

### General Reserve

The general reserve is used from time to time to transfer profits from retained profits. There is no policy of regular transfer.

### **Retained Earnings**

Represents that portion of the net income of the Company that has been retained by the Company.

The Board of Directors have recommended the payment of Final Dividend ₹ 0.50/- per share for the year 2020-21 (PY: ₹ 0.50 per share).

### Note No. 22

Non Controlling Interest		
Share of Capital in Subsidiary	780.29	_
Share of Profit in Subsidiary	(2.67)	_
Non Controlling Interest	777.62	
Note No. 23		
Non Current Borrowings		
Secured		
Term Loan from Banks	4,762.76	6,155.48
Working Capital Term Loan from Bank	2,661.15	4,742.00
Unsecured		
Working Capital Term Loan from Bank	5,028.00	_
	12 451 91	10 897 48

- a) Term Loan from Karur Vysya Bank and Indian Bank are secured by *pari-passu* 1<sup>st</sup> charge on the fixed assets of the Company and *pari-passu* second charge on current assets of the Company carry interest rate linked to MCLR which stood at 9.45% p.a and 7.80% p.a respectively as at the reporting date.
- b) Working Capital Term Loan from ICICI Bank secured by 1<sup>st</sup> Charge on Moveable Fixed Assets of the Company and Working Capital Term Loan from Canara Bank Secured by 1<sup>st</sup> Charge on Current Assets of the Company carry interest rate linked to MCLR which stood at 8.05% p.a and 8.20% p.a respectively as at the reporting date.
- c) Working Capital Term Loan under Emergency Credit Line Guarantee (ECLGS) from Federal Bank is availed as unsecured and covered under 100% Government Guarantee carry interest rate linked to Repo Rate which stood at 7.55% p.a as at the reporting date.



	As at 31-03-2021	(₹ in Lakhs) As at 31-03-2020
d) The interest rates are reset on monthly / yearly basis. The term loans a half yearly instalments at various dates and the year wise repayment is		onthly / quarterly /
Year	Amount	Amount
2021-22	_	4,206.95
2022-23	4,388.79	3,096.10
2023-24	3,941.71	2,398.90
2024-25	3,064.68	1,195.53
2025-26	1,056.73	
	12,451.91	10,897.48
Note No. 24		
Provision (Non Current)		
Provision for Employee Benefits [Refer to Note No. 43]	62.91	137.69
Note No. 25		
Deferred Tax Liability (Net)		
Deferred Tax Liability  Tax effect on difference between book depreciation and		
depreciation under the Income Tax Act, 1961	3,719.99	3,767.66
Deferred Tax Asset		
Tax effect on unabsorbed depreciation under Income Tax Act, 1961	(644.10)	(953.60)
Tax effect on Provision for Bonus and Leave Encashment	(71.83)	(96.44)
Unused Tax Credits (MAT Credit Entitlement)	(2,653.66)	(2,046.64)
Net Deferred Tax Liability	350.40	670.98
Deferred Tax Asset /Liability calculated on the unabsorbed depreciation is be estimated depreciation Loss calculated as per the provision of the Income		essement orders &
Reconciliation of Deferred Tax Liabilities (net)		
Opening Balance as on 1 <sup>st</sup> April	670.98	1,039.66
Tax Income / (Expenses) during the period recognised in acquisition	80.63	_
Tax Income / (Expenses) during the period recognised in Profit & Loss	205.81	(248.34)
MAT Credit Entitlement recognised in Proift and Loss /		( ,
adjusted against Current Tax	(607.02)	(120.34)
Closing Balance as on 31st March	350.40	670.98
Note No. 26		
Deferred Government Grants		
Government Grants	40.05	43.39



schedule

	As at 31-03-2021	( <b>₹ in Lakhs)</b> As at 31-03-2020
Note No. 27		
Current Borrowings		
Secured		
Loan from Banks	9,178.57	12,058.20
Unsecured considered good		
Loan Repayable on Demand from Banks	1,000.00	2,500.00
Loan from Other Parties	0.33	0.30
Loans and Advances from Related Parties [Refer to Note No. 49 b (ii)]	821.36	1,356.36
	11,000.26	15,914.86
<ul> <li>Loan from Banks are secured by pari-passu first charge on the current assets charge on the fixed assets of the Company.</li> </ul>	of the Company and	paripassu second
b) Loan from Banks and Loan repayable on demand carry interest rate from	6.90% to 9.80%.	
Note No. 28  Trade Payables  (i) Total Outstanding dues of micro enterprises and small enterpreises	58.90	_
(ii) Total Outstanding dues of creditors other than micro	30.30	
enterprises and small enterprises	1,378.72	1,423.74
	1,437.62	1,423.74
Terms and conditions:		
The categorization of supplier as MSME registered under The Micro, Small and 2006, has been determined based on the information available with the Company as per the requirement of the Act are furnished as below:	•	
a. (i) The principal amount remaining unpaid to any supplier at the end of the financial year included in Trade payables	58.90	_
(ii) The interest due on the above	-	_
b. The amount of interest paid by the buyer in terms of Section 16 of the Ac	t –	_
c. The amount of the payment made to the supplier beyond the appointed da during the financial year	ay _	-
d. The amount of interest accrued and remaining unpaid at the end of financ	ial year –	_
e. The amount of interest due and payable for the period of delay in		
making payment but without adding the interest specified under this Act	_	_



	:	As at 31-03-2021	•	in Lakhs) As at 31-03-2020
Note No. 29				
Other Current Financial Liabilities				
Current Maturities of Long Term Loans		3,891.23		3,032.96
Unpaid Dividends		10.77		7.70
Ramaraju Memorial Fund		447.47		378.47
Liabilites for Other Finance		489.34		430.17
Derivatives Designated as Hedges - Foreign Exchange Forward Contra	ct	160.81		_
		4,999.62		3,849.30
Note No. 30				
Provisions, Current				
Provision for Employee Benefits		269.68		187.20
Provision for Taxation for Earlier years Assessment		89.50		89.50
,		359.18		276.70
Note No. 31				
Other Current Liabilities				
Statutory Liabilities Payable		114.37		29.19
Other Current Payables		354.37		190.96
•		468.74		220.15
Note No. 32				
Revenue from Operation				
Sale of Products				
Yarn	8,829.98		10,593.36	
Fabrics	15,625.88		14,458.26	
Surgical Dressings	3,481.77		3,674.37	
Waste Cotton	353.89		582.25	
		28,291.52		29,308.24
Other operating Revenues		404.04		450.40
Export Incentive		101.04 31.44		152.16 129.05
Job Work Charges Received		$\overline{}$		
New Me 00		28,424.00		29,589.45
Note No. 33				
Finance Income		04.00		400.04
Interest Receipts		91.23		168.84
Note No. 34				
Other Income				
Rent Receipts		55.88		55.91
Government Grants		3.34		3.34
		2,958.80		- 0.04
		_,,		
Profit on sale of Investments				1.769 99
Profit on sale of Investments Profit on sale of Property, Plant and Equipment		6.03		1,769.99 2.58
Profit on sale of Investments				1,769.99 2.58 1,831.82



		(₹	in Lakhs)
	2020-21		2019-20
Note No. 35			
Cost of Materials Consumed			
Rawmaterials Consumed			
Cotton, Cotton Waste, Yarn, Grey Fabrics & etc	12,974.01	=	16,852.78
Note No. 36			
Changes in Inventories of Finished Goods and Work-in-Progress			
Opening Stock			
Finished Goods	4,954.18	4,376.66	
Work-in-Progress	1,130.72 6,084.90	1,185.72	5,562.38
Closing Stock			
Finished Goods	2,101.19	4,954.18	
Work-in-Progress	<u>941.96</u> 3,043.15	1,130.72	6,084.90
Net (Increase) / Decrease in Stock	3,041.75	-	(522.52)
Note No. 37			
Employee Benefits			
Salaries and Wages and Bonus	2,493.64		2,818.76
Contribution to Provident and Other Funds	234.77		220.10
Staff and Labour Welfare & Training Expenses	121.70	_	176.72
	<u>2,850.11</u>	=	3,215.58
Note No. 38			
Finance Cost			
Interest on Debts and Borrowings	2,165.69		2,633.70
Exchange differences on Foreign Currency Borrowings regarded	40.00		140.70
as on adjustment to Borrowing Cost Interest on shortfall in payment of Advance Income Tax	10.60 23.57		140.72
interest on shortial in payment of Advance meetic rax	2,199.86	-	2,774.42
Note No. 39	<u> </u>	=	2,117.72
Depreciation and Amortization Expenses			
Depreciation of Plant, Property and Equipment (Refer Note No.7)	1,752.49		1,656.42
Amortization of Intangible assets (Refer Note No.7)	0.70		0.70
Depreciation on Investment Properties (Refer Note No.9)	0.18		0.19
	1,753.37	-	1,657.31



			(₹	in Lakhs)
		2020-21		2019-20
Note No. 40				
Other Expenses				
Manufacturing Expenses				
Power and Fuel	2,028.38		2,708.04	
Stores Consumption	293.18		355.20	
Packing Materials Consumption	373.41		473.80	
Job work Charges Paid	26.41		86.79	
Repairs to Buildings	108.58		70.91	
Repairs to Plant and Machinery	636.77		564.74	
Repairs - General	504.50	2.074.02	580.70	4.040.40
Establishment Expenses		3,971.23		4,840.18
Managing Director's Remuneration	252.82		205.72	
Rates and Taxes	62.28		107.69	
Postage and Telephone	9.58		12.52	
Printing and stationery	8.76		13.52	
Travelling expenses	7.58		39.08	
Vehicle maintenance	70.81		74.94	
Insurance	167.84		118.72	
Directors Sitting Fees	9.45		7.40	
Rent	18.14		23.90	
Audit and Legal Expenses	28.12		29.66	
Bad Debts	5.92		_	
Impairment Loss of Assets	18.27		_	
Corporate Social responsibility Expenses	70.74		33.89	
Advertisement	8.29		9.38	
Bank Charges	32.31		45.59	
Covid-19 Welfare Expenses	8.34		_	
Miscellaneous Expenses	19.54	798.79	33.46	755.47
Calling Formance				
Selling Expenses	405.44		004.00	
Sales commission	185.14		221.39	
Export Expenses	103.24		113.58	
Other Selling Expenses	125.23	-	165.45	_
		413.61		500.42
		5,183.63		6,096.07

The details of CSR Expenditure are furnished in Annexure - II to the Directors' Report.



		(₹ in Lakhs)
	2020-21	2019-20
Note No. 41		
Audit Fees and Expenses		
As Auditor		
Audit fee	1.60	1.60
Tax audit fee	0.50	0.50
Scrutiniser Fee	-	0.25
In other capacity:	0.75	
Income Tax Assessment Matters GST Annual Audit (2017-18,2018-19 & 2019-20)	0.75 2.10	_
Other services ( Certification fees)	0.40	0.45
,	5.35	2.80
Note No. 42		
Income Tax		
Components of Tax Expenses		
(i) Current Tax		
Charges in Profit or Loss	611.65	130.96
Charged in Other Comprehensive Income	(4.63)	(10.62)
	607.02	120.34
(ii) Deferred Tax		
Charges in Profit or Loss	(405.84)	(379.30)
Charged in Other Comprehensive Income	4.63	10.62
Decemblishing Tay Evanges and Associating Drafit	<u>(401.21)</u>	(368.68)
Reconciliation Tax Expenses and Accounting Profit	0.054.04	4 400 00
Accounting Profit before Tax including OCI	3,254.81	1,188.38
Corporate Tax Rate	29.12%	29.12%
Computed Tax Expenses at India's statutory Income Tax Rate	947.80	346.06
Increase / (Reduction) in taxes on account of :		
Income exempt / eligible for deduction Under Chapter VI-A	(20.60)	-
Non-deductible expenses	-	-
Additional allowances / deductions for tax purposes	(923.86)	(342.72)
Other exempted Items	(3.34)	(3.34)
Net effective income tax under Regular method (A)		



# DISCLOSURE FORMING PART OF CONSOLIDATED FINANCIAL STATEMENTS

		(₹ in Lakhs)
	2020-21	2019-20
Income Tax Under MAT		
Accounting Profit before Income Tax	3,488.59	1,002.09
Tax rate under MAT	17.47%	16.69%
Computed Tax Expenses at India's statutory Income Tax Rate	609.53	167.27
Adjustments for Income exempt / items eligible for deduction under MAT provision	(2.51)	(46.93)
Net effective Income Tax under MAT (B)	607.02	120.34
Tax Applicable higher of (A) or (B)	607.02	120.34
DEFERRED TAX RECOGNISED IN THE STATEMENT OF PROFIT AND LOSS		
Tax effect on difference between book depreciation and		
depreciation under the Income Tax Act, 1961	(128.30)	745.54
Tax effect on unabsorbed depreciation under Income Tax Act, 1961	309.50	(380.27)
Tax effect on Provision for Bonus and Leave Encashment	24.61	(70.09)
Tax effect due to change of Tax Rate	-	(543.52)
MAT Credit Entitlement	(607.02)	(120.34)
	(401.21)	(368.68)



# SURGICAL COTTON MILLS LIMITED DISCLOSURE FORMING PART OF CONSOLIDATED FINANCIAL STATEMENTS

		(₹ in Lakhs)
	As at	As at
	31-03-2021	31-03-2020
Note No. 43		
Commitments		
Estimated amount of contracts remaining to be executed on capital account		
and not provided for (net of capital advances)	NIL	NIL
Note No. 44		
Contingent Liabilities		
Guarantees given by the bankers on behalf of company	100.14	128.77
Demands / Claims not acknowledged as Debts in respect of matters		
in appeals relating to - TNVAT	8.45	8.45
Note No. 45		
As per Ind AS 19, the disclosures pertaining to "Employee Benefits" are given	n below:	
Defined Contribution Plan:		
Employer's Contribution to Provident Fund	171.63	182.69
Employer's Contribution to Superannuation Trust Fund	20.34	22.13

### **Defined Benefit Plan - Gratuity**

The Gratuity payable to employees is based on the employee's service and last drawn salary at the time of leaving the services of the Company and is in accordance with the rules of the Company read with Payment of Gratuity Act, 1972. This is a defined benefit plan in nature. The Company makes annual contributions to "The Ramaraju Surgical Cotton Mills Limited Employees Gratuity Fund" administered by the Trustees and managed by LIC of India, based on the Actuarial Valuation by an Independent external actuary as at the Balance Sheet date using Projected Unit Credit method. The Company has the exposure of actuarial risk such as adverse salary growth, change in demography experience, inadequate return on underlying plan assets. This may result in an increase in cost of providing these benefits to employees in future. Since the benefits are lump sum in nature, the plan is not subject to any longevity risks.

### Details of the post retirement gratuity plan (Funded) are as follows:

### Movements in the present value of define benefit obligation:

Opening defined Benefit Obligation	528.63	451.78
Current Service Cost	43.57	34.13
Past Service Cost	NIL	NIL
Interest Cost	32.50	32.64
Actuarial (Gain) / loss	3.75	61.47
Benefits paid	(-) 79.94	(-) 51.39
Closing Defined Benefit obligation	528.51	528.63



# DISCLOSURE FORMING PART OF CONSOLIDATED FINANCIAL STATEMENTS

		(₹ in Lakhs)
	2020-21	2019-20
Movement in the Present Value of Plan Assets:		
Opening fair value of plan assets	515.02	526.59
Expected return on plan assets	36.29	38.50
Actuarial Gain / (loss)	(-) 22.73	(-) 2.15
Employer Contribution	141.40	3.47
Benefits paid	(-) 79.94	(-) 51.39
Closing fair value of plan assets	590.04	515.02
The amount included in the Statement of Financial position arising from the entity's obligation in respect of its define benefit plans:		
Fair value of plan assets	590.04	515.02
Present value of obligation	528.51	528.63
Present value of Funded defined obligation	(-) 61.53	13.61
Cost of Defined Benefit Plan:		
Current Service Cost	43.57	34.12
Interest Cost	(-) 3.79	(-) 5.86
Past Service Cost	NIL	NIL
Net Cost Recognized statement in the Income Statement Expected return on plan assets	39.78	28.26
(To the extent it does not represent an adjustment to Interest Cost)	22.73	2.15
Actuarial (gain) / loss	3.75	61.48
Net Cost recognized in the Other Comprehensive Income	26.48	63.63
Major Categories of Plan Assets:		
GOI Securities	NIL	NIL
Funds with LIC	542.51	512.48
Others	47.53	2.54
Total	<u>590.04</u>	515.02
Actuarial Assumptions:		
Discount rate P.A.	6.97%	6.65%
Rate of escalation in salary P.A.	4.00%	4.00%
Estimate of Expected Benefit payments		
Particulars	31-03-2021	31-03-2020
Year 1	20.96	14.42
Year 2	35.36	37.63
Year 3	36.20	25.44
Year 4	48.27	38.12
Year 5	44.69	63.95
Next 5 Years	285.89	268.13



		(₹ in Lakhs)
	31-03-2021	31-03-2020
Quantitative Sensitivity Analysis for Significant Assumptions		
0.50% Increase in Discount Rate	40.46	40.83
0.50% Decrease in Discount Rate	45.74	46.59
0.50% Increase in Salary Growth Rate	45.83	46.67
0.50% Decrease in Salary Growth Rate	40.36	40.74
The above sensitivity analysis is based on a change in an assumption When calculating the sensitivity of the defined benefit obligation as si (Projected unit credit method) has been applied as when calculating the Balance Sheet.	gnificant actuarial assumptior	ns source material
Details of Leave Encashment Plan (Unfunded) are as follows:		
Reconciliation of Opening and Closing Balances of Present Value	of Obligations:	
As at Beginning of the year	134.86	115.80
Current Service Cost	18.20	14.39
Interest Cost	7.80	7.81
Actuarial (gain) / loss	(-) 54.89	24.46
Benefits paid	(-) 35.06	(-) 27.60
As at End of the year	<u>70.91</u>	<u>134.86</u>
Movement in the Present Value of Plan Assets:		
Opening fair value of plan assets	NIL	NIL
Expected return on plan assets	NIL	NIL
Actuarial gain / (loss)	NIL	NIL
Employer Contribution	35.06	27.60
Benefits paid	(-) 35.06	(-) 27.60
Closing fair value of plan assets	NIL	NIL
Actual Return of Plan Assets:		
Expected Return of Plan Assets	NIL	NIL
Actuarial Gain / (Loss) on Plan Assets	NIL	NIL
Actual Return on Plan Assets	NIL	NIL
Reconciliation of Fair Value of Assets and Obligations:		
Fair value of plan assets	NIL	NIL
Present value of obligation	70.91	134.86
Difference amount recognized in Balance Sheet	70.91	134.86
Cost of Defined Benefit Plan:		
Current Service Cost	18.20	14.39
Interest Cost	7.80	7.81
Actuarial (Gain) / loss	(-) 54.89	24.46
Net Cost recognized in the Income Statement	(-) 28.89	46.66

### DISCLOSURE FORMING PART OF CONSOLIDATED FINANCIAL STATEMENTS

		(₹ in Lakhs)
	31-03-2021	31-03-2020
Major Categories of Plan Assets:		
GOI Securities	NIL	NIL
Funds with LIC	NIL	NIL
Bank Balance	NIL	NIL
Total	NIL	NIL
Actuarial Assumptions:		
Discount rate p.a	6.65%	6.65%
Rate of escalation in salary p.a.	4.00%	4.00%
Estimate of Expected Benefit Payments		
Year 1	2.59	4.98
Year 2	7.79	5.79
Year 3	3.43	10.01
Year 4	6.08	5.44
Year 5	2.73	8.69
Next 5 Years	34.21	55.76
Quantitative Sensitivity Analysis for Significant Assumptions		
0.50% Increase in Discount Rate	13.82	17.19
0.50% Decrease in Discount Rate	15.40	19.31
0.50% Increase in Salary Growth Rate	15.42	19.34
0.50% Decrease in Salary Growth Rate	13.79	17.16

The above sensitivity analysis is based on a change in an assumption while holding all other assumptions constant. When calculating the sensitivity of the defined benefit obligation as significant actuarial assumptions the same method (Projected unit credit method) has been applied as when calculating the defined benefit obligation recognised with in the Balance Sheet.

### Note No. 46

### Business Combination

On 3<sup>rd</sup> March, 2021, The Company acquired 54.51% of the voting shares of Madras Chipboard Limited for a cash consideration of ₹ 12.73 Crores, a non-listed company based in India and specialising in the manufacture of Flush Doors and Wooden Fibre Panel Doors.

As per Ind AS 103 on Business Combination, purchase consideration has been allocated basis the fair value of the acquired assets and liabilities and the resulting differential has been accounted as goodwill. The financial statements include the results of Madras Chipboard Limited for the period from 03<sup>rd</sup> March, 2021 to 31<sup>st</sup> March, 2021.

### Description

2 000	
Fixed Assets	12.38
Current Assets	202.20
Land & Building	2,083.54
Current Liabilities	(8.66)
Deferred Tax Liabilities	(80.14)
Business Fair Valuation	2,209.32
Less: Non-Controlling Interest	1,005.00
Total Purchase Consideration	1,204.32
Actual Consideration Paid	1,273.44
Goodwill	69.12



### MILLS LIMITED DISCLOSURE FORMING PART OF CONSOLIDATED FINANCIAL STATEMENTS

(₹ in Lakhs) 31-03-2021

As on the date of acquisition, gross contractual amount of the acquired Trade Receivables and Other Financial Assets was ₹ 19.45 Lakhs against which no provision had been considered since fair value of the acquired Receivables were equal to carrying value as on the date of acquisition.

From the date of acquisition, Madras Chipboard Limited has not contributed any revenue and net loss after tax of ₹ 7.04 Lakhs which has been included in the consolidated financial statements of the Company.

### Acquisition of Subsidiary Net of Cash acquired

Description

Total Purchase Consideration	1,204.32
Add: Good Will	69.12
Less: Cash and Cash Equivalents	(149.64)
Acquisition of Subsidiary Net of Cash acquired	1.123.80

### Note No. 47

### a. Disclosure of Interests in Subsidiary

Name of the Company	Location	Principal activities of Business
M/s. Madras Chipboard Limited	India	Manufacture of Flush Doors and Wooden Fibre Panel Doors
Ownership interest held by the Group		64 68%

Ownership interest held by the Group	64.68%
Non-Controlling Interest (NCI)	35.32%
Non-Controlling Interest (NCI)	
Accumulated balances of NCI	780.29
Profit / Loss & OCI allocated to NCI	(2.67)
Dividend paid to NCI	777.62
The summarised separate financial information of subsidiary is given below:	

### **Balance Sheet**

Non-Current Assets	29.43
Current Assets	209.52
Total assets	238.95
Non-Current Liabilities	_
Current Liabilities	19.62
Total Liabilities	19.62
Total Equity	219.32

### **Profit and Loss**

Revenue	_
Profit / (Loss) for the year	7.04
Other Comprehensive Income	_
Total Comprehensive Income	7 04

### DISCLOSURE FORMING PART OF CONSOLIDATED FINANCIAL STATEMENTS



(₹ in Lakhs) 31-03-2021

**Net Cash Inflows** 

Cash Flow used in Operating Activities 3.45
Cash Flow from Investing Activities (1.39)
Cash Flow from Financing Activities Net increase / (decrease) in cash and cash equivalents 2.04

### b. Disclosure of Interests in Associates under Equity Method

Name of the Company	Location	Principal activities of Business
Material Associates		
M/s. The Ramco Cements Limited	India	Manufacturer of Building materials
M/s. Rajapalayam Mills Limited	India	Manufacturer of Cotton yarn
Immaterial Associates		
M/s. Ramco Industries Limited	India	Manufacturer of Building materials
M/s. Ramco Systems Limited	India	Software development
M/s. Sri Vishnu Shankar Mill Limited	India	Manufacturer of Cotton yarn
M/s. Sri Harini Textiles Limited	India	Manufacturer of Cotton yarn
M/s. Shri Harini Media Limited	India	Publications

Name of the Company	% of Shareh	olding as at
Tame or the company	31-03-2021	31-03-2020
M/s. The Ramco Cements Limited	1.40	1.54
M/s. Ramco Industries Limited	0.16	0.16
M/s. Ramco Systems Limited	0.04	0.04
M/s. Rajapalayam Mills Limited	1.83	1.83
M/s. Sri Vishnu Shankar Mill Limited	0.75	0.75
M/s. Sri Harini Textiles Limited	49.67	49.67
M/s. Shri Harini Media Limited	2.65	2.65

### Summarised financial information for Associates:

The summarized consolidated financial statements of the material associates are as below:

### (₹ in Lakhs)

Balance Sheet	Non-current Assets	Investment in Associates	Current Assets	Non-current Liabilities	Current Liabilities	Total Equity
As at 31-03-2021						
The Ramco Cements Limited	9,71,692.00	27,909.00	1,45,891.00	3,29,754.00	2,41,937.00	5,73,801.00
Rajapalayam Mills Limited	62,918.00	1,55,213.00	25,182.00	31,060.00	37,007.00	1,75,246.00

# SURGICAL COTTON MILLS LIMITED DISCLOSURE FORMING PART OF CONSOLIDATED FINANCIAL STATEMENTS

(₹ in Lakhs)

Balance Sheet	Non-current Assets	Investment in Associates	Current Assets	Non-current Liabilities	Current Liabilities	Total Equity
As at 31-03-2020						
The Ramco Cements Limited	8,30,716.00	24,989.00	1,57,571.00	2,78,945.00	2,33,632.00	5,00,699.00
Rajapalayam Mills Limited	63,818.41	1,56,181.58	23,209.28	33,145.38	31,319.74	1,78,744.15

Profit and Loss The Ramco Cemen		ements Limited	Rajapalayam	Mills Limited
Tront and Loss	31-03-2021	31-03-2020	31-03-2021	31-03-2020
Total Revenue	5,32,137.00	5,42,280.00	41,836.22	36,507.03
Profit before tax	1,14,350.00	79,224.00	(4,907.78)	(1,771.93)
Tax expenses	37,992.00	18,785.00	(1,171.06)	(509.63)
Profit after Tax	76,358.00	60,439.00	(3,736.72)	(1,262.30)
Share of profit in Associates	2,006.00	(25.00)	133.41	10,336.63
Other Comprehensive Income	(358.00)	(496.00)	69.69	(34.44)
Share of OCI of Associate	_	_	(26.63)	(62.68)
Total Comprehensive Income	78,006.00	59,918.00	(3,560.25)	8,977.21

### Fair Value of Investments

Name of the material Associates	31-03-2021	31-03-2020
The Ramco Cements Limited	14,447.32	14,819.76
Rajapalayam Mills Limited	1,204.60	1,251.57

### Share of Contingent Liabilities in respect of associates

Name of the material Associates	31-03-2021	31-03-2020
The Ramco Cements Limited	76,461.00	1,398.38
Rajapalayam Mills Limited	750.64	21.64

Reconciliation to the carrying amount of investment in associates as on 31-03-2021 and 31-03-2020:

Profit and Loss	The Ramco Cer	Ramco Cements Limited		Rajapalayam Mills Limited	
FIGHT and Loss	31-03-2021	31-03-2020	31-03-2021	31-03-2020	
Entity's TCI	78,006.00	59,918.00	10,217.00	8,977.21	
Entity's Adjusted TCI	78,006.00	59,918.00	10,217.00	8,977.21	
Effective shareholding %	1.40	1.54	1.83	1.83	
Associates share of profit / OCI	1,063.29	906.89	(45.62)	11.85	
Amount recognized in P & L	1,063.29	906.89	(45.62)	11.85	
Reconciliation					
Opening Carrying amount	14,819.76	14,112.19	1,251.57	1,245.12	
Add: Associate's share of Profit / OCI	1,063.29	906.89	(45.62)	11.85	
Less: Dividend received	103.44	199.32	1.35	5.40	
De-recognition of Associates	1,332.29		-		
Net Carrying amount	14,447.32	14,819.76	1,204.60	1,251.57	

Notes: 1) Adjusted TCI represents total comprehensive income of the entity after eliminating effects of reciprocal interests and unrealized profits.

2.) Effective shareholdings represent the aggregate of direct holding and indirect holding through fellow associates.



(₹ in Lakhs)

The Group's aggregate share of profit and other comprehensive income in its individually immaterial associates are furnished below:

Aggregate amounts of Group's share of:	31-03-2021	31-03-2020
Profit after Tax	35.83	17.98
Other Comprehensive Income	2.13	(0.52)
Total Comprehensive Income	37.96	17.46

### Note No. 48

Earnings per Share (₹ in Lakhs)

Particulars	31-03-2021	31-03-2020
Net profit after tax (₹s in Lakhs) (A)	4,229.78	1,918.48
Weighted average number of Equity shares [₹ In Lakhs] (B)	39.47	39.47
Nominal value per equity share (in ₹)	10.00	10.00
Basic & Diluted Earnings per share (A)/(B) in ₹	107.20	50.39

### Note No. 49

Related Party Transactions

Information on names of Related parties and nature of Relationship as required by Ind AS 24 on Related party disclosures for the year ended 31st March, 2021:

### i. Associate Companies

Name of the Company	Country of	% of Shareh	olding as at
Name of the Company	Incorporation	31-03-2021	31-03-2020
M/s. The Ramco Cements Limited	India	1.40	1.54
M/s. Ramco Industries Limited	India	0.16	0.16
M/s. Ramco Systems Limited	India	0.04	0.04
M/s. Rajapalayam Mills Limited	India	1.83	1.83
M/s. Sri Vishnu Shankar Mill Limited	India	0.75	0.75
M/s. Sri Harini Textiles Limited	India	49.67	49.67
M/s. Shri Harini Media Limited	India	2.65	2.65

### ii. Key Managerial Personnel (including KMP under Companies Act, 2013)

Name of the Key Management Personnel	Designation
Shri P.R. Venketrama Raja	Chairman
Smt. Nalina Ramalakshmi	Managing Director
Shri N.R.K. Ramkumar Raja	Managing Director
Dr. M. Karunakaran	Nominee Director
Shri N.K. Shrikantan Raja	Non-Executive Director
Shri P.J. Alaga Raja	Independent Director
Justice Shri P.P.S. Janarthana Raja	Independent Director
Shri V. Santhanaraman	Independent Director
Shri P.J. Ramkumar Rajha	Independent Director
Shri P.A.B. Raju	Independent Director
Shri N. Vijay Gopal	Chief Financial Officer
Shri A. Emarajan *	Ex. Company Secretary
Shri Walter Vasanth P J**	Company Secretary

<sup>\*</sup>Resigned w.e.f. 12-01-2021

<sup>\*\*</sup>Appointed w.e.f. 15-01-2021

### MILLS LIMITED DISCLOSURE FORMING PART OF CONSOLIDATED FINANCIAL STATEMENTS

### iii. Relatives of Key Managerial Personnel

Name of the Relative of KMP	Relationship	
Smt. R. Sudarsanam	Mother of Shri P.R.Venketrama Raja	
Smt. Saradha Deepa	Sister of Shri P.R. Venketrama Raja	
Smt. P.V. Nirmala	Spouse of Shri P.R. Venketrama Raja	
Shri P.V. Abhinav Ramasubramaniam Raja	Son of Shri P.R.Venketrama Raja	
Smt. B. Sri Sandhya Raju	Daughter of Shri P.R. Venketrama Raja	
Shri N.K. Ramasuwamy Raja	Brother of Shri N.R.K. Ramkumar Raja	
Shri N.R.K. Venkatesh Raja	Brother of Shri N.R.K. Ramkumar Raja	
Smt. P.S. Ramani Devi	Sister of Shri N.R.K. Ramkumar Raja	

### iv. Companies over which KMP / Relatives of KMP exercise significant influence

M/s. Sandhya Spinning Mill Limited	M/s. Rajapalayam Textile Limited	
M/s. Ramco Windfarms Limited	M/s. N.R.K. Infra System Private Limited	
M/s. Vinvent Chemilab Private Limited	e Limited M/s. Digvijai Polytex Private Limited	

### v. Employee Benefit Funds where control exists

The Ramaraju Surgical Cotton Mills Limited Officers' Superannuation Trust Fund
The Ramaraju Surgical Cotton Mills Limited Employees Gratuity Fund

### vi. Other entities over which there is a significant influence

M/s. P.A.C.R. Sethuramammal Charity Trust	M/s. Gowrilakshmi Screws
M/s. N.R.K. Distribution Services	Smt. Lingammal Ramaraju Shastra Prathishta Trust
M/s. Gowrihouse Metal Works LLP	P.A.C. Ramasamy Raja Education Charity Trust

Disclosure in respect of Related Party Transactions (excluding Reimbursements) during the year and outstanding balances including commitments as at the reporting date:

### a. Transactions during the year at Arm's length basis or its equivalent

(₹ in Lakhs)

	V	Value	
Name of the Related party	2020-21	2019-20	
Good Supplied / Services rendered			
Associates			
M/s. Rajapalayam Mills Limited	564.70	223.12	
M/s. Ramco Industries Limited	522.90	600.07	
M/s. The Ramco Cements Limited	0.10	0.43	
M/s. Sri Vishnu Shankar Mill Limited	353.40	19.23	
M/s. Sri Harini Textiles Limited	1,352.05	2,594.68	
Companies over which KMP / Relative of KMP exercis	se significant Influence		
M/s. Sandhya Spinning Mill Limited	366.34	176.15	
M/s. Rajapalayam Textile Limited	45.01	1.99	
M/s. Digvijai Polytex Private Limited	0.34	0.19	
Other Entities over which there is a significant influen	nce		
M/s. Gowrihouse Metal Works LLP	0.20	0.15	



		₹ in Lakhs)
Name of the Related party		alue
Cala of Fixed Assets	2020-21	2019-20
Sale of Fixed Assets Associates		
M/s. Rajapalayam Mills Limited	NIL	62.60
M/s. Sri Vishnu Shankar Mill Limited	0.15	14.26
Companies / Other entities over KMP / Relative of		
M/s. Rajapalayam Textile Limited	NIL	135.94
Cost of Goods & Services purchased / availed		
Subsidiary		
M/s. Madras Chipboard Limited	0.10	NIL
Associates		
M/s. The Ramco Cements Limited	4.68	5.59
M/s. Ramco Industries Limited	472.29	368.00
M/s. Ramco Systems Limited	21.28	23.74
M/s. Rajapalayam Mills Limited	483.28	1087.88
M/s. Sri Vishnu Shankar Mill Limited	759.92	452.11
M/s. Shri Harini Media Limited	4.04	5.51
M/s. Sri Harini Textiles Limited	17.27	NIL
Companies over which KMP / Relative of KMP exerc	cise significant influence	
M/s. Ramco Windfarms Limited	281.73	310.08
M/s. Sandhya Spinning Mill Limited	928.89	762.00
M/s. Rajapalayam Textile Limited	324.84	559.72
M/s. N.R.K. Infra System Private Limited	5.85	7.08
M/s. Vinvent Chemilab Private Limited	0.40	1.36
Other entities over which there is a significant influence	ence	
M/s. P.A.C.R. Sethuramammal Charity Trust	15.24	13.99
M/s. P.A.C. Ramasamy Raja Centenary Trust	10.26	NIL
M/s. N.R.K. Distribution Services	62.97	64.60
M/s. Gowrihouse Metal Works LLP	0.05	0.03
Purchase of Fixed Assets		
Associates		
M/s. Rajapalayam Mills Limited	NIL	0.15
M/s. Ramco Industries Limited	NIL	18.22
M/s. Sri Vishnu Shankar Mill Limited	NIL	19.48
M/s. Sri Harini Textiles Limited	0.17	NIL
Companies over which KMP / Relative of KMP exerc	cise significant Influence	
M/s. Sandhya Spinning Mill Limited	NIL	6.71



	(₹ in Lakhs)		
Name of the Related party	V 2020-21	<b>Value 2020-21</b> 2019-20	
Leasing Arrangements - Rent Paid / (Rent Received)		20.020	
Key Managerial Personnel			
Smt. Nalina Ramalakshmi	0.72	0.72	
Associates			
M/s. Sri Harini Textiles Limited	(55.76)	(55.76)	
Dividend Paid			
Key Managerial Personnel			
Shri P.R. Venketrama Raja	0.03	NIL	
Smt. Nalina Ramalakshmi	7.46	NIL	
Shri N.R.K. Ramkumar Raja	0.87	NIL	
Associates			
M/s. Rajapalayam Mills Limited	0.02	NIL	
M/s. Sri Vishnu Shankar Mill Limited	0.01	NIL	
Relatives of Key Management Personnel			
Smt. R. Sudarsanam	0.05	NIL	
Smt. Saradha Deepa	0.05	NIL	
Shri N.K. Ramasuwamy Raja	0.06	NIL	
Shri N.K. Shrikantan Raja	0.06	NIL	
Shri N.R.K. Venkatesh Raja	0.10	NIL	
Smt. P.S. Ramani Devi	0.07	NIL	
Dividend Received			
Associates			
M/s. The Ramco Cements Limited	103.44	199.32	
M/s. Ramco Industries Limited	1.36	1.36	
M/s. Rajapalayam Mills Limited	1.35	5.41	
Purchase of Equity Instruments			
Relatives of Key Managerial Personnel			
Shri. N.K. Shrikantan Raja	78.91	NIL	
Shri. P.J. Ramkumar Rajha	4.93	NIL	
Shri. N.K. Ramasuwami Raja	657.78	NIL	
Shri. N.R.K. Venkatesh Raja	141.70	NIL	
Shri. N.R.K. Ramkumar Raja	125.76	NIL	
Smt. P.S. Ramani Devi	59.89	NIL	
Shri. N.S. Krishnama Raja	66.65	NIL	
Smt. B. Annaphurni	38.64	NIL	



			₹ in Lakhs) alue
	Name of the Related party	2020-21	2019-20
	Sale of Equity Instruments		
	Associates		
	M/s. Ramco Industries Limited	2,967.94	NIL
	Interest Paid / (Received)		
	Key Managerial Personnel		
	Smt. Nalina Ramalakshmi	86.90	140.41
	Shri N.R.K. Ramkumar Raja	8.15	15.41
	Associates		
	Sri Harini Textiles Limited	(1.05)	(1.10)
	Director's Sitting Fees		
	Key Managerial Personnel		
	Shri P.R. Venketrama Raja	0.85	0.55
	Smt. Nalina Ramalakshmi	0.80	0.50
	Shri N.R.K. Ramkumar Raja	0.80	0.75
	Shri N.K. Shrikantan Raja	1.20	1.10
	Shri P.J. Alaga Raja	1.15	0.95
	Justice Shri. P.P.S. Janarthana Raja	1.05	0.85
	Shri V. Santhanaraman	0.95	0.65
	Shri P.J. Ramkumar Rajha	1.25	1.10
	Dr. M. Karunakaran	0.60	0.30
	Shri P.A.B. Raju	0.80	0.65
i.	Remuneration to Key Managerial Personnel (Other than Sitting Fe	ees)	
	Key Managerial Personnel		
	Smt. Nalina Ramalakshmi, Managing Director	127.49	135.90
	Shri N.R.K. Ramkumar Raja, Managing Director	125.33	69.82
	Shri P.R. Ramasubramanian, Ex. Chief Financial Officer	NIL	26.18
	Shri N. Vijay Gopal, Chief Financial Officer	52.88	10.47
	Shri A. Emarajan, Ex. Company Secretary	7.29	8.51
	Shri Walter Vasanth P J Company Secretary	2.48	NIL



b.

		(₹ in Lakhs)
	Name of the Related party 2020-21	<b>Value</b> 2019-20
ciii.	Contribution to Superannuation Trust Fund / Gratuity Fund	
	Other entities over which there is a significant influence	
	The Ramaraju Surgical Cotton Mills Limited Officers' Superannuation Trust Fund 20.34	22.13
	The Ramaraju Surgical Cotton Mills Limited Employees Gratuity Fund  100.00	NIL
iv.	Maximum amount of borrowings outstanding during the year	
	Key Managerial Personnel	
	Smt. Nalina Ramalakshmi (1,277.86)	(1,670.83)
	Shri N.R.K. Ramkumar Raja (111.50)	(244.50)
	Associates	
	Sri Harini Textiles Limited (10.00)	(10.00)
٧.	Usage charges paid for Power Consumed by virtue of Joint Ownership of Shares with APGPCL	
	Associates	
	M/s. The Ramco Cements Limited 1.95	2.05
vi.	CSR Donation given	
	Other Entities over which there is a significant influence	
	Smt. Lingammal Ramaraju Sastra Prathista Trust 1.00	1.00
	P.A.C. Ramasamy Raja Education Charity Trust	3.16
ut	standing balance including commitments	
	Loans and advances	
	Companies over which KMP / Relative of KMP exercise significant influence	
	M/s. Sri Harini Textiles Limited  NIL	10.00
	Borrowings:	
	Key Managerial Personnel	
	Smt. Nalina Ramalakshmi (731.86)	(1,277.86)
	Shri N.R.K. Ramkumar Raja (89.50)	(78.50)
i.	Outstanding balance on supply of goods / services	
	Associates	
	M/s. Sri Harini Textiles Limited 2,884.54	2,495.71



		(	(₹ in Lakhs)
	Name of the Deleted nexts	V	alue
	Name of the Related party		2019-20
iv.	Security deposit paid by virtue of Joint Ownership of shares with	APGPCL	
	Associates		
	M/s. The Ramco Cements Limited	11.50	11.50

## c. Disclosure of Key Managerial Personnel compensation in total and for each of the following categories:

Particulars	31-03-2021	31-03-2020
Short - Term Benefits <sup>(1)</sup>	298.99	232.08
Defined Contribution Plan (2)	18.08	20.05
Defined Benefit Plan / Other Long-Term Benefits <sup>(3)</sup>	NIL	NIL
Total	317.07	252.13

- 1. It includes bonus, sitting fees, and value of perquisites.
- 2. It includes contribution to Provident Fund and Superannuation Trust Fund
- As the liability for gratuity and compensated absences are provided on actuarial basis for the Company as a whole, amounts accrued pertaining to key managerial personnel are not included above.

### Note No. 50

Impact of CoVID-19:

In view of resurgence of CoVID-19 across the country, various state governments have imposed lockdown during the month of May-21. The Company's operations are continued in accordance with the guidelines issued by the relevant regulatory authorities with regard to adhering of social distancing, following prescribed hygiene standards. The Company continues to comply with such guidelines from time to time.

The Company has assessed the potential impact of CoVID-19 based on the current circumstances and expects that there will not be any significant impact on the continuity of operations of the business on long-term basis. The Company's ongoing capacity expansion program was delayed because of non-availability of labourers due to CoVID-19. However, the Company does not have any material risk of non-fulfilment of obligations by any party arising out of existing contracts / agreements.

The Company has exercised due care in determining its significant accounting judgements and estimates while preparing its financial statements including internal controls over financial reporting. As per the current assessment of the company, there is no material impact on the carrying values of trade receivables, inventories and other financial / non-financial assets as at the reporting date. The Company continues to closely monitor the developments in economic conditions and assess its impact. However, the final impact may differ from the current estimates made as at the date of approval of the financial statements for the year ended 31-03-2021 considering the prevailing uncertainties.

# DISCLOSURE FORMING PART OF CONSOLIDATED FINANCIAL STATEMENTS

THE RAMARAJU	SURGICAL COTTON	MILLS LIMITED

(₹ in lakhs) 3,401.58 2,774.42 33,601.80 2,991.16 1,657.31 168.84 120.34 (248.34) ,044.34 1.58 936.19 (63.63)40,007.50 29,589.44 1,556.04 31,145.48 1,831.81 32,977.29 3,401.58 (120.34),918.48 17,246.43 57,253.93 33,601.80 31-Mar-2020 Total 3,163.62 2,948.98 607.02 205.81 (607.02) 1,464.46 2,199.86 1,055.63 2,095.64 1,752.86 69.23 632.58 3,166.81 0.79 58,470.99 31,107.05 97.99 153.56 0.50 28,424.01 29,888.47 29,957.69 5,480.02 (26.49)4,196.74 37,913.77 20,557.22 31,205.04 31-Mar-2021 880.73 880.73 880.73 143.90 498.07 1,670.12 1,670.12 31-Mar-2020 Windmill Power 848.35 848.35 848.35 466.70 1,526.23 141.29 1,526.23 31-Mar-2021 460.39 758.16 81.39 3,737.51 3,737.51 0.78 1,964.46 1,964.46 3,560.61 3,738.29 3,560.61 31-Mar-2020 Surgical 1,828.08 3,521.07 3,521.07 1.72 779.58 466.76 466.76 87.42 24.67 3,522.78 1,828.08 31-Mar-2021 2,233.00 25,851.93 675.31 26,527.24 1,831.03 2,443.12 36,372.92 30,041.19 1,432.02 36,372.92 30,041.19 28,358.27 31-Mar-2020 51. Segment Information for the year ended 31st March, 2021 Textiles 1,524.15 31-Mar-2021 128.89 67.51 1,917.34 34,559.46 34,559.46 30,640.29 24,902.94 616.11 25,519.05 25,586.56 30,640.29 Non-Cash expenses other than Depreciation External Sales / Other Operating Income Income Tax related to earlier Years Other Comprehensive Income Fair Value Gain on Equity Instruments Jnallocated Depreciation Expenditure Jnallocated Capital Expenditure Share of TCI from Associates Profit from ordinary activities MAT Credit entitilement **Particulars** OTHER INFORMATION **Juallocated Expenses** Provision for Taxation Jnallocated Liabilities Jnallocated Income nter Segment Sale **Juallocated Assets** Sapital Expenditure Segment Liabilities Interest Expenses Segment Result Deferred Tax Segment Assets Total Liabilities Interest Income Operating Profit Current Tax Total Revenue **Fotal Assets** Other Income Depreciation Total Sales REVENUE Net Profit RESULT



### Note No. 52

Disclosure of Fair Value Measurements

The fair values of financial assets and liabilities are determined at the amount at which the instrument could be exchanged in a current transaction between willing parties, other than in a forced or liquidation sale. Fair value of cash and short-term deposits, trade and other short term receivables, trade payables, other current liabilities, short term loans from banks and other financial instruments approximate their carrying amounts largely due to their short term maturities of these instruments.

Financial Instruments by category

(₹ in Lakhs)

Particulars	Amortised Cost	FVTPL	FVTOCI	Carrying Amount	Fair Value
As at 31-03-2021					
Financial Assets					
Investments In					
Preference Shares	840.00	_	-	840.00	840.00
Other Investments	_	_	13.80	13.80	13.80
Trade Receivables	7,604.88	_	-	7,604.88	7,604.88
Cash and Bank Balances	380.60	_	-	380.60	380.60
Bank Balance other than					
Cash and Cash Equivalents	10.77	_	-	10.77	10.77
Other Financial Assets	1,419.63	_	-	1,419.63	1,419.63
Financial Liabilities					
Borrowings	11,000.26	_	_	11,000.26	11,000.26
Trade Payables	1,437.62	_	-	1,437.62	1,437.62
Other Financial Liabilities	4,838.81	160.81	-	4,999.62	4,999.62
As at 31-03-2020					
Financial Assets					
Investments In					
Preference Shares	840.00	_	_	840.00	840.00
Other Investments	_	_	14.77	14.77	14.77
Trade Receivables	5,577.25	_	-	5,577.25	5,577.25
Cash and Bank Balances	177.50	_	_	177.50	177.50
Bank Balance other than					
Cash and Cash Equivalents	7.70	_	-	7.70	7.70
Other Financial Assets	117.00	_	-	117.00	117.00
Financial Liabilities					
Borrowings	15,914.86	_	_	15,914.86	15,914.86
Trade Payables	1,423.74	_	_	1,423.74	1,423.74
Other Financial Liabilities	3,849.30	_	_	3,849.30	3,849.30

### MILLS LIMITED DISCLOSURE FORMING PART OF CONSOLIDATED FINANCIAL STATEMENTS

### Fair value hierarchy

The Company uses the following hierarchy for determining and disclosing the fair value of financial instruments by valuation technique:

Level 1: Quoted (Unadjusted) prices in active markets for identical assets or liabilities.

Level 2 : Other techniques for which all inputs which have a significant effect on the recorded fair value are observable, either directly or indirectly.

Level 3: Techniques which use inputs that have a significant effect on the recorded fair value that are not based on observable market data.

The details of financial instruments that are measured at fair value on recurring basis are given below:

(₹ in Lakhs)

Particulars	Level 1	Level 2	Level 3	Total
Financial Instruments at FVTOCI				
Investment in unlisted securities				
As at 31-03-2021	_	_	13.80	13.80
As at 31-03-2020	_	_	14.77	14.77
Financial Instruments at FVTPL				
Foreign Exchange forward contracts				
As at 31-03-2021	_	160.81	_	160.81
As at 31-03-2020	_	_	_	-

### Valuation techniques used to determine the fair value

The significant inputs used in the fair value measurement categorized within the fair value hierarchy are given below:

Nature of Financial Instrument	Valuation Technique	Remarks	
Investment in Listed securities /	Market Value	Closing Price as at reporting date in Stock	
Mutual Funds	Wartet Value	Exchange.	
Investment in Unlisted securities	At Book Value	Net Assets value as per Balance Sheet of	
		respective Companies as at reporting date.	
Foreign exchange forward contracts	Mark to Market	Based on MTM valuation provided by the Banker	

### Note No. 53

### Financial Risk Management

The Board of Directors (BOD) has overall responsibility for the establishment and oversight of the Company's risk management framework and thus established a risk management policy to identify and analyse the risk faced by the Company. Risk Management systems are reviewed by the BOD periodically to reflect changes in market conditions and the Company's activities. The Company through its training and management standards and procedures develop a disciplined and constructive control environment in which all employees understand their roles and obligations. The Audit Committee oversees how management monitors compliance with the Company's risk management policies and procedures, and reviews the risk management framework. The Audit committee is assisted in the oversight role by Internal Audit. Internal Audit undertakes reviews of the risk management controls and procedures, the results of which are reported to the Audit Committee.

### DISCLOSURE FORMING PART OF CONSOLIDATED FINANCIAL STATEMENTS

### The Company has the following financial risks:

Categories of Risk	Nature of Risk
Credit Risk	Receivables
	Financial Instruments and Cash deposits
Liquidity Risk	Fund Management
Market Risk	Foreign Currency Risk
	Cash flow and fair value interest rate risk

The Board of Directors regularly reviews these risks and approves the risk management policies, which covers the management of these risks:

### Credit Risk

Credit Risk is the risk of financial loss to the Company if the customer or counterparty to the financial instruments fails to meet its contractual obligations and arises principally from the Company's receivables, treasury operations and other operations that are in the nature of lease.

### Receivables

The Company's exposure to credit risk is influenced mainly by the individual characteristic of each customer. The Company extends credit to its customers in the normal course of business by considering the factors such as financial reliability of customers. The Company evaluates the concentration of the risk with respect to trade receivables as low, as its customers are located in several jurisdictions and operate in largely independent markets. In case of Corporate / Export Customer, credit risks are mitigated by way of enforceable securities. However, unsecured credits are extended based on creditworthiness of the customers on case to case basis.

Trade receivables are written off when there is no reasonable expectation of recovery, such as a debtor declaring bankruptcy or failing to engage in a repayment plan with the Company and where there is a probability of default, the company creates a provision based on Expected Credit Loss for trade receivables under simplified approach as below:

(₹ in Lakhs)

As at 31-03-2021	Due less than 45 days	46 to 90 days	More than 90 days	Total
Gross carrying amount	3,624.21	1,162.06	2,818.61	7,604.88
Expected Loss Rate	0%	0%	0%	0%
Expected Credit Losses	0%	0%	0%	0%
Carrying amount of trade receivables net of impairment	3,624.21	1,162.06	2,818.61	7,604.88

(₹ in Lakhs)

As at 31-03-2020	Due less than 45 days	46 to 90 days	More than 90 days	Total
Gross carrying amount	2,435.51	963.71	2,178.03	5,577.25
Expected Loss Rate	0%	0%	0%	0%
Expected Credit Losses	0%	0%	0%	0%
Carrying amount of trade receivables net of impairment	2,435.51	963.71	2,178.03	5,577.25

### Financial Instruments and Cash Deposits

Investments of surplus funds are made only with the approved counterparties. The Company is presently exposed to counter party risk relating to short term and medium term deposits placed with Banks. The Company places its cash equivalents based on the creditworthiness of the financial institutions.

### MILLS LIMITED DISCLOSURE FORMING PART OF CONSOLIDATED FINANCIAL STATEMENTS

### Liquidity Risk

Liquidity Risks are those risk that the Company will not be able to settle or meet its obligations on time or at reasonable price. In the management of liquidity risk, the Company monitors and maintains a level of cash and cash equivalents deemed adequate by the management to finance the company's operations and to mitigate the effects of fluctuations in cash flows. Due to the dynamic nature of the underlying business, the Company aims at maintaining flexibility in funding by keeping both committed and uncommitted credit lines available. The Company has laid well defined policies and procedures facilitated by robust information system for timely and qualitative decision making by the management including its day to day operations.

### Financial Arrangements (₹ in Lakhs)

The Company has access to the following undrawn borrowing facilities:

Particulars	31-03-2021	31-03-2020
Expiring within one year		
Bank Overdraft and other facilities	5,229	3,676
Term Loans	NIL	NIL

### Maturities of Financial Liabilities

(₹ in Lakhs)

Nature of Financial Liability	< 1 Year	1 - 5 Years	> 5 years	Total
As at 31-3-2021				
Borrowings from Banks	3,891.23	12,451.91	_	16,343.14
Trade payables	1,437.61	_	_	1,437.61
Other Financial Liabilities (Incl. Interest)	1,108.39	_	_	1,108.39
As at 31-3-2020				
Borrowings from Banks	3,032.96	10,897.48	_	13,930.44
Trade payables	1,423.73	_	_	1,423.73
Other Financial Liabilities (Incl. Interest)	816.34	_	_	816.34

### Foreign Currency Risk

The Company's exposure in USD and other foreign currency denominated transactions in connection with import of cotton, capital goods & spares, besides exports of finished goods and borrowings in foreign currency, gives rise to exchange rate fluctuation risk. The Company has following policies to mitigate this risk:

Decisions regarding borrowing in Foreign Currency and hedging thereof, (both interest and exchange rate risk) and the quantum of coverage is driven by the necessity to keep the cost comparable. Foreign Currency loans, imports and exports transactions are hedged by way of forward contract after taking into consideration the anticipated Foreign exchange inflows / outflows, timing of cash flows, tenure of the forward contract and prevailing Foreign exchange market conditions.

The Company uses derivative financial instruments viz. Foreign Exchange Forward Contracts exclusively for hedging currency risks that arise from imports / exports transactions. The Company measures the risk by forecasting foreign

### DISCLOSURE FORMING PART OF CONSOLIDATED FINANCIAL STATEMENTS

currency cash flows and manages its currency risks by appropriately hedging the transactions. When a forward contract is entered into for the purpose of being a hedge, the Company finalizes the terms of those forward contracts to match the terms of the hedged exposure i.e. receivables / payables / Firm Commitments. All identified exposures are managed as per the policy duly approved by the Board of Directors.

The carrying amounts of the Company's foreign currency denominated monetary assets and monetary liabilities / Firm Commitments as at the end of reporting periods are given below:

As at 31-03-2021 (In Million)

Туре	Particulars	USD	EURO
Hedged Items	Financial Assets / Firm Commitments related to Financial Assets		
	a) Trade Receivables	0.68	_
	b) Export sale Contracts	2.57	0.24
	Financial liabilities / Firm Commitments related to Financial Liabilities		
	a) Buyers Credit Loan	1.96	_
	b) Foreign Currency Loan	-	_
Hedging	Instruments for hedging the currency risk on Financial Assets		
Instruments	a) PCFC Loan	_	1.15
(forward	b) Bill Discount - Export	0.22	_
Contracts)	Instruments for hedging the currency risk on Financial Liabilities		
	a) Forward Contract for Buyers Credit Loan	1.73	_
	b) Forward contract for Foreign Currency Loan	_	_

### As at 31-03-2020

Туре	Particulars	USD	EURO
Hedged Items	Financial Assets / Firm Commitments related to Financial Assets  a) Trade Receivables  b) Export sale Contracts	- 0.72	- 0.66
	Financial liabilities / Firm Commitments related to Financial Liabilities  a) Buyers Credit Loan  b) Foreign Currency Loan	_ 	_
Hedging	Instruments for hedging the currency risk on Financial Assets		
Instruments	a) PCFC Loan	1.15	_
(forward	b) Bill Discount - Export	_	_
Contracts)	Instruments for hedging the currency risk on Financial Liabilities		
	a) Forward Contract for Buyers Credit Loan	_	_
	b) Forward contract for Foreign Currency Loan	_	_

### MILLS LIMITED DISCLOSURE FORMING PART OF CONSOLIDATED FINANCIAL STATEMENTS

### Cash Flow and Fair Value Interest Rate Risk

Interest rate risk arises from long term borrowings with variable rates which exposed the company to cash flow interest rate risk. The Company's fixed rate borrowing are carried at amortized cost and therefore are not subject to interest rate risk as defined in Ind AS 107 since neither the carrying amount nor the future cash flows will fluctuate because of the change in market interest rates. The Company is exposed to the evolution of interest rates and credit markets for its future refinancing, which may result in a lower or higher cost of financing, which is mainly addressed through the management of the fixed/floating ratio of financial liabilities. The Company constantly monitors credit markets to strategize a well-balanced maturity profile in order to reduce both the risk of refinancing and large fluctuations of its financing cost. The Company believes that it can source funds for both short term and long term at a competitive rate considering its strong fundamentals on its financial position.

### Interest Rate Risk Exposure

(₹ in Lakhs)

Particulars	31-03-2021	31-03-2020
Variable rate borrowings	16,343.13	13,930.44

The Company does not have any interest rate swap contracts.

### Sensitivity on Interest Rate Fluctuation

Incremental Interest Cost works out to	31-03-2021	31-03-2020
1% Increase / (Decrease) in Interest Rate	163.43	139.30

In order to achieve the overall objective, the Company's capital management, amongst other things, aims to ensure that it meets financial covenants attached to the interest-bearing loans and borrowings that define capital structure requirements. There have been no breaches in the financial covenants of any interest-bearing loans / borrowing.

As per our report annexed

On behalf of the Board of Directors
For **The Ramaraju Surgical Cotton Mills Limited** 

For **N.A. Jayaraman & Co** Chartered Accountants Firm Registration No. 001310S

**R. Palaniappan**Partner
Membership No. 205112

Rajapalayam 04<sup>th</sup> June, 2021 Shri P.R. Venketrama Raja

Chairman

N. Vijay Gopal Chief Financial Officer Smt. Nalina Ramalakshmi Managing Director

Walter Vasanth P J
Company Secretary





## Additional Information, as required under Schedule III to the Companies Act, 2013 of Enterprises Consolidated as Subsidiary / Associates for the year 2020-21

	Net Assets i.e. minus total	. total assets I liabilities	Share in Profit / (Loss)	ofit / (Loss)	Share in Other Compi Income (OCI)	Share in Other Comprehensive Income (OCI)	Share in Total Incom	Share in Total Comprehensive Income (TCI)
Name of the Entity	As % of Consolidated net assets	₹ in Lakhs	As % of Consolidated profit / (loss)	₹ in Lakhs	As % of Consolidated OCI	₹ in Lakhs	As % of Consolidated TCI	₹ in Lakhs
Parent								
The Ramaraju Surgical Cotton Mills Limited	32.96%	8,986.20	75.10%	3,174.36	84.62%	(25.70)	75.03%	3,148.66
Subsidiary Indian								
Madras Chipboard Limited	5.48%	1,493.28	-0.11%	(4.88)	I	ı	-0.12%	(4.88)
Minority Interest in Subsidiary	2.85%	777.62	%90:0-	(2.67)	ı	I	%90:0-	(2.67)
Associates (Investments as per the Equity Method) Indian	e Equity Method)							
M/s. The Ramco Cements Limited	52.99%	14,447.32	25.33%	1,070.87	24.99%	(7.59)	25.34%	1,063.29
M/s. Ramco Industries Limited	0.75%	204.78	0.43%	18.18	-7.38%	2.24	0.49%	20.42
M/s. Ramco Systems Limited	0.32%	88.37	0.06%	2.41	0.16%	(0.05)	%90:0	2.36
M/s. Rajapalayam Mills Limited	4.42%	1,204.60	-1.10%	(46.41)	-2.59%	0.79	-1.09%	(45.62)
M/s. Sri Vishnu Shankar Mill Limited	0.23%	63.78	0.36%	15.25	0.20%	(0.06)	0.36%	15.19
M/s. Sri Harini Textiles Limited	ı	1	I	ı	I	ı	ı	1
M/s. Shri Harini Media Limited	1	1	1	I	I	I	1	I

As per our report annexed

For **N.A. Jayaraman & Co** Chartered Accountants Firm Registration No. 001310S

**R. Palaniappan** Partner Membership No. 205112

Rajapalayam 04<sup>th</sup> June, 2021

On behalf of the Board of Directors

For The Ramaraju Surgical Cotton Mills Limited

Shri P.R. Venketrama Raja Chairman

Chief Financial Officer N. Vijay Gopal

Company Secretary

Walter Vasanth P J

Smt. Nalina Ramalakshmi

Managing Director

